	OFFICE OF TH		GENERAL
		Accountabil	
		OF	
P. DATE: TABLED BY:	THE AUD FIONAL ASSEMBLY 08 FED 2022 Juesday LOM	ON	PARLIAMENT OF KENYA LIBRARY
C LERK-AT THE-TABLE:	Benson NATIONAL O NSTITUENCIES D KWANZA CO	EVELOI	PMENT FUND –
	FOR THE Y 30 JUN	'EAR EN NE, 2019	IDED



# NATIONAL GOVERNMENT CONSTITUENCIES DEVELOPMENT FUND –KWANZA CONSTITUENCY

# **REPORTS AND FINANCIAL STATEMENTS**

FOR THE FINANCIAL YEAR ENDED JUNE 30, 2019

3

Prepared in accordance with the Cash Basis of Accounting Method under the International Public Sector Accounting Standards (IPSAS)

}

Page

2

Ę.

: -

I.KEY CONSTITUENCY INFORMATION AND MANAGEMENT
II.FORWAD BY THETHE NG CDF COMMITTEE MEMBERv
III. STATEMENT OF NG CDF COMMITTEE MANAGEMENT RESPONSIBILITIESxx
IV. REPORT OF THE AUDITOR GENERAL ON NATIONAL GOVERNMENT CONSTITUENCIES DEVELOPMENT FUNDxxi
V. STATEMENT OF RECEIPTS AND PAYMENTS1
VI. STATEMENT OF ASSETS AND LIABILITIES2
VII. STATEMENT OF CASHFLOW
VIII. SUMMARY STATEMENT OF APPROPRIATION; RECURRENTAND DEVELOPMENT COMBINED4
IX. BUDGET EXECUTION BY PROGRAMMES AND SUB-PROGRAMMES
X. SIGNIFICANT ACCOUNTING POLICIES14
XI. NOTES TO THE FINANCIAL STATEMENTS

i

# I. KEY CONSTITUENCY INFORMATION AND MANAGEMENT

### (a) Background information

The National Government Constituencies Development Fund (NG-CDF) (hereafter referred to as the Fund) formerly Constituencies Development Fund (CDF), is a fund established in 2003 through an Act of Parliament, the Constituencies Development Fund Act, 2003. The Act was later reviewed through the enactment of the CDF (Amendment) Act 2007, and repealed through CDF Act, 2013. The latter was subsequently succeeded by the currentNG-CDF Act, 2015.At cabinet level, NG-CDF is represented by the Cabinet Secretary for Devolution, who is responsible for the general policy and strategic direction of the Fund.

### Mandate

The mandate of the Fund as derived from sec (3) of NG-CDF Act, 2015 is to:

- a) Recognize the constituency as a platform for identification, performance and implementation of national government functions;
- b) Facilitate the performance and implementation of national government functions in all parts of theRepublic pursuant to Article 6(3) of the Constitution;
- c) Provide for the participation of the people in the determination and implementation of identified national government development projects at the constituency level pursuant to Article 10(2)(a) of the Constitution;
- d) Promote the national values of human dignity, equity, social justice, inclusiveness, equality, human rights, non-discrimination and protection of the marginalized pursuant to Article 10 (2) (b) of the Constitution;
- e) Provide for the sustainable development of all parts of the Republic pursuant to Article 10 (2) (d) of the Constitution;
- f) Provide a legislative and policy framework pursuant to Article 21 (2) of the Constitution for the progressive realization of the economic and social rights guaranteed under Article 43 of the Constitution;
- g) Provide mechanisms for the National Assembly to deliberate on and resolve issues of concern to the people as provided for under Article 95 (2) of the Constitution;
- h) provide for a public finance system that promotes an equitable society and in particular expenditure that promotes equitable development of the country by making special provisions for marginalized groups and areas pursuant to Article 201 (b) (iii) of the Constitution;
- i) Authorize withdrawal of money from the Consolidated Fund as provided ' under Article 206 (2) (c) of the Constitution;
- j) Provide mechanisms for the National Assembly to facilitate the involvement of the people in the identification and implementation of projects for funding by the national government at the constituency level; and
- k) Provide for mechanisms for supplementing infrastructure development at the constituency level in matters falling within the functions of the national government at that level in accordance with the Constitution

### Vision

Equitable Socio-economic development countrywide

### Mission

To provide leadership and policy direction for effective and efficient management of the Fund

# Core Values

- 1. **Patriotism** we uphold the national pride of all Kenyans through our work
- 2. Participation of the people- We involve citizens in making decisions about programmes we fund
- 3. Timeliness we adhere to prompt delivery of service
- 4. Good governance we uphold high standards of transparency, accountability, equity, inclusiveness and integrity in the service of the people
- 5. Sustainable development we promote development activities that meet the needs of the present without compromising the ability of future generations to meet their own needs.

# (b) Key Management

The NGCDF KWANZA Constituency day-to-day management is under the following key organs:

- i. National Government Constituencies Development Fund Board (NGCDFB)
- ii. National Government Constituency Development Fund Committee (NGCDFC)

# (c) Fiduciary Management

The key management personnel who held office during the financial year ended 30<sup>th</sup> June 2019 and who had direct fiduciary responsibility were:

÷

No.	Designation	Name
1.	A.I.E holder	MATHEW K. TANUI
2.	Sub-County Accountant	PHILEMON KITUM
3.	Chairman NGCDFC	NANCY K. IMALI
4.	Member NGCDFC	JOSEPHAT MASABA

# (d) Fiduciary Oversight Arrangements

The Audit and Risk Management Committee (ARMC) of NGCDF Board provide overall fiduciary oversight on the activities of NGCDF -KWANZA Constituency. The reports and recommendation of ARMC when adopted by the NGCDF Board are forwarded to the Constituency Committee for action. Any matters that require policy guidance are forwarded by the Board to the Cabinet Secretary and National Assembly Select Committee.

# (e) NGCDFKWANZAConstituency Headquarters

P.O. Box 2015-30200 KWANZA NG CDF BUILDING KWANZA CENTRE KITALE, KENYA

# (f) NGCDF KWANZAConstituency Contacts

Telephone: (254) 0725732332 E-mail: kwanza@cdf.go.ke Website: www.kwanza.cdf.go.ke

# (g) NGCDF KWANZA Constituency Bankers

1. Co-operative Bank of Kenya P.O. Box 1050-30200 KITALE, KENYA

# (h) Independent Auditors

Auditor General Office of the Auditor General Anniversary Towers, University Way P.O. Box 30084 GOP 00100 Nairobi, Kenya

# (i) Principal Legal Adviser

The Attorney General State Law Office Harambee Avenue P.O. Box 40112 City Square 00200 Nairobi, Kenya

# II. FORWARD BY THE CHAIRPERSON NGCDF COMMITTEE

The Kwanza NG-CDF in the financial year 2018/2019 was allocated Kshs.109, 040,875.52. During the financial year 49.5% of the allocation was disbursed to the constituency. Therefore the constituency received a total amount of Kshs 54,000,000.

The constituency receipt a total of Kshs 108,793,028 representing 66.4% of the final budget. This is inclusive of Kshs 54,000,000 which was disbursed in the financial year 2018/2019 and Kshs 54,784,482 relating to financial year 2017/2018 but disbursed in financial year 2018/2019.

The constituency opening balance at the beginning of the year was Kshs 8,545 and it further receipt a total of Kshs 54,784,482 owed to the constituency from the board at the close of the financial year 2017/2018.

The constituency percentage of utilization in the financial year is as follows:

i) Compensation of employees 78.1%

ii) Use of goods and services 94.8%

iii) Transfer to other government units 50%

iv) Other grants and transfers 90.7%

v) Other payments 67.4%

The constituency utilized 64.9% of its final budget in the financial year. The underutilization was as a result of non-disbursement of all the funds to the constituency by NG-CDF Board at the close of financial year.

The NG-CDFC was able to timely transfer the disbursed funds to project management committees. The NG-CDFC has also been able to carry out monitoring and evaluation to over 80% of the funded projects.

# Kwanza NG-CDF key Achievements

1. Access of education by poor and needy students through bursary

2. Improvement of learning facilities

3. Increased enrolment in schools and improved performance through creation of conducive learning environment

4. Community empowerment through community employment in full And labour-based contracts

# Implementation challenges and way forward

1. Insufficient funds to cater for the community demands. NG-CDF funds should be increased.

2. Inadequacy of qualified NG-CDF staff. The NG-CDFC Board should employ and deploy more staff to constituencies to assist the fund account manager in project implementation and reports preparation.

3. Inadequate NG-CDF facilitation. Sitting allowances for committees to be revised to improve motivation.

# SIGN Manual CHAIRPERSON NG CDF COMMITTEE

# KWANZA NG CDF PROJECTS NAMANJALALA SECONDARY SCHOOL (SCHOOL BUS)



# GIDEA GIRLS SECONDARY SCHOOL (SCHOOL BUS)




# BIKETI SECONDARY SCHOOL TWIN LAB



# ST. MONICAS GIRLS SECONDARY SCHOOL TWIN LAB (ON GOING)




# KAMBI NDEGE PRIMARY SCHOOL TWO CLASSROOMS



# KWANZA OCPD'S OFFICE



# LESSOS CHIEF'S OFFICE




# MARIDADI SECONDARY SCHOOL DOMITORY



xiii

# KAPKOI CENTRAL GIRLS DOMITORY


1






xiv

# KWANZA ADMINISTRATION POLICE RESIDENTIAL UNITS



# AMUKA PRIMARY SCHOOL ONE CLASS ROOM



# ST. MARTINS MAKHONGE SECONDARY SCHOOL TWIN LAB (ON GOING)



# ST. LWANGA CYPRUS PRIMARY SCHOOL TWO CLASSROOMS



xviii

# BIDII FOOTBALL CLUB PURCHASE OF SPORT UNIFORM, FOOT BALLS AND FIRST AID KITS





# III. STATEMENT OF ENTITY MANAGEMENT RESPONSIBILITIES

Section 81 (1) of the Public Finance Management Act, 2012 requires that, at the end of each financial year, the accounting officer for a National Government Entity shall prepare financial statements in respect of that entity. Section 81 (3) requires the financial statements so prepared to be in a form that complies with relevant accounting standards as prescribed the Public Sector Accounting Standards Board of Kenya from time to time.

The Accounting Officer in charge of the NGCDF-KWANZA Constituency is responsible for the preparation and presentation of the entity's financial statements, which give a true and fair view of the state of affairs of the entity for and as at the end of the financial year (period) ended on June 30, 2019. This responsibility includes: (i) maintaining adequate financial management arrangements and ensuring that these continue to be effective throughout the reporting period; (ii) maintaining proper accounting records, which disclose with reasonable accuracy at any time the financial position of the entity; (iii) designing, implementing and maintaining internal controls relevant to the preparation and fair presentation of the financial statements, and ensuring that they are free from material misstatements, whether due to error or fraud; (iv) safeguarding the assets of the entity; (v) selecting and applying appropriate accounting policies; and (vi) making accounting estimates that are reasonable in the circumstances.

The Accounting Officer in charge of the NGCDF-KWANZA Constituency accepts responsibility for the entity's financial statements, which have been prepared on the Cash Basis Method of Financial Reporting, using appropriate accounting policies in accordance with International Public Sector Accounting Standards (IPSAS). The Accounting Officer is of the opinion that the *entity's* financial statements give a true and fair view of the state of entity's transactions during the financial year ended June 30, 2019, and of the entity's financial position as at that date. The Accounting Officer charge of the NGCDF-KWANZA Constituencyfurther confirms the completeness of the accounting records maintained for the *entity*, which have been relied upon in the preparation of the entity's financial statements as well as the adequacy of the systems of internal financial control.

The Accounting Officer in charge of the NGCDF-KWANZA Constituencyconfirms that the entity has complied fully with applicable Government Regulations and the terms of external financing covenants (where applicable), and that the entity's funds received during the year under audit were used for the eligible purposes for which they were intended and were properly accounted for. Further the Accounting Officer confirms that the entity's financial statements have been prepared in a form that complies with relevant accounting standards prescribed by the Public Sector Accounting Standards Board of Kenya.

### Approval of the financial statements

The NGCDF-KWANZA Constituency financial statements were approved and signed by the Accounting Officer on 28/8/2019.

Fund Account Manager

MATHEW K. TANUI

Sub-County Accountant

PHILEMON KITUM

ICPAK Member Number; 17617

# **REPUBLIC OF KENYA**

Lephone: +254-(20) 3214000 L-mail: info@oagkenya.go.ke Website: www.oagkenya.go.ke



HEADQUARTERS Anniversary Towers Monrovia Street P.O. Box 30084-00100 NAIROBI

REPORT OF THE AUDITOR-GENERAL ON NATIONAL GOVERNMENT CONSTITUENCIES DEVELOPMENT FUND – KWANZA CONSTITUENCY FOR THE YEAR ENDED 30 JUNE, 2019

# REPORT ON THE FINANCIAL STATEMENTS

# Opinion

I have audited the accompanying financial statements of National Government Constituencies Development Fund – Kwanza Constituency set out on pages 1 to 39, which comprise the statement of financial assets as at 30 June, 2019, and the statement of receipts and payments, statement of cash flows and the summary statement of appropriation: recurrent and development combined for the year then ended, and a summary of significant accounting policies and other explanatory information in accordance with the provisions of Article 229 of the Constitution of Kenya and Section 35 of the Public Audit Act, 2015. I have obtained all the information and explanations which, to the best of my knowledge and belief, were necessary for the purpose of the audit.

In my opinion, the financial statements present fairly, in all material respects, the financial position of National Government Constituencies Development Fund – Kwanza Constituency as at 30 June, 2019, and of its financial performance and its cash flows for the year then ended, in accordance with International Public Sector Accounting Standards (Cash Basis) and comply with the Public Finance Management Act, 2012 and the National Government Constituencies Development Fund Act, 2015.

# **Basis for Opinion**

The audit was conducted in accordance with International Standards of Supreme Audit Institutions (ISSAIs). I am independent of National Government Constituencies Development Fund – Kwanza Constituency Management in accordance with ISSAI 130 on Code of Ethics. I have fulfilled other ethical responsibilities in accordance with the ISSAI and in accordance with other ethical requirements applicable to performing audits of financial statements in Kenya. I believe that the audit evidence I have obtained is sufficient and appropriate to provide a basis for my opinion.

# **Key Audit Matters**

Key audit matters are those matters that, in my professional judgment, are of most significance in the audit of the financial statements. There were no key audit matters to report in the year under review.

# **Other Matter**

# **Budgetary Control and Performance**

During the year under review, the Fund had an approved budget of Kshs.163,833,903 for both development and recurrent expenditure. In the year the Fund recorded a total expenditure of Kshs.106,430,520 representing 65% of the budgeted amount resulting to an under expenditure of Kshs.57,403,393 or 35% of the budgeted amount.

The under expenditure was mainly on transfers to other government units where the Fund recorded under expenditure of Kshs.49,720,000 representing 50% of the budgeted amount of Kshs.99,360,000.

Non-utilization of all the funds budgeted for is an indication that services and approved projects/programmes were not delivered to the residents of Kwanza Constituency and therefore the budget did not meet the intended objectives of improving the service delivery to the residents.

# REPORT ON LAWFULNESS AND EFFECTIVENESS IN USE OF PUBLIC RESOURCES

# Conclusion

As required by Article 229(6) of the Constitution, based on the procedures performed, except for the matters described in the Basis for Conclusion on Lawfulness and Effectiveness in Use of Public Resources section of my report, I confirm that, nothing else has come to my attention to cause me to believe that public resources have not been applied lawfully and in an effective way.

### **Basis for Conclusion**

### 1. Project Implementation

According to the project implementation status reportprovided for audit review, the Fund planned to implement one hundred and thirty-four (134) projects during the year under review at a total cost of Kshs.68,050,000 under various sectors. As at 30 June, 2019, only sixteen (16) projects costing Kshs.4,990,000 had been completed, twenty one (21) projects costing Kshs.28,450,000 were on-going at various levels of completion while ninety-seven (97) projects costing Kshs.34,620,000 had not started as shown below:

Sector	Complete			On-go	going I			Not started		
	No	Amount (Kshs)	%	No	Amount (Kshs)	%	No	Amount (Kshs)	%	
Primary	3	800,000	8.3	1	1,200,000	2.8	32	23,450,000	88.9	
Secondary	2	430,000	5.7	20	27,250,000	57.1	13	8,770,000	37.1	
Security	2	1,100,000	50	0	-	0.00	2	1,400,000	50	
Environment	0	-	0	0	-	0.00	50	1,000,000	100	
Emergency	9	2,650,000	100	0	-	0.0	0	-	0	
Total	16	4,990,000	11.9	21	28,450,000	15.7	97	34,620,000	72.4	

Non-implementation or delay in implementation of projects as planned may result to loss of public funds through price variations and poor workmanship thus denying the residents of Kwanza constituency the benefits accruing from such incomplete projects.

# 2. Project Verification

During the audit in July, 2020, fourteen (14) projects costing Kshs.18,250,000 were verified and found to be at various levels of completion as detailed in Appendix 1.

Delay in completion of the projects denied the residents of Kwanza Constituency the benefits that would have been accrued from projects.

# 3. Unsatisfactory Work at Pombo Primary School

The transfers to primary schools figure of Kshs.16,410,000 as disclosed in Note 4 to the financial statements include an amount of Kshs.700,000 disbursed to Pombo Primary School for construction of one classroom. Although the classroom was constructed and put to use, it was noted that water was oozing from the painted walls, a clear indication of substandard work done. Information available indicated that a report was done by the head teacher informing the Public Works Officer of his dissatisfaction with the work that was being done then. However, no action appeared to have been taken to have the contractor rectify the poor work done. In addition, there was no evidence that the school recovered and retained retention money of 10% as required, which would have otherwise used to repair the classroom.

Consequently, the constituents may not have obtained value for money on Kshs.700,000 spent on the classroom.

# 4. Variation of Contract Amount at Kambi Ndege Primary School

The transfers to primary schools figure of Kshs.16,410,000 included a transfer of Kshs.1,200,000 to Kambi Ndege Primary School for construction of two classrooms to completion. Information available indicates that a local construction company was engaged to construct the classrooms for a contract sum of Kshs.1,131,011. However, tender opening minutes, tender evaluation minutes, notification of award and form of

Report of the Auditor-General on National Government Constituencies Development Fund- Kwanza Constituency for the year ended 30 June, 2019

agreement availed indicated that the contract amount had been altered from Kshs.1,200,000 to Kshs.1,131,011 and there was no documentation indicating that the contract sum had been negotiated downwards.

Consequently, the validity and lawfulness on the contact sum of Kshs.1,131,011 could not be confirmed.

# 5. Unauthorized Reallocation of Funds - Maili Saba Assistant County Commissioner's Office

The security projects figure of Kshs.4,550,000 as disclosed in Note 5 to the financial statements include an amount of Kshs.600,000 disbursed towards the construction of Maili Saba Assistant County Commissioner's office. However, the funds were reallocated and applied towards the construction of a 5 roomed residential house with 3 toilets and a kitchen. Although the works were ongoing as at the time of audit in July, 2020, no documentary evidence was availed for audit in support of the approval by the National Government Constituencies Development Fund Board to re-allocate the funds. In addition, there was no information to confirm that the funds shall be sufficient to complete the house or when the same shall be completed.

Consequently, the Management breached the National Government Constituencies Development Fund Act and the residents of Kwanza may not get value for the money spent on the project.

The audit was conducted in accordance with ISSAI 4000. The standard requires that I comply with ethical requirements and plan and perform the audit to obtain assurance about whether the activities, financial transactions and information reflected in the financial statements are in compliance, in all material respects, with the authorities that govern them. I believe that the audit evidence I have obtained is sufficient and appropriate to provide a basis for my conclusion.

REPORT ON EFFECTIVENESS OF INTERNAL CONTROLS, RISK MANAGEMENT AND GOVERNANCE

# Conclusion

As required by Section 7(1)(a) of the Public Audit Act, 2015, based on the audit procedures performed, I confirm that, nothing has come to my attention to cause me to believe that internal controls, risk management and overall governance were not effective.

# Basis for Conclusion

The audit was conducted in accordance with ISSAI 2315 and ISSAI 2330. The standards require that I plan and perform the audit to obtain assurance about whether effective processes and systems of internal control, risk management and governance were operating effectively, in all material respects. I believe that the audit evidence I have obtained is sufficient and appropriate to provide a basis for my conclusion.

Report of the Auditor-General on National Government Constituencies Development Fund- Kwanza Constituency for the year ended 30 June, 2019

# **Responsibilities of Management and those Charged with Governance**

i.

Management is responsible for the preparation and fair presentation of these financial statements in accordance with International Public Sector Accounting Standards (Cash Basis) and for such internal control as Management determines is necessary to enable the preparation of financial statements that are free from material misstatement, whether due to fraud or error.

In preparing the financial statements, Management is responsible for assessing the Fund's ability to sustain its services and disclosing as applicable matters related to sustainability of services and using the applicable basis of accounting unless Management is aware of the intention to liquidate the Fund or to cease operations.

Management is also responsible for the submission of the financial statements to the Auditor-General in accordance with the provisions of Section 47 of the Public Audit Act, 2015.

In addition to the responsibility for the preparation and presentation of the financial statements described above, Management is also responsible for ensuring that the activities, financial transactions and information reflected in the financial statements are in compliance with the authorities which govern them, and that public resources are applied in an effective way.

Those charged with governance are responsible for overseeing the Fund's financial reporting process, reviewing the effectiveness of how the entity monitors compliance with relevant legislative and regulatory requirements, ensuring that effective processes and systems are in place to address key roles and responsibilities in relation to governance and risk management, and ensuring the adequacy and effectiveness of the control environment.

# Auditor-General's Responsibilities for the Audit

The audit objectives are to obtain reasonable assurance about whether the financial statements as a whole are free from material misstatement, whether due to fraud or error, and to issue an auditor's report that includes my opinion in accordance with the provisions of Section 48 of the Public Audit Act, 2015 and submit the audit report in compliance with Article 229(7) of the Constitution. Reasonable assurance is a high level of assurance, but is not a guarantee that an audit conducted in accordance with ISSAIs will always detect a material misstatement and weakness when it exists. Misstatements can arise from fraud or error and are considered material if, individually or in the aggregate, they could reasonably be expected to influence the economic decisions of users taken on the basis of these financial statements.

In addition to the audit of the financial statements, a compliance review is planned and performed to express a conclusion with limited assurance as to whether, in all material respects, the activities, financial transactions and information reflected in the financial statements are in compliance with the authorities that govern them in accordance with the provisions of Article 229(6) of the Constitution and submit the audit report in compliance with Article 229(7) of the Constitution. The nature, timing and extent of the

Report of the Auditor-General on National Government Constituencies Development Fund- Kwanza Constituency for the year ended 30 June, 2019

compliance work is limited compared to that designed to express an opinion with reasonable assurance on the financial statements.

Further, in planning and performing the audit of the financial statements and review of compliance, I consider internal control in order to give an assurance on the effectiveness of internal controls, risk management and governance processes and systems in accordance with the provisions of Section 7(1)(a) of the Public Audit Act, 2015 and submit the audit report in compliance with Article 229(7) of the Constitution. My consideration of the internal control would not necessarily disclose all matters in the internal control that might be material weaknesses under the ISSAIs. A material weakness is a condition in which the design or operation of one or more of the internal control components does not reduce to a relatively low level the risk that misstatements caused by error or fraud in amounts that would be material in relation to the financial statements being audited may occur and not be detected within a timely period by employees in the normal course of performing their assigned functions.

Because of its inherent limitations, internal control may not prevent or detect misstatements and instances of non-compliance. Also, projections of any evaluation of effectiveness to future periods are subject to the risk that controls may become inadequate because of changes in conditions, or that the degree of compliance with the policies and procedures may deteriorate.

As part of an audit conducted in accordance with ISSAIs, I exercise professional judgement and maintain professional scepticism throughout the audit. I also:

- Identify and assess the risks of material misstatement of the financial statements, whether due to fraud or error, design and perform audit procedures responsive to those risks, and obtain audit evidence that is sufficient and appropriate to provide a basis for my opinion. The risk of not detecting a material misstatement resulting from fraud is higher than for one resulting from error, as fraud may involve collusion, forgery, intentional omissions, misrepresentations, or the override of internal control.
- Obtain an understanding of internal control relevant to the audit in order to design audit procedures that are appropriate in the circumstances and for the purpose of giving an assurance on the effectiveness of the Fund's internal control.
- Evaluate the appropriateness of accounting policies used and the reasonableness of accounting estimates and related disclosures made by the Management.
- Conclude on the appropriateness of the management's use of the applicable basis
  of accounting and, based on the audit evidence obtained, whether a material
  uncertainty exists related to events or conditions that may cast significant doubt on
  the Fund's ability to sustain its services. If I conclude that a material uncertainty
  exists, I am required to draw attention in the auditor's report to the related
  disclosures in the financial statements or, if such disclosures are inadequate, to
  modify my opinion. My conclusions are based on the audit evidence obtained up

Report of the Auditor-General on National Government Constituencies Development Fund- Kwanza Constituency for the year ended 30 June, 2019

to the date of my audit report. However, future events or conditions may cause the Fund cease to sustain its services.

- Evaluate the overall presentation, structure and content of the financial statements, including the disclosures, and whether the financial statements represent the underlying transactions and events in a manner that achieves fair presentation.
- Obtain sufficient appropriate audit evidence regarding the financial information and business activities of the Fund to express an opinion on the financial statements.
- Perform such other procedures as I consider necessary in the circumstances.

I communicate with the Management regarding, among other matters, the planned scope and timing of the audit and significant audit findings, including any significant deficiencies in internal control that are identified during the audit.

I also provide Management with a statement that I have complied with relevant ethical requirements regarding independence, and communicate with them all relationships and other matters that may reasonably be thought to bear on my independence, and where applicable, related safeguards.

CPA Nanc CBS AUDITOR-GENERAL

Nairobi

29 December, 2021

# Appendix 1: Verified Status of Projects

٠

4

•

			Expenditure	
No	Project	Project Activities	(Kshs.)	Remarks
1	Kambi Ndege Primary School	Construction of 2 classrooms to completion	1,200,000	Workmanship was okay except for the verandah floor that was not levelled well resulting in water stagnating every time there is rainfall.
2	Pombo Primary School	Construction of 2 classrooms to completion	700,000	Poor workmanship with oozing and stained walls especially at the lintel. Windows were also small resulting in poor lighting of the classroom.
3	Aic Kobos Boys Secondary School	Construction of dining hall & kitchen (Roofing, plastering, fixing shutters)	900,000	Roofing done, plastering done but fixing shutters was not complete. Project was ongoing and awaiting more funding to be completed.
4	Aic Kobos Girls Secondary School	Construction of twin lab (Roofing, flooring, Plastering, gas and water installation, side benches and worktops)	2,000,000	Project was ongoing. Floor rough cast done, plastering done, gas and water installed, side benches and worktops done pending finishes for the physics lab. Chemistry lab was incomplete.
5	Kobos Girls Secondary School	Construction of twin lab (Construction to roofing)	1,800,000	Construction up to roofing was complete.
6	St Francis Kolongolo Girls Secondary School	Construction of twin lab (Construction to roofing)	1,800,000	Construction up to roofing was complete.
7	St Francis Kolongolo Girls Secondary School	Construction of twin lab (Roofing, flooring, Plastering, gas and water installation, side benches and worktops)	2,000,000	Project was ongoing. Floor rough cast done, plastering done, gas and water were not installed, side benches not fixed and worktops not done.
8	St Francis Kolongolo Secondary School	Completion of multipurpose hall (Roofing, plastering and fixing of shutters)	700,000	Project was ongoing. Roofing done. Plastering and fixing of shutters was not done.
9	St Martins Makhonge Secondary School	Construction of twin lab (Construction to roofing)	1,800,000	Construction up to roofing was complete.
10	St Martins Makhonge Secondary School	Construction of twin lab (Roofing, flooring, Plastering, gas and water installation, side benches and worktops)	2,000,000	Project was ongoing. Floor rough cast done, plastering done, gas and water installed, side benches fixed, worktops were not done.

			Expenditure	
No	Project	<b>Project Activities</b>	(Kshs.)	Remarks
11	Maili Saba Assistant County Commissioner	Construction of Assistant County Commissioner's office to completion	600,000	Money used for construction of a 5 roomed house with 3 toilets and a kitchen. However, there was no authority from the board to authorize change of project. •Project was incomplete.
12	Kwanza AP Camp	Construction of five (5) Administration Police Houses	1,650,000	-The funds were used for construction of 8 AP houses although the BQs indicated 10 A.P houses. -8 houses had been completed but had no ceiling which had an estimated cost of Ksh.73,570 as per the BQs. -Report of inspection and acceptance committee not availed. -Completion certificates not provided.
13	Kwanza Community Policing		600,000	The project was complete and work was well done. However, inspection and acceptance certificates were not provided.
14	Kwanza Community	Purchase of	500,000	Furniture purchased and in use.
	Policing	Furniture		
	Total		18,250,000	

V. STATEMENT OF RECEIPTS AND PAYMENT	Note	2018 - 2019 Kshs	2017 - 2018 Kshs
RECEIPTS			
Transfers from NG CDF board	1	108,784,483	43,405,172
TOTAL RECEIPTS		108,784,483	43,405,172
PAYMENTS			
Compensation of employees	2	2,295,150	2,513,692
Use of goods and services	3	8,285,228	5,337,318
Transfers to Other Government Units	4	49,640,000	17,350,000
Other grants and transfers	5	41,371,628	26,383,000
Other Payments	6	4,838,514	_
TOTAL PAYMENTS		106,430,520	51,584,011
SURPLUS/(DEFICIT)		<u>2,353,963</u>	<u>(8,178,838)</u>

The accounting policies and explanatory notes to these financial statements form an integral part of the financial statements. The NGCDF-KWANZA Constituencyfinancial statements were approved on 28/8/2019and signed by:

15 ennun

Fund Account Manager MATHEW K.TANUI

-

Sub-County Accountant PHILEMON KITUM ICPAK Member Number:17617

### STATEMENT OF ASSETS AND LIABILITIES VI.

	Note	2018-2019 Kshs	2017-2018 Kshs	
FINANCIAL ASSETS				
<b>Cash and Cash Equivalents</b> Bank Balances ( as per the cash book)	7	2,362,508	8,544	
Total Cash and Cash Equivalents		2,362,508	8,544	
THE THE NOTAL ASSETS		2,362,508	8,544	
TOTAL FINANCIAL ASSETS FINANCIAL LIABILITIES				
FINANCIAL LIADILITILS				
TOTAL FINANCIAL LIABILITES NET FINANCIAL ASSETS		2,362,508	8,544	-
<b>REPRESENTED BY</b> Fund balance b/fwd Surplus/Defict for the year	8	8,545 2,353,963	8,187,382 (8,178,838)	
NET FINANCIAL POSITION		2,362,508	8,544	

The accounting policies and explanatory notes to these financial statements form an integral part of the financial statements. The NGCDF KWANZA Constituencyfinancial statements were approved on

28/8/2019 and signed by: Anania

Fund Account Manager MATHEW K.TANUI

Y

Sub-County Accountant PHILEMON KITUM ICPAK Member Number: 17617

# VII. STATEMENT OF CASHFLOW

CASH FLOWS FROM OPERATING ACTIVITIES		2018-2019	2017 - 2018
Receipts			
Transfers from NGCDF Board	1	108,784,483	43,405,172
Total receipts		108,784,483	43,405,172
Payments			
Compensation of Employees	2	2,295,150	2,513,692
Use of goods and services	3	8,285,228	5,337,318
Transfers to Other Government Units	4	49,640,000	17,350,000
Other grants and transfers	5	41,371,628	26,383,000
Other Payments	6	4,838,514	~
Total payments		106430520	51,584,010
Total Receipts Less Total Payments		2,353,964	(8,178,838)
Net cash flow from operating activities		2,353,964	(8,178,838)
CASHFLOW FROM INVESTING ACTIVITIES			
NET INCREASE IN CASH AND CASH EQUIVALENT		2,353,964	(8,178,838)
Cash and cash equivalent at BEGINNING of the year	8	8,544	8,187,382
Cash and cash equivalent at END of the year		<u>2,362,508</u>	<u>8,544</u>

The accounting policies and explanatory notes to these financial statements form an integral part of the financial statements. TheNGCDF-KWANZA Constituencyfinancial statements were approved on 28/8/2019 and signed by:

Fund Account Manager MATHEW K. TANUI Sub-County Accountant PHILEMON KITUM

ICPAK Member Number:17617

3

Repo NATIONAL GOVERNMENT CONSTITUENCIES DEVELOPMENT FUND (NGCDF) - KWANZA CONSTITUENCY For the year ended June 30, 2019 nd Financial Statements

# VIII. SUMMARY STATEMENT OF APPROPRIATION: RECURRENT AND DEVELOPMENT COMBINED

•

و

Receipt/Expense Item	Original Budget	Adjustments	Final Budget	Actual on Comparable Basis	Budget Utilisation Difference	% of Utilisation
	a	9	c=a+b	d	e=c-d	f=d/c %
RECEIPTS						
<b>Transfers from NGCDF Board</b>	109,040,876	54,793,027	163,833,903	108,793,028	55,040,875	66.4%
Proceeds from Sale of Assets						
Other Receipts						
PAYMENTS						
Compensation of Employees	2,850,000	90,000	2,940,000	2,295,150	644,850	78.1%
Use of goods and services	6,951,882	1,784,440	8,736,332	8,285,228	451,094	94.8%
Transfers to Other Government						
Units	61,900,000	37,460,000	99,360,000	49,640,000	49,720,000	50%
Other grants and transfers	37,338,993	8,281,560	45,620,553	41,371,628	4,248,925	90.7%
Other Payments		7,177,027	7,177,028	4,838,514	2,338,514	67.4%
TOTALS	109,040,876	54,793,027	163,833,903	106,430,520	57,403,383	64.9%

(a) [For the revenue items, indicate whether they form part of the AIA by inserting the "AIA" alongside the revenue category.]

(b) [Provide below a commentary on significant underutilization (below 90% of utilization) and any overutilization (above 100%)]

i. There was no AIA during the financial year

close of the financial year. ii. There was underutilization on transfer to other government units because of non-disbursement of all funds by NG-CDF Board at the

close of the financial year. iii. There was underutilization on transfer to other payments because of non-disbursement of all the funds by NG-CDF Board at the

IJ

NATI ~~ AL GOVERNMENT CONSTITUENCIES DEVELOPM. VT FUND (NGCDF) - KWANZA CONSTITUENCY For the year ended June 30, 2019 Report nd Financial Statements

•

VIII. BUDGET EXECUTION BY PROGRAMMES AND SUB-PROGRAMMES

.

I

<b>1.0 Administration and Recurrent</b>					
1.1 Compensation of employees	2,850,000	90,000	2,940,000	2,295,150	644,850
1.2 Committee allowances	2,000,000	552,046	2,552,046	2,552,046	0
1.3 Use of goods and services	1,692,453	278,160	1,970,613	1,725,238	245,375
2.0 Monitoring and evaluation					
2.1 Capacity building	1,100,000	237,675	1,337,675	1,140,000	197,675
2.2 Committee allowances	1,100,000	430,000	1,530,000	1,530,000	0
2.3 Use of goods and services	1,059,430	278,014	1,337,444	1,337,444	0
3.0 Emergency					
3.1 Primary Schools	3,285,993	1,521,477	4,807,470	3,750,000	1,057,470
3.2 Secondary schools	950,000		950,000	950,000	0
3.3 Tertiary institutions					
3.4 Security projects	983,000	9	983,000	983,000	0
3.5 others	520,000	1	520,000	520,000	0
4.0 Bursary and Social Security					
4.1 Primary Schools					
4.2 Secondary Schools	15,300,000	405,000	17,705,000	15,705,000	0
4.3 Tertiary Institutions	12,000,000	2,413,628	14,413,628	14,413,628	0
4.4 Universities					
4.5 Social Security					
5.0 Sports					
5.1 sports	800,000	500,000	1,300,000		1,300,000
6.0 Environment					

- i

FrogrammeSab-programmed	* 07500 Bages	. Adjustments	. Final Budget 2018/2019	Actual on	Brutger uffilization diffiligence
6.1 <sup>1</sup> Environment	1,000,000		1,000,000	500,000	1,500,000
7.0 Primary Schools Projects (List all the Projects)					
7.1 kwanusu primary school	1,200,000		1,200,000		1,200,000
7.2 water supply primary school	600,000	,	600,000		600,000
7.3 mugumo primary school	1,500,000		1,500,000		1,500,000
7.4 Mirembe primary school	1,200,000		1,200,000		1,200,000
7.5 Milima A primary school	1,200,000	ı	1,200,000		1,200,000
7.6 Sande primary school	600,000		600,000		600,000
7.8 Korosiot primary school	600,000		600,000	,	600,000
7.9 Lunyu primary school	600,000		600,000		600,000
7.10 Ukingoni primary school	600,000	I	600,000		600,000
7.11 milimani junior 1 primary school	1,200,000		1,200,000		1,200,000
7.12 Muungano primary school	600,000	ı	600,000		600,000
7.13 Kapkoi Central primary school	600,000	ı	600,000		600,000
7.14 Dr. Noah Wekesa primary school	600,000		600,000		600,000
7.15 Gesarate primary school	600,000	ı	600,000		600,000

ú

. . .

. .

۰,

é

**j** .

1.1 Koros primary school         1.200,000         -         1.200,000         -         1.200,000           7.17 St. Lvanga Cyprus primary school         1.200,000         -         1.200,000         -         1.200,000           7.18 FKI Mandaran primary school         1.200,000         -         1.200,000         -         1.200,000         -           7.19 KambiAsge primary school         1.200,000         -         1.200,000         -         750,000         -         750,000         -         750,000         -         750,000         -         750,000         -         750,000         -         750,000         -         750,000         -         750,000         -         750,000         -         750,000         -         600,000         -         600,000         -         750,000         -         600,000         -         750,000         -         600,000         -         600,000         -         750,000         -         600,000         -         600,000         -         600,000         -         600,000         -         600,000         -         600,000         -         600,000         -         600,000         -         600,000         -         600,000         -         600,000         - </th <th>0</th> <th>550,000</th> <th>550,000</th> <th>550,000</th> <th>•</th> <th>7.38SECTION SIX PRIMARY SCHOOL</th>	0	550,000	550,000	550,000	•	7.38SECTION SIX PRIMARY SCHOOL	
Note that the second se	0	500,000	500,000	500,000		7.37 KAPKOI CENTRAL PRIMARY	
i 1,200,000 $i 1,200,000$ <th c<="" td=""><td>0</td><td>200,000</td><td>200,000</td><td>I</td><td>200,000</td><td>7.36 Gesarate primary school</td></th>	<td>0</td> <td>200,000</td> <td>200,000</td> <td>I</td> <td>200,000</td> <td>7.36 Gesarate primary school</td>	0	200,000	200,000	I	200,000	7.36 Gesarate primary school
i 1200,000         -         i 1200,000         .         i	0	200,000	200,000	I	200,000	7.35 Soymining primary school	
I.200,000         I.200,000 <t< td=""><td>500,000</td><td>1</td><td>500,000</td><td>•</td><td>500,000</td><td>7.34 Bwayi primary school</td></t<>	500,000	1	500,000	•	500,000	7.34 Bwayi primary school	
I.200,000         I.200,000 <t< td=""><td>500,000</td><td>•</td><td>500,000</td><td>•</td><td>500,000</td><td>7.33 Goseta Primary School</td></t<>	500,000	•	500,000	•	500,000	7.33 Goseta Primary School	
I.200,000         I.200,000 <t< td=""><td>500,000</td><td>•</td><td>500,000</td><td>I</td><td>500,000</td><td>7.32 keese primary school</td></t<>	500,000	•	500,000	I	500,000	7.32 keese primary school	
I,200,000         -         I,200,000         -         I,200,000         -         I,200,000         -         I,200,000         -         I           ry school         1,200,000         -         1,200,000         I,200,000         I,200,01         I,200,01         I,200,01 </td <td>0</td> <td>400,000</td> <td>400,000</td> <td>I</td> <td>400,000</td> <td>7.31 Tembelela primary school</td>	0	400,000	400,000	I	400,000	7.31 Tembelela primary school	
11,200,000-1,200,000-1,200,0001Imary school1,200,000-1,200,0001,200,0001ary school1,200,000-1,200,0001,200,0001y school1,200,000-1,200,0001,200,0001y school1,200,000-1,200,0001,200,0001 $y school1,200,000-1,200,0001,200,0001y school1,200,000-1,200,0001,200,0001y school1,200,000-1,200,0001,200,0001y school1,200,000-1,200,0001,200,0001y school1,200,000-1,200,0001,200,0001y school1,200,000-1,200,0001,200,0001y school1,200,000-1,200,0001,200,0001y school1,200,000-1,200,0001,200,0001y school1,200,000-1,200,000-1y school1,200,000-1,200,000-1y school600,000600,000-1y school-600,0001y school-500,0001y school-500,0001y school-500,0001y school-500,0001y school$	500,000	I	500,000	I	500,000	7.30 Maridadi primary school	
I1,200,0001,200,0001,200,0001,200,000imary school1,200,0001,200,0001,200,0001,200,0001,200,000ary school1,200,0001,200,0001,200,0001,200,000ary school1,200,0001,200,0001,200,000ary school1,200,0001,200,0001,200,000ary school1,200,0001,200,000ary school1,200,000ary school1,200,000ary school750,000y school750,000y school600,000ool600,000600,000ool600,000600,000ool600,000600,000ool600,000600,000 <td< td=""><td>500,000</td><td>1</td><td>500,000</td><td>1</td><td>500,000</td><td>7.30 Bidii primary school</td></td<>	500,000	1	500,000	1	500,000	7.30 Bidii primary school	
I         1,200,000         -         1,200,000         -         1,200,000         -         1,200,000         -         1           ary school         1,200,000         -         1,200,000         -         1,200,000         1	500,000	1	500,000	•	500,000	7.29 Lessos primary school	
I         I,200,000         -         I,200,000         -         I,200,000         -         I           Imary school         1,200,000         -         1,200,000         -         1         1,200,000         -         1           ary school         1,200,000         -         1,200,000         1,200,000         1,200,000         -         -         1           ary school         1,200,000         -         0,200,000         1,200,000         -	500,000	I	500,000	ı	500,000	7.28 Section Six primary school	
I,200,000         I,200,000         I,200,000         I,200,000         I,200,000         I,200,000         I           ary school         1,200,000         -         1,200,000         .         I           school         1,200,000         -         1,200,000         .         I           school         1,200,000         -         1,200,000         I,200,000         .         .           school         1,200,000         -         1,200,000         1,200,000         .         .           school         1,200,000         -         1,200,000         1,200,000         .         .           school         750,000         -         1,200,000         .         .         .         .           school         750,000         -         600,000         .         .         .         .         .           school         750,000         -         600,000         .         .         .         .         .           school         600,000         -         .         .         .         .         .         .         .           school         -         .         .         .         .         .         .	600,000	1	600,000		600,000	7.27 Liyavoprimay school	
I,200,000         I,200,000 <t< td=""><td>600,000</td><td>1</td><td>600,000</td><td></td><td>600,000</td><td>7.26 Bondeni primary school</td></t<>	600,000	1	600,000		600,000	7.26 Bondeni primary school	
Inclusion         Inclusion <t< td=""><td>600,000</td><td>1</td><td>600,000</td><td></td><td>600,000</td><td>7.25 Webuyeprimary school</td></t<>	600,000	1	600,000		600,000	7.25 Webuyeprimary school	
Interview         Interview <t< td=""><td>600,000</td><td>1</td><td>600,000</td><td></td><td>600,000</td><td>7.24 Misanga primary school</td></t<>	600,000	1	600,000		600,000	7.24 Misanga primary school	
I,200,000         -         I,200,000	0	750,000	750,000	1	750,000	7.23 Ndalala primary school	
I,200,000       -       I,200,000       I,200,000         y school       I,200,000       -       I,200,000         chool       T,200,000       -       I,200,000         ool       T,200,000       -       T,200,000         Ool <td>600,000</td> <td></td> <td>600,000</td> <td>ı</td> <td>600,000</td> <td>7.22 Mwangaza primary school</td>	600,000		600,000	ı	600,000	7.22 Mwangaza primary school	
1,200,000       -       1,200,000       .       1,200,000         :hool       1,200,000       -       1,200,000       1,200,000         ol       750,000       -       750,000       750,000         1,200,000       -       1,200,000       750,000       750,000	600,000	•	600,000	•	600,000	7.21 Mugeiyot primary school	
1,200,000       -       1,200,000       1,200,000       1,200,000         shool       1,200,000       -       1,200,000       1,200,000         ol       750,000       -       750,000       750,000         1,200,000       -       1,200,000       1,200,000       750,000	750,000	•	750,000	•	750,000	7.20 Chief Mtende primary school	
bol       -       1,200,000       -       1,200,000       -	0	1,200,000	1,200,000	ı	1,200,000	7.19 KambiNdege primary school	
Inary school       1,200,000       -       1,200,000       - <td< td=""><td>750,000</td><td></td><td>750,000</td><td>•</td><td>750,000</td><td>7.18 FK1 Mandarara primary school</td></td<>	750,000		750,000	•	750,000	7.18 FK1 Mandarara primary school	
1,200,000 - 1,200,000	0	1,200,000	1,200,000	•	1,200,000	7.17 St Lwanga Cyprus primary school	
MINY - ATBURALING	1,200,000	1	1,200,000	ı	1,200,000	7.16 Koros primary school	
		30/06/2015	2018/2010		0102/8102		
	difference					han makon angan marang. 	

-

.

Ĩ

	-Original Rodger				difference
7.39 SECTION SIX PRIMARY SCHOOL		200,000	200,000	200,000	0
7.40 MAZIWA PRIMARY SCHOOL	I	500,000	500,000	500,000	0
7.41 PENGI PRIMARY SCHOOL		500,000	500,000	500,000	0
7.42 SIAMBE PRIMARY SCHOOL	ı	500,000	500,00	500,000	0
7.43 FK1 MANDARARA PRIMARY SCHOOL		600,000	600,000	600,000	0
7.44 FK1 MANDARARA PRIMARY SCHOOL	I	210,000	210,000	210,000	0
7.45 MUKUYUNI PRIMARY SCHOOL		500,000	500,000	500,000	0
7.46 POMBO PRIMARY SCHOOL	,	700,000	700,000	700,000	0
7.47 MUGEIYOT PRIMARY SCHOOL	•	500,000	500,000	500,000	0
7.48 CHIEF MUTENDE PRIMARY SCHOOL	•	700,000	700,000	700,000	0
7.49 KAMBI NAIROBI PRIMARY SCHOOL	•	500,000	500,000	500,000	0
7.50 AMUKA PRIMARY SCHOOL		700,000	700,000	700,000	0
7.51 BUNGOMA B PRIMARY SCHOOL		400,000	400,000	400,000	0
7.52 TEMBELELA PRIMARY SCHOOL		400,000	400,000	400,000	0
7.53 ST EMMANUEL PRIMARY SCHOOL		600,000	600,000	600,000	0
7.54 KIPKORION PRIMARY SCHOOL		500,000	500,000	500,000	0
7.55 MIREMBE PRIMARY SCHOOL	•	500,000	500,000	500,000	0
7.56 MARAMU PRIMARY SCHOOL		500,000	500,000	500,000	0
7.57 MILIMANI JUNIOR PRIMARY SCHOOL		500,000	500,000	500,000	0
7.58 MALOMONYE PRIMARY SCHOOL		500,000	500,000	500,000	0
7.59 TUIYOBEI PRIMARY SCHOOL	1	1,400,000	1,400,000	1,400,000	0
8.0 Secondary Schools Projects (List all the Projects)					
8.1 AIC Lessos secondary school	1,000,000		1,000,000		1,000,000
8.2 Namanjalala secondary school	1,600,000		1,600,000		1,600,000
8.3 Kwanza Girls secondary school	1,500,000		1,500,000		1,500,000

t

\*

-

-

.

ĵ

			10		
0	600,000	600,000		600,000	8.23 AIC Mwangaza secondary school
0	600,000	600,000		600,000	8.22 Mukuyuni secondary school
500,000	•	500,000	·	500,000	8.21 Maridadi Secondary school
0	215,000	215,000	I	215,000	8.20 Gidea Girls secondary school
0	215,000	215,000	1	215,000	8.19 Namanjalala secondary school
1,400,000	1	1,400,000	ı	1,400,000	8.18 AIC Kobos secondary school
0	2,000,000	2,000,000		2,000,000	8.17 AIC Kobos Girls secondary school
0	2,000,000	2,000,000	ı	2,000,000	8.16 St. Martin Makhonge secondary school
0	2,000,000	2,000,000	1	2,000,000	8.15 St.FrancisKolongolo secondary school
1,500,000	I	1,500,000	•	1,500,000	8.14 Milimani Secondary school
2,000,000	I	2,000,000	·	2,000,000	8.13 Kwanza Friends secondary school
1,500,000	I	1,500,000	I	1,500,000	8.12 St. Francis kolongolo Boys secondary school
1,500,000	1	1,500,000	·	1,500,000	8.11 St. Monica Girls secondary school
1,300,000		1,300,000	I	1,300,000	8.10 Korosiot Secondary school
1,200,000		1,200,000	ı	1,200,000	8.9 St. Cecilia Marinda girls secondary school
1,200,000	,	1,200,000	ı	1,200,000	8.8 St Michaels Liyavo Girls secondary school
1,000,000	1	1,000,000	·	1,000,000	8.7 Luuyasecondary school
1,100,000		1,100,000	ı	1,100,000	8.6 St. Pauls Bwayi secondary school
1,100,000		1,100,000		1,100,000	8.5 St AnnesUmoja Girls Sec school
1,100,000	1	1,100,000	1	1,100,000	8.4 Biketi Friends secondary school
Burdget, attlisz atton difference	Actual on comparable basis 30/06/2/119	0100118404gee	And the second s	encertal industri Statistica	and a start of the second starts of the second star

Ĩ

					difiquities
08.24 Mutua secondary school	600,000		600,000	600,000	0
8.25 Kapkai secondary school	600,000		600,000	•	600,000
8.26 Gidea Boys secondary school	600,000	1	600,000	•	600,000
8.27 Soymining secondary school	600,000	•	600,000	•	600,000
8.28 Misanga S.A secondary school	600,000		600,000		600,000
8.29 Bishop Alexander Muge secondary school	750,000		750,000		750,000
8.30 St. Augustine Maziwa secondary school	500,000		500,000		500,000
8.31 St. Maurice Lunyu Girls secondary school	500,000		500,000		500,000
8.32 Keese secondary school	500,000		500,00	•	500,000
8.33 St Peters Kapomboi secondary school	500,000	1	500,000		500,000
8.34 NGENY SECONDARY SCHOOL	1	500,000	500,000	500,000	0
8.35 MUTUA SECONDARY SCHOOL	1	500,000	500,000	500,000	0
8.36 KEESE SECONDARY SCHOOL	I	500,000	500,000	500,000	0
8.37 ST MAURICE LUNYU SEC SCHOOL	1	700,000	700,000	700,000	0
8.38 KWANZA FRIENDS SECONDARY SCH	•	000,000	000,000	900,000	0
8.39 AIC MWANGAZA SECONDARY SCHOOL		400,000	400,000	400,000	0
8.40 AIC KAPSITWET SEC SCHOOL	1	500,000	500,000	500,000	0
8.41 ST FRANCIS KOLONGOLO SEC	1	700,000	700,000	700,000	0
8.42 ST AUGUSTINE MAZIWA SEC SCH	1	500,000	500,000	500,000	0
8.43 MARIDADI SEC SCHOOL	I	700,000	700,000	700,000	0
8.44 KAPKOI CENTRAL GIRLS SEC SCH	1	500,000	500,000	500,000	0
8.45 AIC KOBOS BOYS SECONDARY SCH	ı	900,000	900,000	900,000	0
8.46 KARAUS SEC SCHOOL	I	300,000	300,000	300,000	0
8.47 NAMANJALALA SECONDARY SCH		6,000,000	6,000,000	6,000,000	0
8.48 ST FRANCIS KOLONGOLO GIRLS		1 800 000	1 800 000	1 000 000	

1

-

-

.

ŕ

.

-     -     -     -     -     00,000       -     -     -     00,000     0,000       -     -     -     -     -       -     -     -     -     -       -     -     -     -     -	11.3 Purchase of furniture and equipment   -   -   -	11.2 Construction of CDF office	11.1 Motor Vehicles (including motorbikes)   -   -   -	11.0 Acquisition of assets	10.12 KWANZA AP CAMP - 1,650,000 1,650,000 1,65	10.11 KOLONGOLO ASSISTANT CHIEF OFFFICE - 100,000 100,0000 10	10.9 LESSOS CHIEF'S OFFICE - 100,000 100,000 100	10.8 LESSOS CHIEF'S OFFICE - 300,000 300,000 300	10.7 KWANZA CHIEFS OFFICE - 100,000 100,000 100	10.6 MAILI SABA A.C.C - 600,000 600,000 600	10.5 KEIYO ASSISTANT CHIEF'S OFFICE - 600,000 600,000 600	10.4 Kwanza OCPD Office         500,000         -         500,000         500	10.3 Kwanza OCPD Office         600,000         -         600,000         600	10.2 Kaisagat Assistant Chiefs Office         700,000         -         700,000	10.1 Kapsitwet Assistant Chiefs office         700,000         -         700,000	10.0 Security Projects	9.1	9.0 Tertiary institutions Projects (List all the Projects)	8.53 Kapkoi Girls secondary school 1,970,000 - 1,970,000	8.52 St.MauriceLunyu Boys secondary school 600,000 - 600,000 -	8.51 GIDEA SECONDARY SCHOOL - 6,000,000 6,000,000 6,00	8.50 KOBOS GIRLS SECONDARY - 1,800,000 1,800,000 1,80	8.49 ST MARTINS MAKHONGE SEC SCH - 1,800,000 1,800,000 1,80	6.02/8107 . Sthuedarf 6.02/8107 . Submedarf 2.02/8107	
					1,650,000 1,650,000	100,0000 100,000	100,000 100,000	300,000 300,000	100,000 100,000	600,000 600,000	600,000 600,000	500,000 500,000	600,000 600,000	700,000 -						- 000,000	6,000,000 6,000,000	1,800,000 1,800,000	1,800,000 1,800,000		

1

					Budgel
Proprehime Sub-programmed	2018/2019 2018/2019	MURTHERS	Minal builget 2018/2019	COMPREADE PASIS	difference -
11.4 Purchase of computers	•		1		•
Sub-Total					
12.0 Others					
12.1 Strategic Plan	•	2,500,000	2,500,000	2,500,000	0
12.2 Innovation Hub	•	4,677,027	4,677,027	2,338,514	2,338,514
Sub-Total					
<b>GRAND TOTALS</b>	109,040,876	54,793,027	163,833,903	106,430,520	57,403,383

(NB: This statement is a disclosure statement indicating the utilisation in the same format at the Entity's budgets which are programme based. Ensure that this document is completed to enable consolidation by the National Treasury)

# IX. SIGNIFICANT ACCOUNTING POLICIES

The principle accounting policies adopted in the preparation of these financial statements are set out below:

# 1. Statement of Compliance and Basis of Preparation

The financial statements have been prepared in accordance with Cash-basis International Public Sector Accounting Standards (IPSAS) as prescribed by the Public Sector Accounting Standards Board (PSASB) and set out in the accounting policy note below. This cash basis of accounting has been supplemented with accounting for; a) receivables that include imprests and salary advances and b) payables that include deposits and retentions.

The financial statements comply with and conform to the form of presentation prescribed by the PSASB. The accounting policies adopted have been consistently applied to all the years presented.

# 2. Reporting Entity

The financial statements are for the NGCDF-KWANZA Constituency. The financial statements encompass the reporting entity as specified under section 81 of the PFM Act 2012

# 3. Reporting Currency

The financial statements are presented in Kenya Shillings (KShs), which is the functional and reporting currency of the Governmentand all values are rounded to the nearest Kenya Shilling.

# 4. Significant Accounting Policies

The accounting policies set out in this section have been consistently applied by the Entity for all the years presented.

# a) Recognition of Receipts

The Entity recognises all receipts from the various sources when the event occurs and the related cash has actually been received by the Entity.

### Tax Receipts

Tax receipts are recognized in the books of accounts when cash is received. Cash is considered as received when notification of tax remittance is received. (Check if this policy is applicable to entity)

### Transfers from the Exchequer

Transfers from the exchequer are recognized in the books of accounts when cash is received. Cash is considered as received when payment instruction is issued to the bank and notified to the receiving entity.

### SIGNIFICANT ACCOUNTING POLICIES

### External Assistance

External assistance is received through grants and loans from multilateral and bilateral development partners.

Grants and loans shall be recognized in the books of accounts when cash is received. Cash is considered as received when a payment advice is received by the recipient entity or by the beneficiary.

In case of grant/loan in kind, such grants are recorded upon receipt of the grant item and upon determination of the value. The date of the transaction is the value date indicated on the payment advice. A similar recognition criteria is applied for loans received in the form of a direct payment.

During the year ended 30<sup>th</sup> June 2019, there were no instances of non-compliance with terms and conditions which have resulted in cancellation of external assistance loans.

### Other receipts

These include Appropriation-in-Aid and relates to receipts such as proceeds from disposal of assets and sale of tender documents. These are recognized in the financial statements the time associated cash is received.

### b) Recognition of payments

The Entity recognises all payments when the event occurs and the related cash has actually been paid out by the Entity.

### Compensation of Employees

Salaries and wages, allowances, statutory contribution for employees are recognized in the period when the compensation is paid.

### Use of Goods and Services

Goods and services are recognized as payments in the period when the goods/services are paid for. Such expenses, if not paid during the period where goods/services are consumed, shall be disclosed as pending bills.

### Acquisition of Fixed Assets

The payment on acquisition of property plant and equipment items is not capitalized. The cost of acquisition and proceeds from disposal of these items are treated as payments and receipts items respectively. Where an asset is acquired in a non-exchange transaction for nil or nominal consideration and the fair value of the asset can be reliably established, a contra transaction is recorded as receipt and as a payment.

A fixed asset register is maintained by each public entity and a summary provided for purposes of consolidation. This summary is disclosed as an annexure to the financial statements.

# SIGNIFICANT ACCOUNTING POLICIES

# 5. In-kind contributions

In-kind contributions are donations that are made to the Entity in the form of actual goods and/or services rather than in money or cash terms. These donations may include vehicles, equipment or personnel services. Where the financial value received for in-kind contributions can be reliably determined, the Entity includes such value in the statement of receipts and payments both as receipts and as payments in equal and opposite amounts; otherwise, the contribution is not recorded.

## 6. Cash and Cash Equivalents

Cash and cash equivalents comprise cash on hand and cash at bank, short-term deposits on call and highly liquid investments with an original maturity of three months or less, which are readily convertible to known amounts of cash and are subject to insignificant risk of changes in value. Bank account balances include amounts held at the Central Bank of Kenya and at various commercial banks at the end of the financial year.

## 7. Accounts Receivable

For the purposes of these financial statements, imprests and advances to authorised public officers and/or institutions which were not surrendered or accounted for at the end of the financial year are treated as receivables. This is in recognition of the government practice where the imprest payments are recognized as payments when fully accounted for by the imprest or AIE holders. This is an enhancement to the cash accounting policy. Other accounts receivables are disclosed in the financial statements.

### 8. Accounts Payable

For the purposes of these financial statements, deposits and retentions held on behalf of third parties have been recognized on an accrual basis (as accounts payables). This is in recognition of the government practice of retaining a portion of contracted services and works pending fulfilment of obligations by the contractor and to hold deposits on behalf of third parties. This is an enhancement to the cash accounting policy adopted by National Government Ministries and Agencies. Other liabilities including pending bills are disclosed in the financial statements.

### 9. Pending Bills

Pending bills consist of unpaid liabilities at the end of the financial year arising from contracted goods or services during the year or in past years. As pending bills do not involve the payment of cash in the reporting period, they recorded as 'memorandum' or 'off-balance' items to provide a sense of the overall net cash position of the Entity at the end of the year. When the pending bills are finally settled, such payments are included in the Statement of Receipts and Payments in the year in which the payments are made.

### 10. Unutilized Fund

Unutilized funds consist of bank balances in the constituency account and funds not yet disbursed by the Board to the constituency at the end of the financial year. These balances are available for use in the subsequent financial year to fund projects approved in the respective prior financial years consistent with sec 6(2) and sec 7(2) of NGCDF Act, 2015.

### SIGNIFICANT ACCOUNTING POLICIES

### 11. Budget

The budget is developed on a comparable accounting basis (cash basis except for imprest and deposits, which are accounted for on an accrual basis), the same accounts classification basis, and for the same period as the financial statements. The original budget was approved by Parliament on June 2019 for the period 1<sup>st</sup> July 2019 to 30<sup>th</sup> June 2018 as required by Law and there was one supplementary adjustment to the original budget during the year. Included in the adjustments are the unutilized funds.

A comparison of the actual performance against the comparable budget for the financial year under review has been included in the financial statements.

## 12. Comparative Figures

Where necessary, comparative figures for the previous financial year have been amended or reconfigured to conform to the required changes in presentation.

### 13. Subsequent Events

There have been no events subsequent to the financial year end with a significant impact on the financial statements for the year ended 30<sup>th</sup> June 2019.

### 14. Errors

Material prior period errors shall be corrected retrospectively in the first set of financial statements authorized for issue after their discovery by: i. restating the comparative amounts for prior period(s) presented in which the error occurred; or ii. If the error occurred before the earliest prior period presented, restating the opening balances of assets, liabilities and net assets/equity for the earliest prior period presented.

During the year, errors that have been corrected are disclosed under note 14 explaining the nature and amounts.

### 15. Related Party Transactions

Related party relationships are a normal feature of commerce. Specific information with regards to related party transactions is included in the disclosure notes.

î

NOTES TO THE FINANCIAL STATEMENTS

# 1. TRANSFERS FROM OTHER GOVERNMENT ENTITIES

Description		2018-2019	2017-2018
		Kshs	Kshs
NGCDF Board			
AIE NO. A855891	1		5,500,000
AIE NO. A896760	2		20,000,000
AIE NO. A892958	3		17,905,172
AIE NO.B005111	1	54,784,483	
AIE NO. B030083	2	10,000,000	
AIE NO. B030466	3	20,000,000	
AIE NO. A006413	4	6,000,000	
AIE NO. A699149	5	11,000,000	
AIE NO. B042783	6	7,000,000	
TOTAL		108,784,483	43,405,172

# NOTES TO THE FINANCIAL STATEMENTS (Continued)

### 2. COMPENSATION OF EMPLOYEES

	2018-2019	2017-2018
	Kshs	Kshs
Basic wages of contractual employees	1,869,890	1,894,590
Personal allowances paid as part of salary		
Employer contribution to NSSF	108,060	~
Gratuity – paid	317,200	619,102
Total	2,295,150	2,513,692

NOTES TO THE FINANCIAL STATEMENTS (Continued)

# 3. USE OF GOODS AND SERVICES

	2018-2019	2017-2018
Committee Expenses	<b>Kshs</b> 5,802,600	<b>Kshs</b> 3,729,300
		20,000
Utilities, supplies and services	247,820	20,000
Communication, supplies and services	78,027	-
Domestic travel and subsistence	268,202	109,798
Training expenses	636,000	436,800
Hospitality supplies and services	24,433	-
Office and general supplies and services	216,981	893,000
Fuel, Oil & Lubricants	522,290	100,000
Routine maintenance – vehicles and other transport		
equipment	447,225	28,420
Routine maintenance – other assets	41,650	20,000
Total	8,285,228	5,337,318

٠,

NOTES TO THE FINANCIAL STATEMENTS (Continued)

# 4. TRANSFER TO OTHER GOVERNMENT ENTITIES

Description	2018-2019 Kshs	2017-2018 Kshs
Transfers to National Government entities		
Transfers to primary schools (see attached list)	16,410,000	5,400,000
Transfers to secondary schools (see attached list)	33,230,000	11,950,000
TOTAL	49,640,000	17,350,000
5. OTHER GRANTS AND OTHER PAYMENTS		
	2018-2019	2017-2018
	Kshs	Kshs
Bursary – secondary schools (see attached list)	15,705,000	12,380,000
Bursary – tertiary institutions (see attached list)	14,413,628	8,003,000
Security projects (see attached list)	4,550,000	3,300,000
Sports projects (see attached list)	~	~
Environment projects (see attached list)	500,000	~
Emergency projects (see attached list)	6,203,000	2,700,000
Total	41,371,628	26,383,000

### 6. OTHER PAYMENTS

	2018-2019	2017-2018
	Kshs	Kshs
ICT Hub	2,338,514	~
Strategic plan	2,500,000	
TOTAL	4,838,514	

# 7. Bank Accounts (cash book bank balance)

,

Name of Bank, Account No. & currency	2018-2019	2017-2018
	Kshs	Kshs
CO-OPERATIVE BANK-KITALE BRANCH A/C NUMBER 01141268429300	2,362,508	8,544
Total	2,362,508	8,544

8. BALANCES BROUGHT FORWARD

Bank accounts	<b>2018-2019</b> <b>Kshs</b> 8,545	<b>2017-2018</b> <b>Kshs</b> 8,187,382
<b>Total</b> [Provide short appropriate explanations as necessary]	8,545	8,187,382

### 9. OTHER IMPORTANT DISCLOSURES

# 9.1 PENDING STAFF PAYABLES (See Annex 1)

NGCDFC Staff Gratuity	<b>Kshs</b> 163,200	<b>Kshs</b> 410,000
_	163,200	410,000
9.2 UNUTILIZED FUND (See Annex 2)	Kshs	Kshs
Compensation of employees	644,850	90,000
Use of goods and services	451,094	4,284,440
Amounts due to other Government entities (see attached list)	49,720,000	37,460,000
Amounts due to other grants and other transfers (see attached list)	4,248,925	8,281,560
Other payments	2,338,514	4,677,027
F	57,403,383	54,793,027

# 9.3 PMC account balances (See Annex 4)

	2018-2019	2017-2018
	Kshs	Kshs
PMC account Balances (see attached list)	8,671,711.41	9,977,751.75
	8,671,711.41	9,977,751.75

• •

1

۲

, °

# ANNEX 1 - ANALYSIS OF PENDING STAFF PAYABLES

Name of Staff	lob Group	Original	Date Pavable	Amount Paid To-	0	Comments
	3	Amount	Contracted	Date	2019	
		а	q	С	d=a-c	
Others (NG-CDFC Staff gratuity)						
1. TITUS CHESOLI	J	48,000	01-FEB-21	1	48,000	
2. METRINE WAMALWA	U	45,600	01-APR-20	1	45,600	
3. KENNEDY KARIUKI	ы	40,800	01-JUL-20	1	40,800	
4. MICHAEL MASIBO	E	28,800	28,800 01-AUG-20	2	28,800	
Sub-Total				and the second		
Grand Total	の時間の				163,200	

	Dist	Ontetandino	Outstanding	
Name	Transaction Description	2018/19	Balance 2017/18	Comments
		611 850	000 06	
Compensation of employees		171 ANA	1 001 110	
Use of goods & services		451,094	4,284,440	
Amounts due to other Government entities				
PRIMARY SCHOOL PROJECTS				
MAZIWA PRIMARY		1	500,000	
PENGI PRIMARY		1	500,000	
SIAMBE PRIMARY		2	500,000	
MUKUYUNI PRIMARY		2	200,000	
POMBO PRIMARY		1	100,000	
KAMBI NAIROBI PRIMARY		,	200,000	
AMUKA PRIMARY		2	100,000	
BUNGOMA B PRIMARY		1	400,000	
TEMBELELA PRIMARY			600 000	
ST EMMANUEL PRIMARY		,	500,000	
KIPKORION PRIMARY		1	500.000	
MARAMU PRIMARY		2	500.000	
MALOMONYE PRIMARY		,	1,400,000	
TUIYOBEI PRIMARY		1,200,000	2	
WATER STIPPLY PRIMARY SCHOOL		600,000	2	
MIIGUMO PRIMARY		1,500,000		
MIREMBE PRIMARY		1,200,000	500,000	
MILIMA A PRIMARY		1,200,000		
SANDE PRIMARY		600,000	2	
KOROSIOT PRIMARY		600,000		
LUNYU PRIMARY		600,000	1	
UKINGONI PRIMARY		600,000		
MILIMANI JUNIOR PRIMARY		1,200,000	500,000	
MUUNGANO PRIMARY		600,000		
KAPKOI CENTRAL PRIMARY		600,000	000,000	
DR. NOAH WEKESA PRIMARY		600,000		
GESERATE PRIMARY		600,000	~	
KOROS PRIMARY		1,200,000		
FK1 MANDARARA PRIMARY		750,000		
CHIEF MATENINE PRIMARY		750,000	000,000	

Reports and Financial Statements Four le year ended June 30, 2019

÷

• •.

,

.

.

9 i

Reports and Financial Statements For the year ended June 30, 2019

`

.

.,

A. There are the second

\$ 0 ł

Nomo	Brief	Outstanding	Outstanding Balance	Commente
110	Description	2018/19	2017/18	
MUGEIYOT PRIMARY		600,000	500,000	
MWANGAZA PRIMARY		600,000	2	
MISANGA PRIMARY		600,000	2	
WEBUYE PRIMARY		600,000	2	
BONDENI PRIMARY		600,000	12	
LIYAVO PRIMARY		600,000		
SECTION SIX PRIMARY		500,000	750,000	
LESSOS PRIMARY		500,000	2	
BIDII PRIMARY		500,000	,	
MARIDADI PRIMARY		500,000	1	
KEESE PRIMARY		500,000	1	
GOSETA PRIMARY		500,000	2	
BWAYI PRIMARY		500,000	2	
SUB-TOTAL		21,500,000	12,460,000	
SECONDARY SCHOOL PROJECTS				
NGENY SECONDARY		ł	500.000	
MUTUA SECONDARY		1	500,000	
AIC MWANGAZA SECONDARY		ł	400,000	
AIC KAPSITWET SECONDARY		ł	500,000	
KARAUS SECONDARY		2	300,000	
ST FRANCIS KOLONGOLO GIRLS SEC		2	1,800,000	
ST MARTINS MAKHONGE SEC		2	1,800,000	
KOBOS GIRLS SEC		2	1,800,000	
AIC LESSOS SECONDARY		1,000,000	1	
NAMANJALALA SECONDARY		1,600,000	6,000,000	
KWANZA GIRLS SECONDARY		1,500,000	ı	
BIKETI FRIENDS SECONDARY		1,100,000	2	
ST ANNES UMOJA SECONDARY		1,100,000	2	
ST PAULS BWAYI SECONDARY		1,100,000	ł	
LUUYA SECONDARY		1,000,000	2	
ST MICHAEL LIYAVO GIRLS SECONDARY		1,200,000	2	
ST CECILIA MARINDA SECONDARY		1,200,000	,	
KOROSIOT SECONDARY		1,300,000	,	
ST MONICA GIRLS SECONDARY		1,500,000	1	
ST FRANCIS KOLONGOLO BOYS		1,500,000	700,000	
KWANZA FRIENDS SECONDARY		2,000,000	900,000	
MILIMANI SECONDARY		1.500.000	1	

INALLIC	<b>Description</b>	Balance 2018/19	Balance 2017/18	Comments
AIC KOBOS BOYS SECONDARY	1	1,400,000	900,000	
MARIDADI SECONDARY		500,000	700,000	
KAPKAI SECONDARY		600,000	2	
GIDEA BOYS SECONDARY		600,000	6,000,000	
SOYMINING SECONDARY		600,000	1	
MISANGA SA SECONDARY		600,000	,	
BISHOP ALEXANDER MUGE SEC		750,000	1	
ST AUGUSTINE MAZIWA SEC		500,000	500,000	
ST MAURICE GIRLS LUNYU SEC		500,000		
KEESE SECONDARY SCH		500,000	500,000	
ST PETER'S KAPOMBOI SEC		500,000	,	
ST MAURICE BOYS LUNYU SEC		600,000	700,000	
KAPKOI GIRLS SECONDARY		1,970,000	500,000	
SUB-TOTAL		28,220,000	25,000,000	
Sub-Total		50,815,944	41,834,440	
Amounts due to other grants and other transfers				
EMERGENCY		1,048,925	2,155,353	
SPORTS		800,000	500,000	
SECURITY				
KEIYO ASST CHIEFS OFFICE		ł	600,000	
MAILI SABA A.C.C		ł	600,000	
KWANZA CHIEFS OFFICE		~	100,000	
LESSOS CHIEFS OFFICE		z	300,000	
LESSOS CHIEFS OFFICE			100,000	
KOLONGOLO ASST CHIEFS OFFICE		ł	100,000	
KWANZA AP CAMP		ł	1,650,000	
ST MARYS ASST CHIEFS OFFICE		ł	600,000	
NAMANJALALA ASST CHIEFS OFFICE		ł	600,000	
KAPSITWET ASST CHIEFS OFFICE		700,000	1	
KAISAGAT ASST CHIEFS OFFICE		700,000	2	
SUB-TOTAL		1,400,000	4,650,000	A Standard Standard Standard
ENVIRONMENT		1,000,000	2	
BURSARY		-	976,207	
Sub-Total		4,268,993	8,281,560	

30

Reports and Financial Statements F he year ended June 30, 2019

> . .

> > - -

۷

\*\* - ?

Reports and Financial Statements For the year ended June 30, 2019

-

~

3 0 Y

-

-

`

.

-

2

	Brief	Outstanding	Outstanding	
Name	Transaction	Balance	Balance	Comments
	Description	2018/19	2017/18	
Others (specify)				
CONSTITUENCY INNOVATION HUBS		2,338,514	4,677,027	
			ş.	
Sub-Total		1	4,677,027	
Grand Total	State of the state	57,403,383	57,403,383 54,793,027	and the second second second

More Marth.

Reports and Financial Statements F he year ended June 30, 2019

-

, ,

.

•

-

1 2

-

۷

4) |

# ANNEX 3 – SUMMARY OF FIXED ASSET REGISTER

14,117,966			14,117,966	Total
64,940	1	1	64,940	Intangible assets
173,989	1	ł	173,989	ICT Equipment, Software and Other ICT Assets
1,335,167	1		1,335,167	Office equipment, furniture and fittings
8,793,870	ł		8,793,870	Transport equipment
3,750,000	ł	ł	3,750,000	Buildings and structures
ı	1	ł	ł	Land
Historical Cost (Kshs) 2018/19	Disposals during the year (Kshs)	Additions during the year (Kshs)	Historical Costb/f (Kshs) 2017/18	Asset class

# ANNEX 4 – PMC BANK BALANCES AS AT 30<sup>th</sup> JUNE 2019

PMC	Bank	Account number	Bank Balance 2018/19	Bank Balance 2017/18
KAPKOI CENTRAL PRIMARY SCHOOL	CO- OPERA TIVE BANK	01139694815600	3,067.50	50,917.50
SECTION SIX PRIMARY SCHOOL	CO- OPERA TIVE BANK	01141840100300	4,790	NIL
MAZIWA PRIMARY	CO- OP BANK	01139502971700	428,892.50	61,620.10
PENGI PRIMARY SCHOOL	CO- OP BANK	01139694130000	3,352.50	NIL
SIAMBE PRIMARY	CO- OP BANK	01139599000400	NIL	NIL
FK 1 MANDARARA PRIMARY SCHOOL	CO- OP BANK	01139599184400	4,870.50	NIL
MUKUYUNI PRIMARY SCHOOL	CO- OP BANK	01139599679100	1,841.50	NIL
POMBO PRIMARY SCHOOL	CO- OP BANK	0113959914700	119,494.50	NIL
MUGEIYOT PRIMARY SCHOOL	CO- OP BANK	01139840129100	1,040	NIL
CHIEF MUTENDE PRIMARY SCHOOL	CO- OP BANK	01139599053200	2,157.50	2,137.50
KAMBI NAIROBI PRIMARY SCHOOL	CO- OP BANK	01139694129500	3,453.50	NIL
AMUKA PRIMARY SCHOOL	CO- OP BANK	01139502954300	NIL	635.00
BUNGOMA B PRIMARY SCHOOL	CO- OP BANK	01139694982600	6,332.50	NIL
TEMBELELA PRIMARY SCHOOL	CO- OP BANK	01139599931900	49,789	NIL

# NATIONAL GOVERNMENT CONSTITUENCIES DEVELOPMENT FUND (NGCDF) -

# KWANZA CONSTITUENCY Reports and Financial Statements For the year ended June 30, 2019

	Dank	Account number	Bank Balance	Bank Balace
PMC	Bank	Account muniper	2018/19	2017718
ST EMMANUEL PRIMARY SCHOOL	CO-	01139096521200	9,567.50	NIL
ST EMIVIAINUEL I KIIVIAKI UUTICU	OP			
	BANK			NIL
KIPKORION PRIMARY SCHOOL	CO-	01139599050700	2,512.50	INIL
KIFKOMOT FRANKLEY COME -	OP			
	BANK		NIL	NIL
MIREMBE PRIMARY SCHOOL	CO-	011395029433700	INIL	1114
	OP			
	BANK		48,692.50	NIL
MARAMU PRIMARY SCHOOL	CO-	01139599176200	40,002.00	-
	OP			
	BANK	01139694829300	1,852.50	NIL
MILIMANI JUNIOR PRIMARY SCHOOL	CO-	01139694629300	1,002.00	
	OP			
	BANK	01139599001300	2,247.50	NIL
MALOMONYE PRIMARY SCHOOL	CO- OP	01155555501500	-,	
	BANK			
	DAINK CO-	01139599757400	126,122.50	NIL
GESERATE PRIMARY SCHOOL	OP	0110000010101		-
	BANK			/
ADV SCHOOL	CO-	01139599753500	5,311.50	23,011.50
SOYMINING PRIMARY SCHOOL	OP	• • • • • • • • • • • • • • • • • • • •		
	BANK			1
KAMBI NDEGE PRIMARY SCHOOL	CO-	01139694205800	401,302.50	NIL
KAMBI NDEGE I KUVIAKI GONGOZ	OP			
	BANK			NIL
NDALALA PRIMARY SCHOOL	CO-	01139599811400	752,668	NIL
NDALALA I RIVINCI CONC C-	OP			
	BANK		0.000 50	NIL
ST CHARLES LWANGA PRIMARY	CO-	01139599010900	3,003.50	TATT
SCHOOL	OP			
6611002	BANK		2 655	NIL
NGENY SECONDARY SCHOOL	CO-		3,655	
	OP			
	BANK		607,255.50	NIL
MUTUA SECONDARY SCHOOL	CO-		601,200.00	-
	OP			
	BANK		4,410	ŅIL
KEESE SECONDARY SCHOOL	CO-		.,	
	OP			
	BANK		7,285	NIL
ST MAURICE LUNYU SEC SCHOOL	CO- OF			
	BANK			
	DAINK CO-		11,403.5	NIL
KWANZA FRIENDS SEC SCHOOL	OF			
		3/		

PMC	Bank	Account number	Bank Balance 2018/19	Bank Balance 2017/18
	BANK		2018/19	2017/18
			10,000 5	NTI
AIC KAPSITWET SEC SCHOOL	CO-	01139502806000	12,362.5	NIL
	OP BANK			
ST AUGUSTINE MAZIWA SEC SCHOOL	CO-	01139599972000	13,462.5	NIL
	OP		,	
	BANK			- 0-0-0-0
MARIDADI SECONDARY SCHOOL	CO-	01139502824900	456,353.50	5,353.50
	OP			
AIC KOBOS BOYS SECONDARY	BANK CO-	01139268284702	1,722.50	NIL
SCHOOL	OP	01100200201102	1,1 22100	
SCHOOL	BANK			
KARAUS SECONDARY SCHOOL	CO-	01139502962400	1,120.00	NIL
	OP			
	BANK	2112250270200	7 000 50	0 007 776 50
NAMANJALALA SECONDARY SCHOOL	CO- OP	01139599702800	7,226.50	6,207,776.50
	BANK			
ST FRANCIS KOLONGOLO GIRLS SEC	CO-	01139599160700	908,929	NIL
SCHOOL	OP		, 	
	BANK			
ST MARTINS MAKHONGE SEC	CO-	01139599849600	1,107,443.50	NIL
SCHOOL	OP			
	BANK	01139502906300	1,667.50	NIL
GIDEA SECONDARY SCHOOL	CO- OP	01133302300300	1,007.00	1111
	BANK			
MUTUA SECONDARY SCHOOL	CO-	01139502826500	603,255.50	NIL
	OP			
	BANK		000 100 EQ	NUL
AIC MWANGAZA SECONDARY	CO-	01139695139700	629,162.50	NIL
SCHOOL	OP BANK			
NAMANJALALA PRI SCHOOL	CO-	01139268551400	3,505.00	NIL
	OP		- ,	
	BANK			
UMOJA PRIMARY SCHOOL	CO-	01139694971700	3,812.50	NIL
	OP			
NAME AND THE ADV COLOOI	BANK	01139599044700	7,752.50	NIL
MAKHONGE PRIMARY SCHOOL	CO- OP	01155555044700	1,102.00	
	BANK			
KIPSOEN PRIMARY SCHOOL	CO-	01139599227000	1,362.50	NIL
	OP			
	BANK			

PMC	Bank	Account number	Bank Balance	Bank Bance
			2018/19	2017/18
KARAUS PRI SCHOOL	CO-	01139502975200	1,742.50	NIL
	OP			
	BANK			
KOROSIOT PRIMARY SCHOOL	CO-	01139085506700	1,437.50	NIL
	OP			
	BANK			
ZIWAKATI PRIMARY SCHOOL	CO-	01139599020200	203,613.50	NIL
	OP			
WERLINE PRIMARY SCHOOL	BANK	01120500700100	100 000 50	NTT
WEBUYE PRIMARY SCHOOL	CO-	01139599760100	100,262.50	NIL
	OP BANK			
LIAVO PRIMARY SCHOOL	DAINK CO-	0113959972300	120 202 50	NII
LIRVO I RIVIARI SCHOOL	OP	0115555572500	120,362.50	NIL
	BANK			
BIKETI ANTI STOCK THEFT UNIT	CO-	01141840073700	3,343	NIL
	OP	01111040075700	5,545	INIL
	BANK			
KWANZA COMMUNITY POLICING	CO-	01141694202000	611,019.50	304,882.50
	OP		011,010100	
	BANK			
KEIYO ASST CHIEFS OFFICE	CO-	01141840099900	NIL	NIL
	OP			
	BANK			
MAILI SABA A.C.C.	CO-	01141840111300	54,325.00	NIL
	OP		-	
	BANK			
KWANZA CHIEFS OFFICE	CO-	01141695082600	NIL	NIL
	OP			
	BANK			
KOLONGOLO ASST CHIEFS OFFICE	CO-	01141695068200	16,248	NIL
	OP			
ST MICHAEL GIRLS SEC SCHOOL	BANK	01100500000000	050 500 00	050 001 00
ST MICHAEL GIRLS SEC SCHOOL	CO- OP	01139502806300	279,769.00	273,681.68
	BANK			
KWANZA AP CAMP	CO-	01134694980600	54,585.00	NIL
	OP	01154054500000	54,585.00	NiL
	BANK			
LESSOS CHIEFS OFFICE	CO-	01134694202800	52,627.50	NIL
	OP	01104004202000	02,021.00	
	BANK			
KOLONGOLO PRIMARY SCHOOL	CO-	01139695020900	29,132.50	NIL
	OP			
	BANK			
TOTAL			8,671,711.41	9,977,751.75
			, ,	, ,

# PROGRESS ON FOLLOW UP OF AUDITOR RECOMMENDATIONS

The following is the summary of issues raised by the external auditor, and management comments that were provided to the auditor. We have nominated focal persons to resolve the various issues as shown below with the associated time frame within which we expect the issues to be resolved.

**n'** (

Referen ce No. on the externa l audit Report	Issue / Observations from Auditor	Management comments	Focal Point person to resolve the issue (Name and designation)	Status: (Resolve d / Not Resolved )	Timefra me: (Put a date when you expect the issue to be resolved)
1.0	Project Management Committee Bank Account balances noted 11to the financial Statement reflects Project Management Committee Bank Account balances of Kshs 9,977,751.75 as at 30 June 2018 as disclosed under annex 4. However, Bank Reconciliation Statements, Bank Confirmation Certificates and Bank Statements in support of Kshs 9,977,751.75 were not availed for audit review. In the circumstance, the accuracy, validity and existence of the disclosed Project Management Committee Balances of Kshs 9,977,751.75 could not be confirmed.	The Project Management Committee Balances as at 30 June 2018 as reflected in note11 to the Financial Statement reflects Project Management Committee Bank Account Balances of Kshs 9,977,715.75 as disclosed under annex 4. The Management confirms the accuracy, validity and existence of the disclosed account balances as reflected in the Certificate Bank Account Statements. The stated amount is as per the Bank Account Statements of the Project Management Committees Bank Accounts. The file of Project Management Committee Bank Accounts Statement is maintained at NG-CDFC office. The management will further ensure that the Project Management Committees, Cash Books and Bank Reconciliations Statements are availed to Auditors during audit in the subsequent audits.	MATHEW K. TANUI-F.A.M KWANZA CONSTITUENC Y	RESPONDI D AWAITINC CLEARANC E	$G = \begin{bmatrix} A & A \\ T & A \\ C & A $
2.0	BUDGET CONTROL AND	The Management of Kwanza	MATHEW K.	RESPOND	E AWAI

Referen ce No. on the externa l audit Report	Issue / Observations from Auditor	Management comments	Focal Point person to resolve the issue (Name and designation)	Status: (Resolve d / Not Resolved )	7 fra me: (Put a date when you expect the issue to be resolved)
	<b>PERFOMANCE.</b> During the financial year 2017/2018 Kwanza NG-CDF had approved a budget of Kshs 106,377,037 and the Constituency received Kshs 43,405,172 from NG-CDF Board, resulting to underfunding of Kshs 62,971,865. No satisfactory explanation was given for such underfunding. Out of the amount received of Kshs 43,405,172, the Constituency managed to spend aa total of Kshs 51,584,010, resulting to under absorption of the budget.	NG-CDF was unable to implement its budget fully because of delay in disbursement of funds by NG-CDF Board. At the close of the Financial Year only Kshs 43,405,172 had been disbursed out of the approved budget of Kshs 106,377,037 resulting to underfunding. Non disbursement or delay in disbursement of funds is beyond the powers of the NG-CDFC Management. It's only the NG-CDFC Board that is vested with the authority of disbursing fund to the constituency.	TANUI-F.A.M KWANZA CONSTITUENC Y	D AWAITIN CLEARAN E	G TING CLEAR
3.0	<b>PROJECT IMPLEMENTATION</b> <b>PERFORMANCE</b> Delay in the Projects-Kshs 177,587,931 Detailed analysis of Project Implementation Status of Kwanza Constituency reveals that the management of the fund had approved plan to implement Eight hundred (800). Projects between Financial Year 2013/2014 to 2017/2018 valued at Kshs 435,906,589. However Ninety Five (95) (i.e. 11.88% of the total Projects) valued at Kshs 4 million had not started, One Hundred and Seventy Nine (179) Or 22.38% of the total Projects valued at Kshs 177,587,931 were still	The project implementation status report presented to auditors during the audit was only showing the project status report per each financial year and not as per 30 June 2018. This lead to the scrutiny and analysis as stated above in the Audit finding. However the Managementhas amended the Project Implementation Status so as to show the Project Implementation Status Report as at 30 June 2018 and not as per each Financial Year.	MATHEW K. TANUI- F.A.M KWANZA CONSTITUENC Y	RESPOND D AWAITIN CLEARAN E	G TING

# NATIONAL GOVERNMENT CONSTITUENCIES DEVELOPMENT FUND (NGCDF) -

# KWANZA CONSTITUENCY

. I I

# Reports and Financial Statements For the year ended June 30, 2019

Referen ce No. on the externa 1 audit Report	Issue / Observations from Auditor	Management comments	Focal Point person to resolve the issue (Name and designation)	Status: (Resolve d / Not Resolved )	Timefra me: (Put a date when you expect the issue to be resolved)
	ongoing and five hundred and twenty six (526) or 65.75% of				
	the total Projects valued at Kshs 254,318,658 were completed.				

