a tabling.

April 2 the April 2 the Champenson I the Champenson I vesser I the On Ivesser A the On Ivesser

REPUBLIC OF KENYA

07 11:1 2016





KENYA NATIONAL ASSEMBLY

ELEVENTH PARLIAMENT - FOURTH SESSION

THE BUDGET AND APPROPRIATIONS COMMITTEE REPORT ON THE ESTIMATES OF REVENUE AND EXPENDITURE FOR 2016/2017 AND THE MEDIUM TERM

JUNE 2016

PREFACE

Mr. Speaker, on behalf of the Members of the Budget and Appropriations Committee, and as required under Articles 204 and 221(5) of the Constitution, as well as sections 18(4) and 39(2) of the Public Finance Management Act 2012; it is with great pleasure that I present to this House the Committee's report on the 2016/17 Estimates of Revenue and Expenditure for the National Government, Parliament, Judiciary and the Equalization Fund submitted to the National Assembly by 30th April 2016 as required by law.

Mr. Speaker, this is the 6th annual budget to be prepared under the new Constitution order and the 4th under the current administration. Through the Constitution, the Public Finance Management Act, Standing Orders and subsidiary legislation; Parliament and in particular the National Assembly, has the unique responsibility of being the only organ vested with the authority to approve the National budget. In this regard, the National Assembly through the various Departmental Committees embarked on a thorough examination of the FY 2016/17 Budget Estimates of the Republic, with aim of promoting principles of public finance as indicated under Chapter Twelve of the Constitution.

Mandate of the Committee

Mr. Speaker, Article 221 (4 and 5) of the Constitution and the Public Finance Management Act, 2012 provide for the establishment of a Committee of the National Assembly whose main role is to take the lead in budgetary oversight by the National Assembly. In this regard, Standing Order 207 establishes the Budget and Appropriations Committee with specific mandates among which is to:

- Investigate, inquire into and report on all matters relating to coordination, control and monitoring of i. the national budget, and
- Discuss and review the estimates and make recommendations to the House. ii.

Mr. Speaker, the Budget and Appropriations Committee as currently constituted comprises of the following Honourable Members:

- Hon. Mutava Musyimi, M.P. 1.
- Hon. Mary Emaase, M.P 2.
- Hon. Phillip Rotino, M.P 3.
- Hon. Ababu Namwamba, E.G.H M.P 4.
- Hon. Benjamin Langat, M.P. 5.
- Hon. Edick Omondi Anyanga, M.P 6.
- Hon. (Dr.) Eseli Simiyu, M.P 7.
- Hon. Ferdinand Waititu, M.P 8.
- Hon. Jackson Kiptanui, M.P. 9.
- Hon. Jamleck Kamau, E.G.H M.P. 10.
- Hon. Mohamed Shidiye, M.P. 11.
- Hon. Moses Lessonet, M.P.
- 12. Hon. Moses Ole Sakuda, M.P. 13.

- Chairperson
- Vice Chairperson

- 14. Hon. Nelson Gaichuhie, M.P.
- 15. Hon. Richard Onyonka, M.P
- 16. Hon. Shakeel Shabbir, M.P
- 17. Hon. Yusuf Hassan Abdi, M.P
- 18. Hon. Abdikadir O. Ahmed, M.P
- 19. Hon. Abdulaziz Farah, M.P.
- 20. Hon. Abdullahi Diriye M.P
- 21. Hon. Ahmed .I. Abass, M.P
- 22. Hon. Alice Ng'ang'a, M.P.
- 23. Hon. Bady Bady Twalib, M.P
- 24. Hon. Ben Momanyi, M.P
- 25. Hon. Christopher Nakuleu, M.P
- 26. Hon. Christopher Omulele, M.P.
- 27. Hon. Daniel Nanok, M.P.
- 28. Hon. Denittah Ghati, M.P.
- 29. Hon. Dennis Kariuki, M.P.
- 30. Hon. Francis Njenga, M.P.
- 31. Hon. Gideon Ochanda, M.P.
- 32. Hon. James Gakuya, M.P.
- 33. Hon. James K. Bett, M.P
- 34. Hon. Jonathan Lelelit, M.P.
- 35. Hon. Jones Mlolwa, M.P.
- 36. Hon. Joseph Limo, M.P.
- 37. Hon. Kathuri Murungi, M.P
- 38. Hon. Kenneth Okoth , M.P
- 39. Hon. K.K Stephen Kinyanjui, M.P.
- 40. Hon. (Maj.) Marcus Muluvi, M.P
- 41. Hon. Moses Kuria, M.P
- 42. Hon. Muriuki Njagagua, M.P.
- 43. Hon. Nasra Ibrahim, M.P.
- 44. Hon. Njogu Barua, M.P
- 45. Hon. Patrick Ole Ntutu, M.P.
- 46. Hon. Peter Weru, M.P.
- 47. Hon. Priscilla Nyokabi, M.P.
- 48. Hon. (Dr.) Reginalda Wanyonyi, M.P.
- 49. Hon. Richard Tongi, M.P
- 50. Hon. Samuel Gichigi, M.P.
- 51. Hon. Tiyah Galgalo, M.P.

Examination of the Budget Estimates

Mr. Speaker, as required by the Constitution and the Public Finance Management Act, the budget estimates and related documents for the three arms of government namely, National Government, Parliament, and Judiciary were submitted to the National Assembly by 30th April 2015. The Budget and Appropriations Committee examined and discussed the Estimates and has made recommendations which are contained in this report. Once approved by the House, these recommendations will form the basis for appropriation.

Mr. Speaker, in reviewing the 2016/2017 Budget Estimates, the Committee held seven (7) Sittings which included *two meetings* with the National Treasury. In line with the Constitution, the Committee also held public hearings on the proposed budget estimates from the 22nd to the 24th of May, 2016, to ensure that not only are the wishes of the public reflected in the broad budgetary policy but also to facilitate openness and accountability on financial matters as required under Articles 201 and 221(5) of the Constitution. The budget public consultations were held in the following five (5) centers; *West Pokot, Meru, Kilifi, Kisii* and *Makueni* counties.

Mr. Speaker, as required by the Standing Orders, the Budget Proposals for each Ministry, Department and Agency were submitted to the various Departmental Committees under whose purview the MDAs fall; for further scrutiny and recommendations to the Budget and Appropriations Committee. Afterwards, the Budget and Appropriations Committee held productive deliberations with the chairpersons of the departmental Committees and received written submissions with recommendations which have been taken into account in this report.

Acknowledgements

Mr. Speaker, the Budget and Appropriations Committee is grateful to the Departmental Committees, Liaison Committee and all the Members of Parliament who participated in the process for their hard work and dedication in making sure that Parliament lives up to its budgetary oversight mandate. The reports of the Departmental Committees on the 2016/17 budget estimates are hereby tabled as an addendum to this report.

Mr. Speaker, I would also like to express my gratitude to members of the public who took time out of their busy schedules to participate in the budget consultations.

Lastly, the Committee is grateful to the Office of the Speaker, the Office of the Clerk of the National Assembly and the Parliamentary Budget Office for the unwavering support received as it discharged its mandate of reviewing the annual budget estimates.

Mr. Speaker,

It is therefore my pleasant undertaking, on behalf of the Budget and Appropriations Committee, to table this Report and recommend it to the House for adoption.

Signed

(

The Hon. Mutava Musyimi, M.P. Chairman, Budget & Appropriations Committee June, 2016

1.1 Legal basis for the Submission of the Budget Estimates

1) Mr. Speaker, the process of submission and approval of the Budget Estimates by the National Assembly is anchored in Article 221 of the Constitution, Section 38 of the Public Finance Management (PFM) Act, the PFM Regulations as well as the Standing Orders. In reviewing the Budget, the Committee considered these legal provisions to determine the extent to which they were adhered to in preparation of the Estimates. The committee identified that although attempts were made in order to comply with adherence of the law in some cases there was limited adherence. The key elements reviewed were the comprehensiveness of the estimates and related documents; information regarding the financing of the budget; and whether there was reliable, stakeholder consultation as well as adherence to recommendations by the National Assembly on the Budget Policy Statement and the previous year(s) budgets.

1.2. Compliance to the Budget Policy Statement, 2016

- 2) Mr. Speaker, broadly, the Budget Estimates as presented have complied to the provisions of the law. However, there are some issues of concern with regard to the extent of adherence which this Committee wishes to highlight. Firstly, the ceilings as approved in the Budget Policy Statement should form basis of the expenditure ceilings for 2016/17 and the Medium Term. However, some of these were not observed. Indeed, the memorandum by the Cabinet Secretary explaining resolutions adopted by the National Assembly indicates that some of the resolutions were not adopted.
- 3) Indeed, Mr. Speaker, the expenditures in the printed estimates are higher than that in the Budget Policy Statement by Kshs. 224.6 billion representing an 11 percent increase in total expenditure. Furthermore, the Consolidated Fund Services expenditures have been increased by Kshs. 35.2 billion, ministerial recurrent expenditure has been increased by Kshs. 39.3 billion, and development expenditure increased by Kshs. 150.2 billion.
- 4) Mr. Speaker, the Committee notes with concern that neither the National Government, nor the Judiciary or Parliament adhered to the Budget ceilings as contained in the Budget Policy Statement when preparing their Budget Estimates. Members of this House are aware that the resolution of the House on the BPS 2016 approved a total expenditure of Ksh 1,498.4 billion; this included Ksh 1,451.2 billion for the National Government, Ksh 29.4 billion for Parliament and Ksh 17.8 billion for the Judiciary. However, all the three arms of government did not abide by these ceilings when preparing their printed estimates. Thus there is a total net budget increase by Ksh 180.1 billion to Ksh 1,678.4 billion. This includes Ksh 175.7 billion for National Government, Ksh. 2.6 billion for Parliament and Ksh. 1.8 billion for Judiciary.
- 5) Mr. Speaker, the committee appreciates the National Treasury for availing to the National Assembly a list of development projects as requested earlier. However, going forward, a lot needs to be done to

ensure that the right base is established. The list provided is not comprehensive enough and it is difficult to differentiate between which projects are new and which ones are ongoing. Provision of more comprehensive information will facilitate further credibility in the budget by ensuring that there is transparency and accountability in the budget process.

6) Mr. Speaker, with regard to stakeholder consultation, the budget estimates as presented by all three arms of government did not include a report containing the views of the public. It is therefore not clear whether the public was consulted when the Estimates were being prepared as required by law.

EXPENDITURE FRAMEWORK UNDERPINNING THE 2016/17 BUDGET

1.3. Key highlights of the national budget

- 7) Mr. Speaker, the proposed expenditure estimates for 2016/17 amount to KSh. 2.27 trillion, up from Kshs. 2.09 trillion in 2015/16. This is equal to 30.8% the country's Gross Domestic Product. Other highlights include:
 - i. Targeted revenue collection for 2016/17 of Kshs. 1.5 trillion up from KSh.1.2 trillion targeted in 2015/16.
 - ii. Kshs. 310 billion for Consolidated Funds Services (interest payments, pensions, etc);
- iii. Recurrent expenditures amounting to Kshs. 858.1 billion
- iv. Development Expenditure amounting to Kshs. 817.9 billion;
- v. County Allocations amounting to Kshs. 284.8 billion.
- vi. The contingency fund amounting Kshs. 5 billion.
- vii. Equalization fund amounting Kshs. 6 billion.
- 8) Mr. Speaker, arising from the increased expenditure and the revenues highlighted above, the resulting budget deficit amounts to Kshs. 775.7 billion. This budget deficit is set to be funded through external grants amounting to Kshs. 72.6 billion, foreign financing amounting to Kshs.459.4 billion and domestic financing of Kshs. 243.7 billion (3.3% of GDP). Mr. Speaker, when compared to the fiscal framework of the BPS, the increments in expenditure will be largely financed from increments in borrowings and grants. The external borrowing is set to increase by Kshs.148.7 billion domestic borrowing by Kshs.58.9 billion and the external grants by Kshs. 12.8 billion.

FINANCING OF THE 2016/17 BUDGET ESTIMATES

Revenue Performance and Outlook

- 9) Mr. Speaker, in 2015/16 the National Government projected the total revenue to reach Kshs.1.295 trillion or Kshs. 1.184 trillion excluding Appropriation in Aid (AIA).
- 10) Mr. Speaker, a careful review of recent approved budget revenue estimates and end-of-period actual revenue, points to systematic overestimation of revenue. This is despite the fact that forecast errors should be lower if the growth of any given revenue component is stable. For the total revenues and through most of the revenue categories, the Government tended to overestimate revenue growth during budget approval by about 12 percentage points.
- 11) The concern here Mr. Speaker, is that when revenue eventually underperforms, the National Government is forced to either cut spending during the financial year through supplementary budgets or to ramp up domestic borrowing or external borrowing to cater for the difference. Over the four years reviewed, real revenue collections grew at a modest 14 percent while the Government believed that revenues would grow at 23 percent, invariably contributing to rising fiscal deficits and borrowing.
- **12)** Mr. Speaker, the Committee is concerned that the continuous overestimation of revenue contributes to rising expenditure pressures. This Mr. Speaker is unsustainable and points to a need to reduce government spending and have more realistic revenue forecasts.
- **13)** Mr. Speaker, the envisaged growth in ordinary revenue for 2016/17 will stand at 16.7 percent, compared to nominal growth in GDP of 12.6 percent. This implies that revenue is projected to grow faster than the economy. This phenomenon can only manifest itself if there are radical reform measures in revenue administration.
- 14) Mr. Speaker, as a result certain administrative efforts could be implemented to drive revenue growth in the medium term such as tax smoothing and a more concerted clamp down on tax cheating. Recent laws such as the Excise Duty Act and the VAT Act, clearly outlaw schemes designed to reduce tax liability of taxpayers. Other nascent measures include digitizing most revenue collection as well as curbing tax erosion from transfer pricing. This therefore implies that these measures must be adequately entrenched into all revenue collecting mechanisms or systems and must be properly implemented by all organizations in charge of revenue collection in order to achieve revenue sustainability.

1.2 Deficit Financing

- 15) Mr. Speaker, the government has highlighted that it intends to address debt sustainability issues by containing the overall fiscal deficit and putting emphasis on efficiency and effectiveness of public spending as well as enhanced revenue performance through broadening the tax base and improving revenue administration. The government borrowing plans are anchored on the approved 2016/17 Medium Term Debt Management Strategy.
- 16) However, Mr. Speaker, the country's continued fiscal expansion remains the greatest challenge to debt sustainability as we are forced to borrow to meet increasing expenditure demands. As such, despite commitments by the government to reduce the deficit levels over the medium term, this appears to be a moving target as the figures are continuously adjusted upwards. In the BPS 2016, the domestic borrowing for financial year 2016/17 was projected at Kshs.197.6 billion. However, in the proposed Estimates, the domestic debt is set to rise by Kshs.43.5 billion to Kshs. 241.1 billion. In light of the new developments of financing the new budget deficit, there is need for the Government to adhere to the Medium Term Debt Management Strategy 2016 as approved by Parliament.
- 17) Mr. Speaker, the level of deficit shows the direction of the country's fiscal policy. If the set targets are continuously flouted, then predictability of the budget is compromised and effectiveness of the country's deficit policies is diluted. In the proposed budget, the government is proposing to borrow approximately Kshs. 689.1 billion in the FY 2016/17 which is set to decrease to Kshs.522.2 billion in 2017/18 and Kshs. 481.3 billion in 2018/19. This is to bridge the budget deficit which is forecasted to grow to 9.3 percent, 6.4 percent, and 5.3 percent respectively in FY 2016/17, FY 2017/18 and FY2018/19.
- 18) Mr. Speaker, though current Debt Sustainability Analysis indicates that the level of debt in Kenya is generally sustainable at 48.5% against a threshold of 74%, it is important to underscore that the current debt level is slowly approaching the level set under the EAC convergence criteria of 50%. In addition, one of the Debt Sustainability Analysis indicators which is the ratio of debt service to revenue, is projected to go beyond the threshold of 30 percent over the period 2016/17. Indeed in 2017, this level is projected to bypass its limit by 4.7% on account of debt redemptions and interest costs that are expected to rise substantially in the Financial Year 2017/18. For this ratio to be within the laid limits, the Government must double its efforts of enhancing revenue mobilization.
- 19) Secondly, Mr. Speaker, the Committee is concerned that Kenya's public investment using borrowed funds has not yielded enough assets to warrant that borrowing. Over the period 2002/03- 2014/15, the allocation towards development grew by 29 times in nominal terms, with borrowing forming part of the development financing. However, the rate of completion of projects has been very low. As of June 2015, there were more than 1,000 projects which were classified as ongoing. The cost of completing these projects is estimated at Kshs.3 trillion. In a country where cost overruns in project implementation

is inevitable, it means the overall completion costs for these projects will eventually be more than Kshs.3 trillion.

20) Given that many development projects are donor financed Mr. Speaker, the Committee is concerned that the absorption capacity of donor financing is limited given the status of the various projects. As a result, the Committee urges caution with regard to obtaining additional donor financing and indeed recommends a slow down on uptake of debt to protect the country from debt repayments in the future which yielded insufficient returns to the economy.

ESTIMATES FOR THE EQUALIZATION FUND FOR 2016/17

- 21) Mr. Speaker, the Equalization Fund as established under Article 204 of the Constitution provides for annual separate appropriation of one half percent of all the revenue collected by the National Government each year, calculated on the basis of the most recent audited accounts. Appropriation under this Fund is towards basic but critical services such as water, roads, health facilities and electricity to marginalized areas, to the extent necessary to bring the quality of those services to the level generally enjoyed by the rest of the Nation.
- 22) Mr. Speaker, the proposed allocation for the FY 2016/17 is Kshs. 6 billion which together with an amount of Kshs.6.4 billion reflected as balance brought forward, brings the total Equalization Fund amount available for programmed projects across the 14 counties to Kshs.12.4 billion. Out of the total proposed allocation of Kshs. 12.4 billion, the Board's recurrent grant towards administrative services and operational activities is estimated at Kshs. 598.82 million while the remaining kshs. 11.801 billion is for development projects.
- 23) Mr. Speaker, the Committee notes with concern that over the last four fiscal years, all approved annual allocations for the purpose of the Fund have not been utilized despite continuous accumulation of financial resources into the fund. In 2016/17, some allocations have been made from the Fund targeting the 14 counties but it has since been established that some of the programmes identified are already ongoing. If this trend continues, the fund is not likely to create exclusive improvement in service provision and might not lead to the achievement of goals of the Equalization Fund as envisaged under the constitution.
- 24) Mr. Speaker, we also wish to point out that there is inordinate delay in the operationalization of the Equalization Fund which was partly attributed to lack of guidelines on the administration of the fund and implementation. It is recommended that proactive measures be put in place in order to avert further delays in the efficient and effective utilization of approved allocations as envisioned in the Constitution.
- 25) Finally, Mr. Speaker, it is further noted that Article 201 of the Constitution stipulates openness and accountability including public participation in financial matters. It is not clear whether the proposed

projects listed under respective counties have been subjected to public participation. This maybe important and necessary to avoid duplication especially where other MDAs or counties may have planned undertaking a similar project in the identified area.

26) Mr. Speaker, given that the allocations of the Fund have not been firmed up, the Committee resolved that it will engage the National Treasury with a view to finalizing the projects to be funded under the Equalization Fund.

Alignment with medium-term priorities and approved 2016 Budget Policy Statement (BPS)

27) Mr. Speaker, the Committee also reviewed the extent to which the Budget Policy Statement (BPS) guided the preparations of the Estimates. The BPS highlights major strategic priorities of the Government as contained in broader policy documents which guide the country's development Agenda. Section 25(8) of the Public Finance Management Act and PFM regulation 27 (4&5), indicates that once the Budget Policy Statement (BPS) has been adopted by Parliament, the resolution of the House shall serve as the basis of expenditure ceilings specified in the fiscal framework and that the ceiling of development expenditure as well as personnel emoluments shall be binding for the next two years. In addition, Mr. Speaker, Section 38 of the Public Finance Management Act requires the National Treasury to present a memorandum along with the Budget Estimates, explaining how the resolutions of the National Assembly have been taken into consideration.

Efficacy of capital budgeting framework

- 28) Mr. Speaker, the Committee also evaluated whether outlined interventions under the capital budget, meet the national development needs in a cost effective and timely manner. This includes projects whose benefits have been delayed or are taking too long to be implemented despite provisioning over the years.
- **29)** Mr. Speaker, the Committee is pleased to note that the 2016/17 proposed Development Vote provides for item allocations under respective Project Heads unlike before where only item allocation was indicated and it was unclear which project was being undertaken. This is a step in the right direction as far as project allocation is concerned. However, there is need for more fiscal information on the same.
- 30) Mr. Speaker, the Committee notes that the current project allocations are not matched with approved estimates for the previous financial year to determine if the current proposed allocations are justified and further, if such projects are under/over funded. This poses a concern on whether current approved allocations for the FY 2016/17 actually reconcile with ongoing projects or interventions and whether the proposed allocations have taken into account the past allocations. Project design and appraisal as well

as costing have in the past been a challenge as far as allocation and expected outcomes are concerned.

31) Mr. Speaker, a comparison of a sample of projects as submitted in the Budget Estimates with earlier project profiles from various documents reveals inconsistencies in terms of actual names of such projects as well as movement of project allocations between votes. These inconsistencies may affect project outcomes. For instance, in the case of some projects in the State Department of Infrastructure and Ministry of Foreign Affairs and International Trade, the initial objective changes from construction to rehabilitation, thus greatly affecting the outcome. In addition, Mr. Speaker, the implications of frequent transfer of projects between votes may also affect project administration, implementation and monitoring since it's not clear who is responsible for actual implementation. This has a negative impact on output and delivery time. Going forward, there is need for consistency and continuity for the budget to be effective.

Justification of the allocations for results

- 32) Mr. Speaker, the Committee also assessed whether the budget estimates provide a comprehensive, accurate and reliable account of the public finances. As indicated earlier, the Committee observes that the information provided is in some instances not comprehensive enough to justify the budgetary allocations. This includes information on status of projects as well as information on flouted BPS ceilings and recommendations. Furthermore, some policies such as those on debt and revenue have not been well articulated. Clarity and comprehensiveness of budget information is important to justify budgetary allocations and how these will contribute to the country's development agenda; thereby enabling this House to make informed recommendations on the budget.
- 33) Mr. Speaker, several countries, including Morocco and Rwanda, have realized that equitable development cannot be achieved without integrating women, the youth, marginalized groups, persons with disability and the older persons in all aspects of budgeting and public spending. For instance, in Morocco it was recognized that failure to integrate girls with special needs, they would not attend school. Kenya has equally made notable strides through the constitution by recognizing the rights of role of youth, women, and marginalized and vulnerable groups. Recent budgets are increasingly being oriented towards addressing equality and equity principles in the constitution. Resources have been dedicated through various programs for the youth (Youth Enterprise Fund), for persons with disability, orphans and older persons, and women (Uwezo Fund and Women Enterprise Fund). Free maternity health care is similarly targeted at women.
- 34) Mr. Speaker, even though Kenya has progressed greatly on gender issues following the 2010 Constitution, the country is still far in integrating gender specific issues during budgeting, implementation and monitoring. With core institutions such as the Gender Commission and the Ministry of Gender and the UN Women, Kenya should be ready to quickly integrate GRB in all its fiscal policy

and budget processes. Given recent progress in PBB, alongside ongoing social orientation of the budget in line with the Constitution, through a few more steps Kenya is primed to easily join Morocco and Rwanda in Africa in integrating the concept of Gender Responsive Budgeting in its programmes, budgets and financing. In this regard, it is suggested that future budgets include specific gender sensitive programmes, sub-programmes, and associated performance information.

35) Mr. Speaker, similarly, disaggregated information on resources, programmes and subprogrammes targeting persons with disability, youth, and vulnerable persons should also be included. Such information will aid in oversight of budgets and improve overall budgeting to achieve the highest developmental goals for the benefit of every Kenyan.

Quality of proposed management and monitoring of the Budget

36) Mr. Speaker, the Committee also reviewed the plans put in place to manage, execute and monitor commitments made in the 2016/17 budget. This is necessary due to past experiences of in year adjustments through revised estimates where annual approved spending plans are subjected to reallocations in tandem with expected outputs and targets, putting in question the realism of the budget as designed and executed. Indeed, the practice of subjecting the budget to various supplementary budgets within the year adversely affects the credibility of the budget.

Stakeholder consultations a) Public Hearings

37) Mr. Speaker, as required by the Constitution, the Budget and Appropriation Committee conducted public hearings of the 2016/17 Budget estimates on 23rd May 2016 in five (5) centers namely:

- i. Meru Town for the residents of Marsabit, Laikipia, Meru and Tharaka Nithi Counties.
- ii. Kapenguria Town- for the residents of West Pokot and Trans Nzoia Counties.
- iii. Mtito Andei Town-for residents of Machakos, Makueni and Taita Taveta Counties.
- iv. Kisii Town-for the residents of Kisii and Nyamira Counties.
- v. Malindi Town- For the residents of Kilifi, Lamu and Tana River Counties.
- 38) Mr. Speaker, the purpose of the public hearing was to inform the committee on areas of concern for the allocation of resources in the 2016/17 budget and the medium term and to provide policy options that will guide the prioritization and allocations of funds in the upcoming budgets.

- **39) Mr. Speaker,** the public engagements in the five (5) centers raised concerns on National Policy issues that tend to affect the large proportion of Kenyans across the country this includes:
 - Lack of public consultation in allocations of projects funded by the Equalization fund as some of the identified projects are National Government projects funded through various Ministries and hence the public requested for public hearing before projects funded through the Equalization fund is initiated.
 - That Makueni County with vast dry, semi- arid and undeveloped land is not considered by the National government in the Equalization Fund.
 - The public raised concerns with the dilapidated state of police stations, police houses, chief's office, Assistant Commissioners offices and Commissioners offices.
 - The public requested the National Government to undertake civic education on the Constitution so
 that they can understand its roles in the budget making process as well the functions undertaken
 by the two levels of government as spelt out in Schedule IV of the constitution.
 - The public expressed concern that the high connectivity fees charged by KPLC despite the government connection fees guideline of Ksh. 15,000.
 - The public informed the Committee that the mode of allocation, disbursement, identification and management of Cash Transfers are ineffective and therefore requested that the mode of identifications, disbursement and Management of the cash transfers system be reviewed by the government.
 - The members of the public noted the important work undertaken by the village elders in terms of security and settling disputes in various communities however they are not provide any stipend to boost their morale to enhance their productivity and also the allocation of risk allowance to assistant chiefs.
 - The public raised concerns that the current driving licenses for motorcyclists are bulky and not water proof and hence requested the government to design a better driving license for motorcyclists.
- 40) Mr. Speaker, the public hearing in each of the five centers proposed a number of projects to be financed in the 2016/17 budget and the medium term. These projects had been left out in the budget estimates for 2016/17 and were of great benefit to the region where the public hearing exercise was conducted.
- 41) Mr. Speaker, in Meru the public suggested the following projects that are of great benefit to the people in that region for consideration in the budget.
 - i. Upgrading of four (4) existing dams namely Kimitu dam, Thigita dam, Uria dam and Kianjuru dam so as to enhance sufficient water supply for both domestic use as well as for irrigation purposes.
 - ii. Fencing of the Meru national park by the Kenya Wildlife Service to reduce human-wildlife conflict.

- iii. Construction, rehabilitation and maintenance of major roads in the county.
- iv. Equipping of Meru level 5 Hospital with cancer screening equipment so as to improve the infrastructure for the main referral health facility for the upper –eastern region of the country.
- v. The residents of Tharaka Nithi County proposed that funding be provided for the Mugirirwa water project
- 42) Mr. Speaker, in Kapenguria, the public put forward the following important projects for consideration in the budget.
 - i. The development of Chesta Teachers Training College since it's the only teachers training college in West Pokot County.
 - ii. The development of Kacheliba water project in order to provide clean piped water for the resident of Kacheliba Constituency.
 - iii. Development of Mtelo water project to provide clean piped water for the residents of Kapenguria and Pokot South Sub-Counties.
 - iv. Construction of Kiapamayos-Sengelel Road
 - v. Establishment of Huduma Centre in Kapenguria in order to bring government services closer to the people.

43) Mr. Speaker, in Mtito Andei the public noted the following projects for consideration in the budget.

- i. Fencing of Tsavo East and Tsavo West national park by Kenya Wildlife Service to reduce human-wildlife conflict in the area.
- ii. Development of Mzima Spring Line 2 to provide water to the residents of Voi and Mtito Andei town.
- iii. Establishment of a Mango processing plant in Makueni since mangoes farming is a source of livelihood in the region.
- iv. Construction of key roads in the region that includes: Kibwezi-Kitu-Mwingi Road, Ikanga-Koneyi-Tausa-Ndome-Ghazi Road, Mtito Andei-Inongoni-Loitoktok Road and Kyambalasi –Kikima-Tawa Road.

44) Mr. Speaker, in Kisii, the public noted the following projects:

- i. Expansion of Suneka Airstrip runways.
- ii. Construction of Ibeno Medical Training College to increase health personnel in the region.
- iii. Construction of the proposed Nyaguta Institute of Technology to enhance technical skills for the youth.
- iv. Tarmarcking of Daraja Moja-Nyamataro Road.

45) Mr. Speaker, in Malindi the public noted the following projects to be funded in the budget.

- i. The Construction of Malindi-Tsavo East national park road so as to promote the tourism sector and the blue economy.
- ii. The expansion and upgrading of Malindi Airport into International Standards to provide direct international flight for tourists.
- iii. Rehabilitation of Garsen-Hola-Bura-Madogo-Garissa Road to connect the Coast region to North Eastern part of the country.
- iv. Expansion and rehabilitation of Malindi Mombasa Road
- v. Establishment of Technical Training Insitute (TTIs) in Kilifi, Lamu and Tana River Counties.
- vi. Construction of Sabaki-Malindi-Mombasa-Bahamoyo Bypass so as to divert heavy commercial vehicles from the town thereby reducing traffic and accident
- vii. Equipping of Malindi Hospital to improve health care in the region.

b) Departmental Committees

46) Mr. Speaker, I will now highlight the issues raised by the departmental Committees on the budget proposals of the various Ministries, Departments and Agencies under their purview.

1. Departmental Committee on Defence and International Relations

i) Policy Issues

- 47) Mr. Speaker, the committee observed that there appears to be a duplication of programmes under different state agencies. For instance in the Ministry of Foreign Affairs and International Trade, the international trade and investment promotion programme seems like a duplication of the roles of the Kenya Investment Authority which is mandated to promote investments as well as the Exports Promotions Council which promotes export worldwide. It is worth noting that the two Parastatals are not under the Ministry of Foreign Affairs and International Trade and receive policy direction from different ministries. There is need for harmonization of the same with a clear mandate to ensure justifiable resource allocations and proper output.
- **48)** Mr. Speaker, the objective of the Medium Term Expenditure Framework (MTEF) is to link planning and policy to allocation of resources in various spending agencies. Accordingly, every year, there is a medium term budget being approved alongside the budget for the financial year. It is noted however, that there is no consistency in resource allocation to some MDAs with the two outer years as approved in the Medium Term Expenditure Framework; for example, the Ministry of Foreign Affairs. Adherence to the relevant law and the recommended best international practice should be enforced to guide budgeting in the outer years.

- 49) Mr. Speaker, whereas inadequacy of funds has been highlighted as one of the challenges facing the MDAs in budget implementation; the report by the Auditor General points out wastage of resources by agencies in the course of budget implementation; highlighting fiduciary risks in the management of resources- funds are not properly accounted for, are not used for the intended purpose and do not represent value for money. It is also noted that ministries have been incurring pending bills at the end of the financial year and thereby affecting the implementation of the budget every year. The Ministries and Agencies should adhere to the accounting framework and should be rated on service delivery and accountability principle.
- 50) Mr. Speaker, the Programme Based Budget focuses on tying decisions on allocation of resources to expected outputs. Outputs are either goods or services delivered to the citizenry and they are prioritized based on the level of their expected impact to the society. An analysis of the outputs and targets of some MDAs in the 2016/2017 estimates does not find a correlation between resources allocated and the stated outputs/targets.
- 51) Mr. Speaker, the bulk of the budgetary allocation to Security agencies, notably Ministry of Defence and National Intelligence Service has remained classified and their expenditure is deemed recurrent even though in practice this is not the case. For instance the bulk of the allocation for the Ministry of Defence is 99% classified. However, during the visit by the Defence and foreign relations committee to various Military sites, it was noted that they were facilities which were lacking and were very essential. e.g. in Lamu, it was noted that the Hospital which takes care of soldiers in Somalia was ill equipped and required urgent budgetary support. It was also noted that the airstrip required a facelift to enable it have planes land at night amongst other equipments. It is important that these and similar issues are addressed through this budget.
- 52) Mr. Speaker, the Ministry of Foreign Affairs and International Trade operates with a budget allocation which is below their resource requirement. The Ministry therefore needs to reprioritize where to establish foreign missions and ensure that strategic places are prioritized in order to enable the country to attain its socio-economic development needs amidst the competing limited resources.
- 53) Mr. Speaker, the Ministry of Foreign and International Trade targets to sign Bilateral Trade Agreements (BTAs) However, the multilateral trading system under the WTO has eroded the impact of BTAs due to the principle of 'Most Favoured Nation' treatment .i.e. any concession or preferential treatment given by one member is accorded to all member states. The ministry needs to pursue policies which deepen economic integration within the continent and increase intra-Africa trade.

2. Departmental Committee on Energy, Communication and Information

i) Policy Issues

54) Mr. Speaker, according to the MTP 2 of the Vision 2030, the Konza Technology City was to have finalized access roads, telecommunications, water & sewerage connections and electricity by 2017. It

is noted that funding for drainage & sewerage and Konza Optic Fiber have not been included in the 2016/17 budget and hence this target may not be achieved.

- **55)** Mr. Speaker, the Committee notes that the proposal to have Government advertising consolidated under one agency especially in universities and County Governments which are purchasing huge spaces in the print media should be actualized for economies of scale.
- 56) Mr. Speaker, the Committee observed that the Postal Corporation of Kenya has continued to incur losses in operating 284 loss making outlets to the tune of 650 million per annum as a member of the Universal Postal Union. This obligation to meet social and economic objectives of the Kenyan citizens has affected the performance of the Corporation. The Universal Service Fund currently stands at Kshs. 2.7 billion with no withdrawals. The functions of the Postal Corporations of Kenya should be reviewed to reflect the current needs and technological changes.
- 57) Mr. Speaker, the Committee observed that Kenya has lost 100% of the Rwandan fuel export market and 30% of the Ugandan market to Tanzania due to diesel fuel adulteration. This is because of the difference in prices of diesel and kerosene in Kenya yet Tanzania has equal pricing for the two. The pricing is because of the difference in fuel taxes for diesel and kerosene. The Committee therefore proposes that the government should consider reviewing the taxes.

3. Departmental Committee on Administration and National Security

Policy Issues

i)

- 58) Mr. Speaker, the Committee proposed an audit to ascertain whether there is value for money in the Leasing programme for motor vehicles for the police and the National Administration given that the vehicles are fueled in specific outlets which are far apart particularly in far flung areas of North Eastern Region, North Rift among other areas.
- 59) Mr. Speaker, it was observed that in the 2013/2014 financial year, the Government allocated Kshs. 1.2 billion for rapid development of 2,000 police housing Units through the National Housing Corporation. In the 2014/2015 financial year, the funds were directed through the Ministry of Lands, Housing and Urban Development. This unclear mode of disbursement had seriously affected housing projects within the Service. There is need to have the money disbursed through the parent Ministry just like it is done for the Military, whose housing projects are being implemented through the Ministry of Defence.
- 60) Mr. Speaker, the Committee also noted that the police vetting programme has taken an inordinately longer time than was expected given the rate at which the Commission is working coupled with lack of resources. There is need for the National Police Service Commission to adopt a new vetting model that does not require face to face interviews with officers, apart from the cases where an officer is required to shed light on matters that are not clear. This will be cost effective and faster.

61) Mr. Speaker, the committee observed that the recurrent vote for the State Department for Coordination of National Government comprises 95% of total allocation leaving the development vote with only 5%. The imbalance in allocation had severely hampered strategic development interventions in the probation and prison service. Police and Prison officers have continued to live in pathetic conditions as a result of limited investment in prison service housing. Additional development allocation for the police and prison officers housing should be considered. Civil servants should also pay directly to the National Hospital Insurance Fund (NHIF) rather than disbursing the same through the State Department of Public Service and Youth Affairs.

ii) Financial Proposals

A. Proposed Reallocations

- 62) Mr. Speaker, the Committee proposes to reallocate Kshs. 50 million under 'Policing Services Programme' to 'Government Printing Services Programme' in State Department of Interior to facilitate the modernization of equipment.
- 63) Mr. Speaker, the Committee also proposes to reallocate Kshs. 100 million under 'Policing Services Programme' to 'Planning Policy Coordination and Support Services Programme' in the State Department of Interior. This will be for National Cohesion and Integration Commission to facilitate cohesion and integration activities ahead of the 2017 General elections.

B. Proposed Reductions

64) Mr. Speaker, the Committee proposes the following reductions:

- Reduce recurrent allocation under 'State House Affairs Programme' in Presidency by Kshs. 25 Million.
- **65)** Reduce recurrent allocation under 'Planning, Policy Coordination and Support Programme' in State Department of Interior' by Kshs. 100 million.

C. Proposed Increments

Mr. Speaker, the Committee proposes the following increments:

66) Increase recurrent allocation under 'General Administration, Planning and Support Services Programme' in Public Service Commission by Kshs. 25 million to facilitate payment for gratuity for the secretariat staff and pension scheme.

- 67) Increase recurrent allocation for Independent Policing Oversight Authority by Kshs. 80 million to facilitate decentralization of its services by establishing five regional offices.
- **68)** Increase recurrent allocation for National Police Service Commission by Kshs. 20 million to effectively provide oversight and monitor the process of recruitment of Police Constables as stipulated in article 246 of the Constitution and also strengthen its Secretariat.

4. Departmental committee on Transport, Public Works and Housing

69) Mr. Speaker, the committee recommended that a clear line of finance be provided for pertaining to programs falling under the State Department of Maritime Affairs. This will enhance transparency and effectiveness in the implementation of these projects as well as help in achieving its objectives of having Kenya as a maritime entity.

5. Departmental Committee on Agriculture, Livestock and Fisheries

i) Policy Issues

- **70)** Mr. Speaker, the Committee proposed the setting up of an intergovernmental institution that shall coordinate the various functions that are being concurrently undertaken by the two levels of government for instance extension services in the Ministry of Agriculture, Livestock and Fisheries, fertilizer subsidy programs and marketing of produce.
- 71) Mr. Speaker, the committee reiterated the need for the National Government to coordinate donor supported programmes in the counties by establishing a structured mechanism to implement donor funded programmes for functions that are devolved and provide counter-part funding where required ensuring successful completion of the said projects.
- 72) Mr. Speaker, the committee observed that there were uncompleted Economic Stimulus projects in every constituency and recommended that the National Government should complete the projects under the Ministry of Agriculture, Livestock Fisheries for them to serve the intended purposes.

ii) Financial Proposals

A. Proposed Reduction:

73) Mr. Speaker, the Committee proposes a reduction of Kshs. 350 million from the State Department for Agriculture under Crop Development and Management Programme meant for fertilizer subsidy.

B. Proposed Increment

74) Mr. Speaker, the Committee recommends an increment of Kshs 350 million to the State Department for Livestock under livestock resources management and development programme for Embryo Transfer Programme in the Agriculture Development Cooperation (ADC) Lanet Farm.

6. Departmental Committee on Lands

i) Policy Issues

75) Mr. Speaker, the Committee observed from the various submissions that information on settlement is still scarce particularly on the operations of the Settlement Fund. Further, the criteria of determining the squatters to be settled are a concern since the proposed list of schemes does not tally with the petitions and reports before the Committee. It was noted that settlement schemes that include Likiji in Laikipia County have been the committee's priority from the Budget Policy Statement Stage and therefore recommended for provision of the same.

ii) Financial Proposals

a. Proposed Increment

76) Mr. Speaker, the Committee proposes an increment to vote 1112 - Ministry of Lands & Physical Planning, by KSh. 200 million, of which KSh. 90 million is for the settling people in Lekiji farm in Laikipia (Land settlement program) and KSh. 110 Million for the construction of land registries in Kajiado West and Nyandarua west district, both under Land Policy and Planning Program.

b. Proposed reductions

77) Mr. Speaker, the Committee proposes a reduction of vote 2021 - National Land Commission, by KSh. 200 million from the National Land Information Management System Program to vote 1112 Ministry of Lands and Physical Planning (Land policy & Planning Program) for Lekiji farm settlement.

c. Proposed reallocations

78) Mr. Speaker, the Committee proposes the following reallocations:

 Reallocate KSh. 100 million under vote 2021 - National Land Commission, from National Land Information Management System Program, to the Land Dispute and Conflict Resolutions Program in the National Land Commission; Reallocate KSh. 300 million under vote 1112 - Ministry of Lands & Physical Planning, from Land Policy and Planning Program (Development planning and Land reform sub-program) to Land Policy and Planning Program (land settlement sub program and Physical Planning) to resettle people in Lekiji Farm in Laikipia County.

7. Departmental Committee on Environment and Natural Resources

i) Policy Issues

- 79) Mr. Speaker, the Committee observed with concern that there was over Kshs. 313 million short -fall in the salary requirements for the regional authorities (KVDA, LBDA, ENSDA, CDA, and ENNDA) and KWS with a salary shortfall of Kshs. 574 million. The employees of these SAGAS have gone for months without pay. The committee felt that this was likely to hinder the implementation of the development projects. The Committee further noted with concern, that the above agencies are greatly overstaffed, hence the deficit in salary requirement. Thus, unless remedial measures such as voluntary retrenchments are adopted, the problem will escalate.
- 80) Mr. Speaker, the committee noted that the water projects under the Equalization Fund have not been subjected to public participation. Furthermore, the Committee felt that the fund is being applied retroactively; a case in point being the Garissa Sewerage Project which is being funded under the Equalization Fund and yet the project started in 2005 before the Equalization fund came into effect in 2010. Indeed, the Committee noted a general lack of information on the status of the Fund and the projects thus funded.
- 81) Mr. Speaker, the Committee noted that Water for Schools project has an allocation of Kshs. 530 million which intends to supply water services in ASAL areas and the target for FY 2016/2017 is to provide 100 schools in ASAL areas with boreholes. The Committee recommended that the project should not be confined to ASAL areas only but should be implemented nationally as there are other needy schools which are not in the ASAL areas. The committee observed that due to the discrepancy in the revenue collected by the Ministry of Mining and that which is recorded by the National Treasury, there is need to enhance accountability and transparency in the reporting of revenue collected by Ministries and state agencies.

ii) Financial Proposals

- A. Proposed reallocations
- 82) Mr. Speaker, the Committee proposes the following reallocations:
 - Reallocate KSh. 1.4 billion under vote 1103 State Department for Water Services, from National Water Conservation & Pipeline Corporation (Water Resources Management program) to Water Services Boards under (Water Resources Management Program) for water harvesting and ground water exploitation. The water services boards include:

- Coastal water services boards KSh. 200 million
- Rift Valley water services boards KSh. 200 million
- ↓ Northern water services boards KSh. 200 million,
- ↓ Lake Victoria North water services boards KSh. 200 million
- Lake Victoria South water services boards KSh. 200 million
- Tana Athi water services boards, KSh. 200 million
- Tana water services boards KSh. 200 million
- Reallocate KSh. 80 million under vote 1191 Ministry of Mining, within Mineral Resource Development Program towards carrying out granite assessment in Vihiga, Western Kenya.

8. Departmental Committee on Labor and Social Welfare

i) Policy Issues

- 83) Mr. Speaker, the committee observed that there was no legal framework for implementation of social protection. Indeed, the current implementation strategy is operated by multiple circulars and ministerial directives thereby creating confusion and many loopholes.
- 84) Mr. Speaker, the Committee also noted that there is currently no impact assessment done with regard to the cash transfer programme and therefore the colossal sums of money so far disbursed cannot be justified. It is important to note that despite the National Assembly providing funds for the exercise in the financial year 2015/16 the ministry has failed to do so.

ii) Financial Proposals

A. Proposed Reallocations

85) Mr. Speaker, the Committee proposes the following reallocations:

- Reallocate Kshs. 251.7 million under 'Social Development and Children Services' in Vote 1185 to the following programmes:
 - Items 2210802 and 2210310 in Social Development Field Services Headquarters by Kshs. 131.7 million. This include Kshs. 50 million to facilitate social assistance programmes for the creation of a comprehensive legal framework for community development; and Kshs. 81.7 million to undertake an impact assessment survey on social assistance and prepare a report through public participation with a view of bringing efficiency in social assistance programmes.
 - Item 2630101 The Child Welfare Society of Kenya (CWSK) by Kshs. 120 million for children emergency response and rescue services

9. Departmental Committee on Justice and Legal Affairs

i) Policy Issues

86) Mr. Speaker, the Committee recommended that the IEBC seeks ways of carrying out at least two massive voter registration exercises before the next general election; probably in November/December of 2016 and the scheduled February/March 2017 voter registration.

ii) Financial Proposals

A. Proposed Reductions

87) Mr. Speaker, the Committee proposes the following reductions:

- Reduce recurrent allocation for 'Management of Electoral Process Programme' under Independent Electoral and Boundaries Commission (IEBC) by Kshs. 400 million. The reduction will be from the following:
 - Provision for legal fees under the Cost of Compliance and Litigation by Kshs. 200 million
 - Printing, Advertising and information supplies and services under the Voter Education by Kshs. 200 million

B. Proposed Increments

88) Mr. Speaker, the Committee proposes the following increments:

 Increase recurrent allocation for Governance, Legal Training and Constitutional Affairs Programme' under Office of the Attorney General and Department of Justice by Kshs. 300 million.

The increment is for the following:

- ↓ Kenya School of Law by Kshs. 120 million,
- ↓ Council of Legal Education by Kshs. 80 million
- ↓ Kenya Law Reform Commission by Kshs. 100 million.
- Increase recurrent allocation for Public Prosecution Services Programme under Office of the Director of Public Prosecution by Kshs. 100 million. The increment will be used as seed money for car loan and mortgage scheme.

10. Departmental Committee on Health

i) Policy Issues

89) Mr. Speaker, the committee observed that there was a major re-organization of sub-programs in the Ministry and this has resulted in significant increases and reductions in the allocation of overall expenditure of all programs. The Committee noted that these deviations often impact on actualization of policies and the concomitant resources as detailed in the Budget Policy Statement. Indeed, the Public Finance Management Act requires that the basis for the budget for any particular year is the Budget Policy Statement.

ii) Financial Proposals

A. Proposed Reductions

90) Mr. Speaker, the Committee proposes the following reductions:

- Reduce Kshs 200 million in Ministry of health under General Administration, Planning and Support Services Programme meant for the upgrade of health centers in slums.
- Reduce Kshs 250 million in Ministry of health under Health Policy Standards and Regulation Programme allocated to Social Health Insurance.

B. Proposed Increments

91) Mr. Speaker, the Committee proposes the following increments:

- Increase Kshs. 320 million in Ministry of health under Preventive, Promotive and RMNCAH programme of which Kshs. 200 million to operationalize the National Cancer Centre programme and Kshs. 120 million for Family Planning Maternal Child Health unit under the Reproductive Maternal Neonatal child and adolescent health sub-programme.
- Increase Kshs. 100 million in Ministry of Health under Health, Research and Development programme towards expansion of Kenya Medical Training Colleges.
- Increase Kshs. 30 million to the Emergency Interventions/relief project under the General Administration sub-programme

11. Departmental Committee on Education

i) Policy Issues

92) Mr. Speaker, the Committee highlighted the declaration of revenue by universities as an issue of concern. Often, the exact amount of revenue collected by these agencies remains scanty. In the same line, there is no formula that guides the allocation of resources to universities. The Ministry of Education and the Teachers Service Commission should develop the modalities of sharing the available resources especially in the Counties including offices and vehicles to minimize wastage.

ii) Financial Proposals

93) Mr. Speaker, the Committee proposes the following reductions:

- Reduce Kshs. 15.79 million in State Department for Education under the following programmes:
 - General Administration, Planning and Support Services by Kshs. 11,936,798
 - ↓ Primary Education by Kshs. 2,646,360
 - Secondary Education by Kshs. 1,127,970
 - ↓ Quality Assurance and Standards by Kshs. 86,985
- Reduce Kshs. 2.43 million in State Department for Science and Technology under the following programmes:
 - ↓ Technical, Vocational Education and Training by Kshs 491,000
 - General Administration Support and Planning by Kshs 1,369,570
 - Research, Science, Technology and Innovation by Kshs 316,050
 - ↓ University Education by Kshs 261,065
- Reduce Kshs. 1.54 million in Teachers Service Commission under General Administration Support and Planning Programme.
- Reduce Kshs. 260 million in the State Department for Science and Technology under the University Education Programme for the following universities:
 - Egerton University by Kshs. 50,000,000
 - Moi University by Kshs. 50,000,000
 - Maseno University by Kshs. 50,000,000
 - Kisii University by Kshs. 50,000,000
 - Technical University of Kenya by Kshs. 30,000,000
 - Technical University of Mombasa by Kshs. 30,000,000
- C. Proposed Increments
- 94) Mr. Speaker, the Committee proposes the following increments:

- Allocate Kshs. 260 million to the State Department for Science and Technology under the University Education Programme for the establishment of Turkana University College which will be a constituent college of Masinde Muliro University.
- Increase the allocation to the Add Kshs 19.8 million to the State Department for Science and Technology under Research, Science, Technology and Innovation Programme for Biosafety Appeals Board.

12. Departmental Committee on Finance, Planning and Trade

i) Financial Proposals

A. Proposed Reductions

95) Mr. Speaker, the Committee proposes a total reduction of Ksh. 3.8725 billion from the following votes:

Vote 1171: Ministry of Industry, Investment and Trade (KSh. 1.335 billion)

- Reduce capital allocation Kshs 1.335 billion under industrial development and investment programme in Vote 1171 from the following:
- Freeport and Industrial Parks by Kshs. 300 million
- Kenanie Leather Industrial Park by Kshs. 235 million
- Ease of Doing Business by Kshs. 250 million
- Athi River Textile by Kshs. 500 million
- Modernization of RIVATEX by kshs. 50 million

Vote 1181: Ministry of Tourism (KSh. 80 million)

- Reduce capital allocation Kshs. 80 million under Tourism Development and Promotion Programme from the following:
- Rehabilitation of Tsavo Ballroom by Kshs. 50 million
- Maragua Warehouse by Kshs. 30 million

Vote 1031/32: Ministry of Devolution and Planning (KSh. 657.2 million)

 Reduce KSh. 192 million of the proposed capital expenditure from the State Department of Devolution for Special Initiatives Programme under Model Street Family Rehabilitation Centre.

- Reduce KSh. 389 million of the proposed capital expenditure in the State Department of Planning from National Statistical Information Service programme under Kenya Statistical Programme for Results.
- Reduce KSh. 76.2 million of proposed recurrent expenditure for General Administration, Planning and Support Services under Headquarter Administrative Services.

Vote 1071: The National Treasury (KSh. 1.8003 billion)

- Reduce capital allocation Kshs. 436.9 million under General Administration, Planning and Support Services Programme from the following:
 - Rehabilitation and Expansion of Herufi Data Centre by Kshs. 220.7 million
 - Upgrading, Integration of Pension Management by Kshs. 31 million
 - Equity and subscriptions in International Financial Institutions by Kshs. 47.7 million
 - Establishment of secure and coordinated border control by Kshs. 17 million
 - Treasury-Bima-Herufi Security System car scanners, fire system, CCTV by Kshs.10.5 million
 - State Officers and Public Officers Car Loan Scheme Fund by Kshs. 100 million
 - Public Sector Accounting Standards Board by Kshs. 10 million
- Reduce capital allocation Kshs. 1,213.4 million under Public Financial Management Programme from the following:
 - Renewal of Oracle Licences, Annual support for IFMIS Applications and Hardware by Kshs.100 million
 - Levelopment, Implementation of IFMIS Academy & Oracle SOA Suite by Kshs.100 million
 - ↓ Installation, Operationalization of Data Recovery by Kshs. 456.4 million
 - Provision of Procure to Pay –System Integration for Parastatals by Kshs. 400 million
 - The National Sub-County Treasury Services by Kshs. 157 million
 - Reduce capital allocation Kshs. 150 million under Economic and Financial Policy
 Formulation & Management Programme from Professional capacity development for policy analysts

A. Proposed Increases (KSh. 3.8725 Billion)

96) Mr. Speaker, the Committee proposes an increment in MDAs totaling KSh. 3.8725 billion to be distributed as follows:

Vote 1171: Ministry of Industry, Investment and Trade (KSh. 1.180 billion)

- Increase KSh. 100 million to Industrial Development and Investment Programme for the following:
 - Numerical Machining Complex (NMC) by Kshs. 50 million for modernization and expansion of foundry plant and fabrication workshop.
 - Industrial Development and Investment by Kshs. 50 million for Revival of Kisumu Cotton Millers (KICOMI) textile factory in Kisumu
- Increase KSh. 980 million to Standards and Business Incubation Programme for the following:
 - Kenya Accreditation Service (KENAS) by Kshs. 20 million. Towards accreditation of motor vehicle inspection centre.
 - Kenya Industrial Research Development Institute (KIRDI by 160 million). Towards enhancement of research and development.
 - Kenya Anti-Counterfeit Agency by Kshs. 50 million to be used for acquisition of regional exhibits warehouses for seized goods.
 - Kenya Industrial Estates (KIE) by Kshs. 650 million for onward lending to the SMEs in manufacturing sector
 - Kenya Industrial Property Institute (KIPI)by Kshs.50 million towards digitization of intellectual property rights administration infrastructure
 - Constituency Industrial Development Centres (CIDCs)by Kshs.50 million for equipping of Constituency Industrial Development Centres
 - Increase KSh. 70 million to General Administration, Planning and Support Services Programme for Purchase of project vehicles at the Ministry headquarters
 - Increase KSh. 30 million to Cooperative Development and Management Programme for Sacco Societies Regulatory Authority (SASRA) towards development and implementation of risk based supervision framework.

Vote 1131/32: Ministry of Devolution and Planning (KSh. 1.5925 billion)

Increase **KSh. 1.5925 billion** to the State Department of Devolution for Lake Basin Development Authority (LBDA) towards payment for pending bills for construction a mall in Kisumu.

Vote 1181: Ministry of Tourism (KSh. 1.1 billion)

(

- Increase KSh. 800 million for Tourism Development and Promotion Programme for the following:
 - Tourism Finance Corporation by Kshs. 600 million for onward lending in line with the corporation's mandate
 - Ronald Ngala Utalii College by Kshs. 200 million for construction and civil works
- Increase KSh. 300 million to Trade Development and Promotion towards the construction of access road to Meru National Park.

RECOMMENDATIONS

97) Mr. Speaker, having considered the above matters, the Committee recommends as follows:

A. Financial Year 2016/17 Budgetary Allocation

That Ksh. 1.62 trillion be allocated to the Executive; Ksh. 28.4 billion to Parliament and Ksh. 19.02 billion to the Judiciary as expenditure for Financial Year 2016/17.

B. Policy prescriptions

- (i) Given the reorganization of the National Government, the National Treasury should ensure that this reorganization is reflected in the budget and that the key performance indicators correspond with their respective programmes
- (ii) In order to link policy, planning and budgeting, the Committee should ensure that the Budget Estimates mirror the resolutions in the Budget Policy Statement (BPS) as approved by this House. Any adjustments from the ceilings approved by Parliament should be based on a concrete decision by the National Treasury and the said decision be communicated to the National Assembly when presenting the Budget Estimates. This same concern was raised in the reports of the 2014/15 budget and the 2015/16 budget but it appears this was not taken seriously.
- (iii) The National Treasury should ensure that the monthly exchequer releases are on programme basis to facilitate proper monitoring and evaluation of projects as contained in the budget
- (iv) The Controller of Budget should compile an annual report on the status of key outputs aligned with outputs and key performance indicators as approved by Parliament
- (v) There is need to harmonize programmes across the various Ministries, Departments and Agencies to address the duplication of roles, reduce resource wastage and establish clear policy direction.
- (vi) The National Treasury should ensure that targets specified under the various MDAs are SMART, that is; specific, measurable, achievable, realistic and time bound. As it is, some targets in the budget are lacking in these key elements and as such, the resources allocated to them are not justifiable
- (vii) The National Government should ensure adherence to the Medium Term Expenditure Framework (MTEF) as approved in the budgets to ensure consistency in resource allocation to some MDAs with the two outer years as approved in the Medium Term Expenditure Framework; for example, the Ministry of Foreign Affairs.

- (viii) The National Government should ensure that the Programme Based Budget focuses on tying decisions on allocation of resources to expected outputs and that there is a clear correlation between resources allocated and the stated outputs/targets.
- (ix) Measures should be put in place to subject the expenditure of the Ministry of Defence and National Intelligence Service to proper scrutiny in order to ensure accountability in the use of public resources.
- (x) There is need to ensure that key projects such as the Konza Technology City received adequate funding to ensure that this target is achieved in line with Vision 2030.
- (xi) Government advertising should be consolidated under one agency to ensure economies of scale.
- (xii) The functions of the Postal Corporations of Kenya should be reviewed to reflect the current needs and technological changes.
- (xiii) The Government should review fuel taxes to address differences in prices of diesel and kerosene in Kenya.
- (xiv) An audit should be carried out to ascertain whether there is value for money in the Leasing programme for motor vehicles for the police and the National Administration given that the vehicles are fueled in specific outlets which are far apart particularly in far flung areas of North Eastern Region, North Rift among other areas.
- (xv) Funds for police housing Units should be disbursed through the parent Ministry to ensure continuity of the project
- (xvi) The National Police Service Commission should adopt a new vetting model that does not require face to face interviews with officers, apart from the cases where an officer is required to shed light on matters that are not clear. This will be cost effective and faster.
- (xvii) Additional development allocation for the police and prison officers housing should be considered. Civil servants should also pay directly to the National Hospital Insurance Fund (NHIF) rather than disbursing the same through the State Department of Public Service and Youth Affairs.
- (xviii) An intergovernmental institution should be set up that shall coordinate the various functions that are being concurrently undertaken by the two levels of government for instance extension services in the Ministry of Agriculture, Livestock and Fisheries, fertilizer subsidy programs and marketing of produce.
- (xix) The National Government should coordinate donor supported programmes in the counties by establishing a structured mechanism to implement donor funded programmes for functions that are

devolved and provide counter-part funding where required ensuring successful completion of the said projects.

(xx) The National Government should complete the projects under the Ministry of Agriculture, Livestock Fisheries for them to serve the intended purposes.

C. Increments

98) Mr. Speaker, the Committee proposes the following increments:

- (i) Increase recurrent allocation for 'Governance, Legal Training and Constitutional Affairs Programme' under State Law Office and Department of Justice by Kshs. 300 million. The increment is for the following:
 - ↓ Kenya School of Law by Kshs. 120 million for subsidization of tuition fees charged
 - Council of Legal Education by Kshs. 80 million for subsidization of examination fees charged
 - ↓ Kenya Law Reform Commission by Kshs. 100 million
- (ii) Increase recurrent allocation for Public Prosecution Services Programme under Office of the Director of Public Prosecution by Kshs. 100 million. The increment will be used as seed money for car loan and mortgage scheme.
- (iii) Increase recurrent allocation under 'General Administration, Planning and Support Services Programme' in Public Service Commission by Kshs. 25 million to facilitate payment for gratuity for the secretariat staff and pension scheme.
- (iv) Increase recurrent allocation for Independent Policing Oversight Authority by Kshs. 80 million to facilitate decentralization of its services by establishing five regional offices.
- (v) Increase recurrent allocation for National Police Service Commission by Kshs. 20 million to effectively provide oversight and monitor the process of recruitment of Police Constables as stipulated in article 246 of the Constitution and also strengthen its Secretariat.
- (vi) Increase Kshs. 320 million in Ministry of health under Preventive, Promotive and RMNCAH programme of which Kshs. 200 million to operationalize the National Cancer Centre programme and Kshs. 120 million for Family Planning Maternal Child Health unit under the Reproductive Maternal Neonatal child and adolescent health sub-programme.
- (vii) Increase Kshs. 100 million in Ministry of Health under Health, Research and Development programme towards expansion of Kenya Medical Training Colleges.

- (viii) Increase Kshs. 30 million to the Emergency Interventions/relief project under the General Administration sub-programme
- (ix) Allocate Kshs. 260 million to the State Department for University Education under the University Education Programme for the establishment of Turkana University College which will be a constituent college of Masinde Muliro University.
- (x) Add Kshs 19.8 million to the State Department for University Education under Research, Science, Technology and Innovation Programme for Biosafety Appeals Board.
- (xi) The Committee recommends an increment of Kshs 350 million to State Department for Livestock under livestock resources management and development programme for Embryo Transfer Programme in the Agriculture Development Cooperation (ADC) Lanet Farm
- (xii) Increase **KSh. 120 million** to Industrial Development and Investment Programme in the State Department for Investment and Industry for the following:
 - Numerical Machining Complex (NMC) by Kshs. 50 million for modernization and expansion of foundry plant and fabrication workshop.
 - Industrial Development and Investment by Kshs. 50 million for Revival of Kisumu Cotton Millers (KICOMI) textile factory in Kisumu
 - Kenya Accreditation Service (KENAS) by Kshs. 20 million for accreditation of motor vehicle inspection centre.

(xiii) Increase **KSh. 960 million** to Standards and Business Incubation Programme in the State Department for Investment and Industry for the following:

- Kenya Industrial Research Development Institute (KIRDI by 160 million). Towards enhancement of research and development.
- Kenya Anti-Counterfeit Agency by Kshs. 50 million to be used for acquisition of regional exhibits warehouses for seized goods.
- Kenya Industrial Estates (KIE) by Kshs. 650 million for onward lending to the SMEs in manufacturing sector
- Kenya Industrial Property Institute (KIPI)by Kshs. 50 million towards digitization of intellectual property rights administration infrastructure
- Constituency Industrial Development Centres (CIDCs) by Kshs. 50 million for equipping of Constituency Industrial Development Centres
- (xiv) Increase KSh. 70 million to General Administration, Planning and Support Services Programme in the State Department of Investment and Industry for Purchase of project vehicles at the Ministry headquarters
- (xv) Increase **KSh. 30 million** to State Department for Cooperatives under 'Cooperative Development and Management Programme' for Sacco Societies Regulatory Authority (SASRA) towards development and implementation of risk based supervision framework.

- (xvi) Increase KSh. 1.5925 billion to the State Department for Planning and Statistics for Lake Basin Development Authority (LBDA) towards payment for pending bills for construction a mall in Kisumu.
- (xvii) Increase KSh. 800 million for Tourism Development and Promotion Programme under the Ministry of Tourism for the following:
 - ↓ Tourism Finance Corporation by Kshs. 600 million for onward lending in line with the corporation's mandate
 - Ronald Ngala Utalii College by Kshs. 200 million for construction and civil works
- (xviii) Increase KSh. 300 million to Trade Development and Promotion under the Ministry of Tourism towards the construction of access road to Meru National Park
- (xix) Increase vote 1112 Ministry of Lands & Physical Planning, by KSh. 200 million, of which KSh. 90 million is for the settling people in Lekiji farm in Laikipia (Land settlement program) and KSh. 110 Million for the construction of land registries in Kajiado West and Nyandarua west district, both under Land Policy and Planning Program.
- (xx) Increase vote 1132 State Department for Sports Development by Kshs. 50 million under the Sports programme for development of Athletics training camp.
- (xxi) Increase vote 1133 State Department of Arts and Culture by Kshs. 130 million under culture programme for refurbishment of monuments including Tom Mboya memorial.

D. Reductions

99) Mr. Speaker, with respect to reductions, the Committee proposes the following:

- (i) Reduce recurrent allocation for 'Management of Electoral Process Programme' under Independent Electoral and Boundaries Commission (IEBC) by Kshs. 400 million. The reduction will be from the following:
 - Provision for legal fees under the Cost of Compliance and Litigation by Kshs. 200 million
 - Printing, Advertising and information supplies and services under the Voter Education by Kshs. 200 million
- (ii) Reduce recurrent allocation under 'State House Affairs Programme' in Presidency by Kshs. 25 Million.

- (iii) Reduce recurrent allocation under 'Planning, Policy Coordination and Support Programme' in State Department of Interior' by Kshs. 100 million.
- (iv)Reduce Kshs 200 million in Ministry of health under General Administration, Planning and Support Services Programme meant for the upgrade of health centers in slums.
- (v) Reduce Kshs 250 million in Ministry of health under Health Policy Standards and Regulation Programme allocated to Social Health Insurance.
- (vi)Reduce Kshs. 15.79 million in State Department for Basic Education under the following programmes:
 - General Administration, Planning and Support Services by Kshs. 11,936,798
 - Primary Education by Kshs. 2,646,360
 - Secondary Education by Kshs. 1,127,970
 - Quality Assurance and Standards by Kshs. 86,985
- (vii) Reduce Kshs. 491,000 in State Department for Vocational and Technical Training under the programme Technical, Vocational Education and Training
- (viii) Reduce Kshs. 1.94 million in State Department for University Education under the following programmes:
 - General Administration Support and Planning by Kshs 1,369,570
 - Research, Science, Technology and Innovation by Kshs 316,050
 - University Education by Kshs 261,065
- (ix)Reduce Kshs. 1.54 million in Teachers Service Commission under General Administration Support and Planning Programme.
- (x) Reduce Kshs. 260 million in the State Department for University Education under the University Education Programme for the following universities:
 - Egerton University by Kshs. 50,000,000
 - Moi University by Kshs. 50,000,000
 - Maseno University by Kshs. 50,000,000
 - Kisii University by Kshs. 50,000,000
 - Technical University of Kenya by Kshs. 30,000,000
 - Technical University of Mombasa by Kshs. 30,000,000
- (xi)Reduce Kshs. 350 million from the State Department for Agriculture under Crop Development and Management Programme meant for fertilizer subsidy.

- (xii) Reduce capital allocation Kshs 1.335 billion under industrial development and investment programme in State Department for Investment and Industry from the following:
 - Freeport and Industrial Parks by Kshs. 300 million
 - ↓ Kenanie Leather Industrial Park by Kshs. 235 million
 - ↓ Ease of Doing Business by Kshs. 250 million
 - ↓ Athi River Textile by Kshs. 500 million
 - ↓ Modernization of RIVATEX by kshs. 50 million
- (xiii) Reduce capital allocation in Ministry of Tourism, Kshs. 50 million under Tourism Development and Promotion Programme from the Rehabilitation of Tsavo Ballroom
- (xiv) Reduce capital allocation in State Department for Trade, Kshs. 30 million under Trade Development and Promotion Programme from the Maragua Warehouse.
- (xv) Reduce KSh. 192 million of the proposed capital expenditure from the State Department for Special Initiatives Programme under Model Street Family Rehabilitation Centre in the Ministry of Devolution and Planning
- (xvi) Reduce KSh. 389 million of the proposed capital expenditure in the State Department of Planning and Statistics from National Statistical Information Service programme under Kenya Statistical Programme for Results in the Ministry of Devolution and Planning.
- (xvii) Reduce KSh. 76.2 million of proposed recurrent expenditure from State Department for Devolution under General Administration, Planning and Support Services Programme for Headquarter Administrative Services in the Ministry of Devolution and Planning.
- (xviii) Reduce capital allocation Kshs. 436.9 million under General Administration, Planning and Support Services Programme in the National Treasury from the following:
 - Rehabilitation and Expansion of Herufi Data Centre by Kshs. 220.7 million
 - Upgrading, Integration of Pension Management by Kshs. 31 million
 - Equity and subscriptions in International Financial Institutions by Kshs. 47.7 million
 - Establishment of secure and coordinated border control by Kshs. 17 million
 - Treasury-Bima-Herufi Security System car scanners, fire system, CCTV by Kshs. 10.5 million
 - State Officers and Public Officers Car Loan Scheme Fund by Kshs. 100 million
 - Public Sector Accounting Standards Board by Kshs. 10 million

(xix) Reduce capital allocation Kshs. 1,213.4 million under Public Financial Management Programme in the National Treasury from the following:

- Renewal of Oracle Licences, Annual support for IFMIS Applications and Hardware by Kshs. 100 million
- Development, Implementation of IFMIS Academy & Oracle SOA Suite by Kshs.
 100 million
- Installation, Operationalization of Data Recovery by Kshs. 456.4 million
- Provision of Procure to Pay –System Integration for Parastatals by Kshs. 400 million
- The National Sub-County Treasury Services by Kshs. 157 million
- (xx) Reduce capital allocation Kshs. 150 million under Economic and Financial Policy Formulation & Management Programme from Professional capacity development for policy analysts in the National Treasury.
- (xxi) Reduce vote 2021 National Land Commission, by KSh. 200 million from the National Land Information Management System Program to vote 1112 Ministry of Lands and Physical Planning (Land policy & Planning Program) for Lekiji farm settlement.
- (x×ii) Reduce capital allocation for vote 1152 State Department for Energy under the power transmission and distribution programme (grants to Kenya power) by Kshs. 180 million

E. Re-allocations

Mr. Speaker, with respect to reallocations, the Committee proposes the following:

- (i) Reallocate Kshs. 50 million under 'Policing Services Programme' to 'Government Printing Services Programme' in State Department of Interior to facilitate the modernization of equipment.
- (ii) Reallocate Kshs. 100 million under 'Policing Services Programme' to 'Planning Policy Coordination and Support Services Programme' in the State Department of Interior. This will be for National Cohesion and Integration Commission to facilitate cohesion and integration activities ahead of the 2017 General elections.
- (iii) Reallocate Kshs. 251.7 million under 'General Administration Planning and Support Service Programme' in State Department of Labour to 'the following programmes:
 - Social Development and Children Services Programme' Kshs. 170 million. of which Ksh 50 million is for creating a comprehensive legal framework for social protection cash transfers programmes and Kshs 120 million as current grant to Child Welfare Society of Kenya (CWSK) for children emergency response and rescue services.

- National Social Safety Net Programme Kshs. 81.7 million. This will be for contracted professional services to undertake an impact assessment survey.
- (iv) Reallocate KSh. 100 million under vote 2021 National Land Commission, from National Land Information Management System Program, to the Land Dispute and Conflict Resolutions Program in the National Land Commission.
- (v) Reallocate KSh. 300 million under vote 1112 Ministry of Lands & Physical Planning, from Land Policy and Planning Program (Development planning and Land reform sub-program) to Land Policy and Planning Program (land settlement sub program and Physical Planning) to resettle people in Lekiji Farm in Laikipia County;
- (vi) Reallocate KSh. 1.4 billion from State Department for Water Services, National Water Conservation & Pipeline Corporation (Water Resources Management program) to Water Services Boards under (Water Resources Management Program) for water harvesting and ground water exploitation. The water services boards include:
 - Coastal water services boards KSh. 200 million
 - Rift Valley water services boards KSh. 200 million
 - Northern water services boards KSh. 200 million,
 - Lake Victoria North water services boards KSh. 200 million
 - Lake Victoria South water services boards KSh. 200 million
 - Tana Athi water services boards, KSh. 200 million
 - Tana water services boards KSh. 200 million
- (vii) Reallocate KSh. 80 million in Ministry of Mining from nationwide airbone Geo-physical survey in Mineral Resource Development Program to carrying out granite assessment in Vihiga, Western Kenya.

The Committee further recommends that this House resolves to:

- a) Approve the Report of the Budget and Appropriations Committee on the Budget Estimates for the National Government, the Judiciary and Parliament for the Financial Year 2016/2017;
- b) Approve a total budget of Ksh. 1,674,321,238,405 to meet the expenditure during the year ending 30th June 2017 in respect of the votes as attached in Schedule 1 and that this schedule forms basis for enactment of the Appropriation Act;
- c) Approve a total of Ksh. 6 billion for the Equalization Fund and that Schedule 2 forms the basis for the enactment of the Equalization Fund Appropriation Bill; and

d) Approve that the National Treasury allocates Kshs. 1 billion for projects identified during the Public Hearings in the various counties and that this be distributed in line with schedule 3.

(

- (

SCHEDULE 1: EXPENDITURE ESTIMATES FOR NATIONAL GOVERNMENT, PARLIAMENT, JUDICIARY AND EQUALIZATION FUND FOR 2016/17

. .

Vote	Programme	Printed E	stimates	BAC Reco	mmendations		Revised Estimates	
		Recurrent	Development	Recurrent	Development	Recurrent	Development	Total
1011 The	Total	7,968,324,669	481,340,000	(25,000,000)		7,943,324,669	481,340,000	8,424,664,669
Presidency	0702000 P2 Cabinet Affairs	1,738,042,805	109,000,000			1,738,042,805	109,000,000	1,847,042,805
	0703000 P3 Government Advisory Services	1,014,751,864	-			1,014,751,864	-	1,014,751,864
	0704000 P4 State House Affairs	3,051,340,000	311,020,000	(25,000,000)		3,026,340,000	311,020,000	3,337,360,000
	0734000 P.6 Deputy President Services	2,164,190,000	61,320,000			2,164,190,000	61,320,000	2,225,510,000
1021 State	Total	103,007,039,319	22,854,796,889	(100,000,000)	-	102,907,039,319	22,854,796,889	125,761,836,208
Department for Interior	0601000 P.1 Policing Services	78,116,044,959	12,306,700,000	(150,000,000)		77,966,044,959	12,306,700,000	90,272,744,959
	0602000 P.2 Planning, Policy Coordination and Support Service	18,658,053,467	8,868,600,000	-		18,658,053,467	8,868,600,000	27,526,653,467
	0603000 P3 Government Printing Services	706,550,000	128,200,000	50,000,000		756,550,000	128,200,000	884,750,000
	0605000 P.4 Population Management Services	5,469,315,727	1,551,296,889			5,469,315,727	1,551,296,889	7,020,612,616
	0624000 P.3 Betting Control, Licensing and Regulation Services	57,075,166	-			57,075,166	-	57,075,166
1023 State	Total	19,209,032,569	1,050,000,000	-		19,209,032,569	1,050,000,000	20,259,032,569
Department for Correctional	0604000 P1 Correctional services	18,940,161,054	1,034,700,000			18,940,161,054	1,034,700,000	19,974,861,054
Services	0623000 P.2 General Administration, Planning and Support Services	268,871,515	15,300,000			268,871,515	15,300,000	284,171,515
1034 State	Total	4,717,330,425	40,506,246,464		1,203,500,000	4,717,330,425	41,709,746,464	46,427,076,889
Department for Planning and Statistics	0706000 P1 : Economic Policy and National Planning	1,082,789,842	36,077,779,004			1,082,789,842	36,077,779,004	37,160,568,846
	0707000 P2 : National Statistical Information Services	1,833,333,297	1,464,520,660		(389,000,000)	1,833,333,297	1,075,520,660	2,908,853,957

Vote	Programme	Printed E	stimates	BAC Reco	mmendations		Revised Estimates	;
		Recurrent	Development	Recurrent	Development	Recurrent	Development	Total
	0708000 P3: Monitoring and Evaluation Services	52,987,395	111,996,800			52,987,395	111,996,800	164,984,195
	0709000 P4: General Administration Planning and Support Services	578,135,493	34,575,000			578,135,493	34,575,000	612,710,493
	0711000 P6: Gender & Youth Empowerment	125,150,000	375,000			125,150,000	375,000	125,525,000
	1013000 P.7 Integrated Regional Development	1,044,934,398	2,817,000,000		1,592,500,000	1,044,934,398	4,409,500,000	5,454,434,398
1032 State	Total	725,651,492	2,424,000,000	(76,200,000)		649,451,492	2,424,000,000	3,073,451,492
Department for Devolution	0712000 P7: Devolution Services	515,439,802	2,304,000,000			515,439,802	2,304,000,000	2,819,439,802
	0732000 P.3 General Administration, Planning and Support Services	210,211,690	120,000,000	(76,200,000)		134,011,690	120,000,000	254,011,690
1033 State	Total	1,405,811,247	5,303,345,330	-	(192,000,000)	1,405,811,247	5,111,345,330	6,517,156,577
Department for Special	0713000 P 8: Special Initiatives	697,197,686	192,000,000		(192,000,000)	697,197,686	-	697,197,686
Programmes	0733000 P.9 Accelerated ASAL Development	708,613,561	5,111,345,330			708,613,561	5,111,345,330	5,819,958,891
1041 Ministry of	Total	98,654,161,519	45,000,000			98,654,161,519	45,000,000	98,699,161,519
Defence	0801000 P.1: Defence	97,019,046,637	45,000,000			97,019,046,637	45,000,000	97,064,046,637
	0802000 P.2 Civil Aid	450,000,000	-			450,000,000	-	450,000,000
	0803000 P.3 General Administration, Planning and Support Services	1,185,114,882	-			1,185,114,882		1,185,114,882
1052 Ministry of	Total	17,206,235,947	3,000,000,000	-	-	17,206,235,947	3,000,000,000	20,206,235,947
Foreign Affairs	0714000 P.1 General Administration Planning and Support Services	4,783,349,188	234,000,000			4,783,349,188	234,000,000	5,017,349,188
	0715000 P.2 Foreign Relation and Diplomacy	12,422,886,759	2,766,000,000			12,422,886,759	2,766,000,000	15,188,886,759
1063 State	Total	58,795,601,201	8,395,219,512	(15,798,113)	-	58,779,803,088	8,395,219,512	67,175,022,600
Department for Basic Education	0501000 P.1 Primary Education	17,080,368,187	5,960,212,400	(2,646,360)		17,077,721,827	5,960,212,400	23,037,934,227
	0502000 P.2 Secondary Education	33,222,184,987	1,632,136,500	(1,127,970)		33,221,057,017	1,632,136,500	34,853,193,517

Vote	Programme	Printed E	stimates	BAC Reco	mmendations		Revised Estimates	
		Recurrent	Development	Recurrent	Development	Recurrent	Development	Total
	0503000 P.3 Quality Assurance and Standards	4,073,952,977	430,202,500	(86,985)		4,073,865,992	430,202,500	4,504,068,492
	0508000 P. 8 General Administration, Planning and Support Services	4,419,095,050	372,668,112	(11,936,798)		4,407,158,252	372,668,112	4,779,826,364
1064 State	Total	2,325,020,852	4,200,999,358	(491,000)	-	2,324,529,852	4,200,999,358	6,525,529,210
Department for Vocational & Technical	0508000 P. 8 General Administration, Planning and Support Services	50,000,000	-			50,000,000	-	50,000,000
Training	0505000 P.5 Technical Vocational Education and Training	2,275,020,852	4,095,999,358	(491,000)		2,274,529,852	4,095,999,358	6,370,529,210
	0507000 P.7 Youth Training and Development	-	105,000,000			-	105,000,000	105,000,000
1065 State	Total	60,569,604,318	10,944,095,026	82,829,363	(65,000,000)	60,652,433,681	10,879,095,026	71,531,528,707
Department for University Education	0508000 P. 8 General Administration, Planning and Support Services	700,223,620	-	(1,369,570)		698,854,050	-	698,854,050
	0504000 P.4 University Education	56,443,698,196	10,916,091,685	79,738,935	(80,000,000)	56,523,437,131	10,836,091,685	67,359,528,816
	0506000 P. 6 Research, Science, Technology and Innovation	3,425,682,502	28,003,341	4,459,998.0	15,000,000	3,430,142,500	43,003,341	3,473,145,841
1071 The National	Total	36,850,857,285	39,269,720,315	(110,000,000)	(1,690,300,000)	36,740,857,285	37,579,420,315	74,320,277,600
Treasury	0717000 P1 : General Administration Planning and Support Services	30,773,807,323	4,943,181,832	(100,000,000)	(326,900,000)	30,673,807,323	4,616,281,832	35,290,089,155
	0718000 P2: Public Financial Management	4,604,027,982	32,914,098,483	(10,000,000)	(1,213,400,000)	4,594,027,982	31,700,698,483	36,294,726,465
	0719000 P3: Economic and Financial Policy Formulation and Management	1,084,514,599	1,412,440,000		(150,000,000)	1,084,514,599	1,262,440,000	2,346,954,599
	0720000 P4: Market Competition	340,000,000	-			340,000,000	-	340,000,000
	0206000 P6 Government Clearing Services	48,507,381	-			48,507,381	-	48,507,381

 \frown

х і с і 43

Vote	Programme	Printed E	stimates	BAC Reco	mmendations		Revised Estimates	
		Recurrent	Development	Recurrent	Development	Recurrent	Development	Total
1081 Ministry of	Total	29,090,110,838	31,179,819,184	(100,000,000)	100,000,000	28,990,110,838	31,279,819,184	60,269,930,022
Health	0401000 P.1 Preventive, Promotive & RMNCAH	1,405,268,363	5,861,413,933	120,000,000	200,000,000	1,525,268,363	6,061,413,933	7,586,682,296
	0402000 P.2 National Referral & Specialized Services	16,546,311,082	7,032,021,896			16,546,311,082	7,032,021,896	23,578,332,978
	0403000 P.3 Health Research and Development	5,388,388,324	108,500,000		100,000,000	5,388,388,324	208,500,000	5,596,888,324
	0404000 P.4 General Administration, Planning & Support Services	5,700,575,283	10,139,883,355	(220,000,000)	(200,000,000)	5,480,575,283	9,939,883,355	15,420,458,638
	0405000 P.5 Health Policy, Standards and Regulations	49,567,786	8,038,000,000			49,567,786	8,038,000,000	8,087,567,786
1091 State	Total	29,039,085,190	147,711,782,851			29,039,085,190	147,711,782,851	176,750,868,041
Department of Infrastructure	0202000 P.2 Road Transport	29,039,085,190	147,711,782,851			29,039,085,190	147,711,782,851	176,750,868,041
1092 State	Total	5,780,740,412	175,806,596,000	-		5,780,740,412	175,806,596,000	181,587,336,412
Department for Transport	0201000 P.1 General Administration, Planning and Support Services	308,893,621	354,000,000			308,893,621	354,000,000	662,893,621
	0203000 P3 Rail Transport	248,310,000	156,285,000,000			248,310,000	156,285,000,000	156,533,310,000
	0204000 P4 Marine Transport	406,976,003	16,720,000,000			406,976,003	16,720,000,000	17,126,976,003
	0205000 P5 Air Transport	4,368,713,538	2,147,596,000			4,368,713,538	2,147,596,000	6,516,309,538
	0216000000 Road Safety	447,847,250	300,000,000			447,847,250	300,000,000	747,847,250
1093 State	Total	237,159,288	•			237,159,288		237,159,288
Department for Maritime Affairs	0204000 P4 Maritime & Shipping Services	237,159,288				237,159,288	-	237,159,288
1094 State	Total	862,299,444	19,289,020,000	-	-	862,299,444	19,289,020,000	20,151,319,444
Department for Housing & Urban Development	0102000 P.2 Housing Development and Human Settlement	485,420,915	7,270,100,000			485,420,915	7,270,100,000	7,755,520,915
	0105000 P 5 Urban and Metropolitan Development	288,450,780	12,018,920,000			288,450,780	12,018,920,000	12,307,370,780

. .

Vote	Programme	Printed E	stimates	BAC Reco	ommendations		Revised Estimates	
		Recurrent	Development	Recurrent	Development	Recurrent	Development	Total
	0106000 P 6 General Administration Planning and Support Services	88,427,749				88,427,749	-	88,427,749
1095 State	Total	897,187,546	2,047,000,000			897,187,546	2,047,000,000	2,944,187,546
Department for Public Works	0103000 P 3 Government Buildings	431,724,123	1,867,000,000			431,724,123	1,867,000,000	2,298,724,123
	0104000 P 4 Coastline Infrastructure and Pedestrian Access	77,103,859	180,000,000			77,103,859	180,000,000	257,103,859
	0106000 P 6 General Administration Planning and Support Services	388,359,564				388,359,564	-	388,359,564
1105 State	Total	2,979,114,030	4,246,619,731	-		2,979,114,030	4,246,619,731	7,225,733,761
Department for Environment	1010000 P.1 General Administration, Planning and Support Services	400,759,424	-			400,759,424	-	400,759,424
	1011000 P.2 Environment Management and Protection	1,508,273,152	3,145,619,731			1,508,273,152	3,145,619,731	4,653,892,883
	1012000 P.3 Meteorological Services	1,070,081,454	1,101,000,000			1,070,081,454	1,101,000,000	2,171,081,454
1106 State	Total	11,322,343,046	3,592,000,000			11,322,343,046	3,592,000,000	14,914,343,046
Department for Natural Resources	1011000 P.2 Natural Resources Management and Protection	11,322,343,046	3,592,000,000			11,322,343,046	3,592,000,000	14,914,343,046
1103 State	Total	3,624,591,649	39,606,072,000	-	-	3,624,591,649	39,606,072,000	43,230,663,649
Department for Water Services	1001000 P.2 General Administration, Planning and Support Services	560,191,031	56,000,000			560,191,031	56,000,000	616,191,031
	1004000 P.3 Water Resources Management	3,064,400,618	39,550,072,000		-	3,064,400,618	39,550,072,000	42,614,472,618
1104 State	Total	933,008,351	18,107,929,750	-		933,008,351	18,107,929,750	19,040,938,101
Department for Irrigation	1004000 P.3 Water Storage and Flood Control	-	5,830,000,000			-	5,830,000,000	5,830,000,000
	1014000 P.4 Irrigation and Land Reclamation	933,008,351	12,277,929,750			933,008,351	12,277,929,750	13,210,938,101
1112 Ministry of	Total	2,188,601,179	3,641,480,000		200,000,000	2,188,601,179	3,841,480,000	6,030,081,179

· .

· ·

45

Vote	Programme	Printed E	stimates	BAC Record	mmendations	_	Revised Estimates			
		Recurrent	Development	Recurrent	Development	Recurrent	Development	Total		
Lands and Physical Planning	0101000 P. 1 Land Policy and Planning	2,188,601,179	3,641,480,000		200,000,000	2,188,601,179	3,841,480,000	6,030,081,179		
1122 State	Total	909,425,207	22,313,000,000	-		909,425,207	22,313,000,000	23,222,425,207		
Department for Information Communications and Technology and Innovation	0207000 P1: General Administration Planning and Support Services	287,854,207	-			287,854,207	-	287,854,207		
	0210000 P4: ICT Infrastructure Development	128,184,795	22,313,000,000			128,184,795	22,313,000,000	22,441,184,795		
	0208040 SP 2.4 E- Government Services	493,386,205				493,386,205	-	493,386,205		
1123 State	Total	2,050,126,830	658,000,000	-		2,050,126,830	658,000,000	2,708,126,830		
Department for Broadcasting & Telecommunicati	0207000 P1: General Administration Planning and Support Services	287,854,207	-			287,854,207	-	287,854,207		
ons	0208000 P2: Information And Communication Services	1,554,822,623	428,000,000			1,554,822,623	428,000,000	1,982,822,623		
	0209000 P3: Mass Media Skills Development	207,450,000	230,000,000			207,450,000	230,000,000	437,450,000		
1132 State	Total	3,606,950,551	1,505,000,000		50,000,000	3,606,950,551	1,555,000,000	5,161,950,551		
Department for	0901000 P.1 Sports	3,025,610,315	1,505,000,000		50,000,000	3,025,610,315	1,555,000,000	4,580,610,315		
Sports Development	0905000 P.5 General Administration, Planning and Support Services	581,340,236	-			581,340,236		581,340,236		
1133 State	Total	2,651,046,449	856,000,000	-	130,000,000	2,651,046,449	986,000,000	3,637,046,449		
Department for	0902000 P.2 Culture	1,360,160,290	530,000,000		130,000,000	1,360,160,290	660,000,000	2,020,160,290		
Arts and Culture	0903000 P.3 The Arts	604,567,692	126,000,000			604,567,692	126,000,000	730,567,692		
	0904000 P.4 Library Services	636,318,467	200,000,000			636,318,467	200,000,000	836,318,467		
	0905000 P.5 General Administration, Planning and Support Services	50,000,000	-			50,000,000		50,000,000		
1152 State	Total	2,078,552,046	115,963,331,715	-	(180,000,000)	2,078,552,046	115,783,331,715	117,861,883,761		
Department for Energy	0211000 P 1 General Administration Planning and Support Services	321,820,594	131,836,986		/	321,820,594	131,836,986	453,657,580		

Vote	Programme		Estimates	BAC Rec	ommendations		93,261,994,729 94,059,813 898,000,000 1,060,297 4,208,400,000 4,299,551 4,208,400,000 4,299,551 4,208,400,000 4,299,551 12,678,265,821 21,264,342 888,000,000 3,445,041 10,861,165,821 16,690,353 929,100,000 1,128,947 11,742,135,480 13,632,073			
		Recurrent	Development	Recurrent	Development	Recurrent				
	0212000 P2 Power Generation	796,614,962	21,491,500,000			796,614,962		22,288,114,962		
	0213000 P3 Power Transmission and Distribution	797,818,604	93,441,994,729		(180,000,000)	797,818,604	93,261,994,729	94,059,813,333		
	0214000 P4 Alternative Energy Technologies	162,297,886	898,000,000			162,297,886	898,000,000	1,060,297,886		
1153 State	Total	91,151,598	4,208,400,000			91,151,598	4 208 400 000	4 200 EE4 E00		
Department for Petroleum	0215000 P5 Exploration and Distribution of Oil and Gas	91,151,598	4,208,400,000			91,151,598	the second se	4,299,551,598		
1161 State	Total	8,586,076,695	13,028,265,821	-	(350,000,000)	8,586,076,695	12 678 265 821	21 264 242 546		
Department for Agriculture.	0107000 P1: General Administration Planning and Support Services	2,557,041,724	888,000,000		(:::;:::;;:::;	2,557,041,724		3,445,041,724		
-	0108000 P2: Crop Development and Management	5,829,187,677	11,211,165,821		(350,000,000)	5,829,187,677	10,861,165,821	16,690,353,498		
	0109000 P3: Agribusiness and Information Management	199,847,294	929,100,000			199,847,294	929,100,000	1,128,947,294		
1162 State	Total	1,889,938,320	11,392,135,480		350,000,000	1,889,938,320	11 7/2 135 /00	12 622 072 000		
Department for Livestock.	0112000 P 6: Livestock Resources Management and Development	1,889,938,320	11,392,135,480		350,000,000	1,889,938,320	11,742,135,480	13,632,073,800		
1164 State	Total	1,653,196,791	2,530,000,000			1,653,196,791	2,530,000,000	4,183,196,791		
Department for Fisheries and the Blue Economy	0111000 P5: Fisheries Development and Management	1,653,196,791	2,530,000,000			1,653,196,791	2,530,000,000	4,183,196,791		
1172 State	Total	2,668,815,153	5,564,787,000		(185,000,000)	2,668,815,153	5,379,787,000	8,048,602,153		
Department for Investment and Industry	0301000 P.1 General Administration Planning and Support Services	542,731,229	303,600,000		70,000,000	542,731,229	373,600,000	916,331,229		
	0302000 P.2 Industrial Development and Investments	1,221,125,924	4,988,370,000		(1,185,000,000)	1,221,125,924	3,803,370,000	5,024,495,924		
	0303000 P.3 Standards	904,958,000	272,817,000		930,000,000	904,958,000	1,202,817,000	2,107,775,000		

 \frown

 \frown

.

Vote	Programme	Printed E	Estimates	BAC Reco	mmendations		Revised Estimates	
		Recurrent	Development	Recurrent	Development	Recurrent	Development	Total
	and Business Incubation				·			
1173 State	Total	3,120,950,523	500,000,000		30,000,000	3,120,950,523	530,000,000	3,650,950,523
Department for Cooperatives	0304000 P.4 Cooperative Development and Management	3,120,950,523	500,000,000		30,000,000	3,120,950,523	530,000,000	3,650,950,523
1174 State	Total	2,919,282,136	275,000,000	-	(30,000,000)	2,919,282,136	245,000,000	3,164,282,136
Department for Trade	0307000 P 3: Trade Development and Promotion	2,919,282,136	275,000,000		(30,000,000)	2,919,282,136	245,000,000	3,164,282,136
1183 State	Total	1,541,165,024	65,000,000	-	-	1,541,165,024	65,000,000	1,606,165,024
Department for East African Integration	0305000 P 1: East African Affairs and Regional Integration	1,541,165,024	65,000,000			1,541,165,024	65,000,000	1,606,165,024
1184 State	Total	1,553,543,257	477,200,000	(251,700,000)	-	1,301,843,257	477,200,000	1,779,043,257
Department for Labour	0906000 P 1: Promotion of the Best Labour Practice	427,290,036	66,000,000			427,290,036	66,000,000	493,290,036
	0907000 P 2: Manpower Development, Employment and Productivity Management	527,486,429	411,200,000			527,486,429	411,200,000	938,686,429
	0910000 P 5: General Administration Planning and Support Services	598,766,792		(251,700,000)		347,066,792		347,066,792
1185 State	Total	7,856,436,032	14,821,800,000	251,700,000	-	8,108,136,032	14,821,800,000	22,929,936,032
Department for Social Protection	0908000 P 3: Social Development and Children Services	2,842,792,355	850,800,000	251,700,000		3,094,492,355	850,800,000	3,945,292,355
	0909000 P 4: National Social Safety Net	4,963,643,677	13,967,000,000			4,963,643,677	13,967,000,000	18,930,643,677
	0910000 P 5: General Administration Planning and Support Services	50,000,000	4,000,000			50,000,000	4,000,000	54,000,000
1191 Ministry of	Total	697,364,217	3,890,321,429	-	-	697,364,217	3,890,321,429	4,587,685,646
Mining	1007000 P.1 General Administration Planning and Support Services	278,715,461	-			278,715,461	-	278,715,461

.

.

Vote	Programme		stimates	BAC Reco	mmendations		Revised Estimates	
		Recurrent	Development	Recurrent	Development	Recurrent		
	1008000 P.2 Resources	177,630,496	340,000,000			177,630,496	Development	Total
	Surveys and Remote					177,030,490	340,000,000	517,630,49
	Sensing							
	1009000 P.3. Mineral	241,018,260	3,550,321,429			241,018,260	2 550 004 400	
	Resources Management		, , , , , , , , , , , , , , , , , , , ,		-	241,010,200	3,550,321,429	3,791,339,689
1201 Ministry of	Total	2,354,228,209	3,992,000,000		1,050,000,000	2,354,228,209	5 0 40 000 000	
Tourism	0306000 P 2: Tourism	2,354,228,209	3,992,000,000		1,050,000,000		5,042,000,000	7,396,228,209
	Development and		-,,,,		1,000,000,000	2,354,228,209	5,042,000,000	7,396,228,209
	Promotion							
1211 State	Total	13,038,823,969	12,648,065,996			13,038,823,969	10.010.000.000	
Public Service and Youth Affairs	0710000 P 5: Public	5,450,449,288	1,736,156,048			1 1 1	12,648,065,996	25,686,889,965
	Service Transformation	, , , ,	.,,,,,,,,,,,,,,,,,,,,,,,,,,,,,,,,,,,,,,			5,450,449,288	1,736,156,048	7,186,605,336
	0711000 P6: Youth	7,583,074,851	10,911,909,948			7 500 074 054	10.011.000.010	
	Empowerment	1	10,011,000,010			7,583,074,851	10,911,909,948	18,494,984,799
	0709000 P4: General	5,299,830				5 000 000		
	Administration Planning	, ,				5,299,830	-	5,299,830
	and Support Services							
1212 State	Total	1,125,441,006	3,496,900,000			1,125,441,006	2 400 000 000	
Department for	0706000 P1 : Community	-	2,130,000,000			1,125,441,006	3,496,900,000	4,622,341,006
Gender	Development		_,,,,,,			-	2,130,000,000	2,130,000,000
	0711000 P6: Gender	1,125,441,006	1,366,900,000			1,125,441,006	4 000 000 000	
	Empowerment		,,,,			1,123,441,006	1,366,900,000	2,492,341,006
1252 State Law	Total	3,735,232,362	379,000,000	300,000,000		4,035,232,362	270 000 000	
Office and	0606000 P.1 Legal	1,611,039,117	9,000,000	,,		1,611,039,117	379,000,000	4,414,232,362
Department of	Services		0,000,000			1,011,039,117	9,000,000	1,620,039,117
Justice	0607000 P.2 Governance,	1,449,406,113	300,000,000	300,000,000		1,749,406,113	200,000,000	
	Legal Training and			000,000,000		1,749,400,113	300,000,000	2,049,406,113
	Constitutional Affairs							
	0609000 P. 4 General	674,787,132	70,000,000			674,787,132	70.000.000	711 707 100
	Administration, Planning					014,101,152	70,000,000	744,787,132
	and Support Services							
1271 Ethics and	Total	2,691,080,000	100,000,000	-		2,691,080,000	100 000 000	0 704 000 000
Anti-Corruption	0611000 P.1 Ethics and	2,691,080,000	100,000,000			2,691,080,000	100,000,000	2,791,080,000
Commission	Anti-Corruption					2,031,000,000	100,000,000	2,791,080,000
1281 National	Total	25,346,000,000	-			25,346,000,000		05.010.000.000
Intelligence	0804000 P.1 National	25,346,000,000	-		-	25,346,000,000		25,346,000,000
Service	Security Intelligence					20,040,000,000	-	25,346,000,000

C

 \sim

* ,

Vote	Programme	Printed E	Estimates	BAC Record	mmendations		Revised Estimates	
	5	Recurrent	Development	Recurrent	Development	Recurrent	Development	Total
1291 Office of the	Total	2,025,584,100	98,550,000	100,000,000		2,125,584,100	98,550,000	2,224,134,100
Director of Public	0612000 P.1 Public	2,025,584,100	98,550,000	100,000,000		2,125,584,100	98,550,000	2,224,134,100
Prosecutions	Prosecution Services							
1311 Office of the	Total	826,916,880				826,916,880		826,916,880
Registrar of Political Parties	0614000 P.1 Registration, Regulation and Funding of Political Parties	826,916,880	-			826,916,880	-	826,916,880
1321 Witness	Total	379,542,900	•			379,542,900	-	379,542,900
Protection Agency	0615000 P.1 Witness Protection	379,542,900	-			379,542,900	-	379,542,900
2011 Kenya	Total	428,785,600		•	-	428,785,600	-	428,785,600
National Commission on Human Rights	0616000 P 1: Protection and Promotion of Human Rights	428,785,600	-			428,785,600	-	428,785,600
2021 National	Total	1,334,548,504	300,000,000	100,000,000	(300,000,000)	1,434,548,504		1,434,548,504
Land Commission	0113000 P1: Land Administration and Management	156,404,226	3			156,404,226	-	156,404,226
	0114000 P2. General Administration, Planning and Support Services	1,095,244,269				1,095,244,269	-	1,095,244,269
	0115000 P3. Land Disputes and Conflict Resolutions	42,900,002	-	100,000,000		142,900,002	-	142,900,002
	0116000 P4. National Land Information Management System	40,000,007	300,000,000		(300,000,000)	40,000,007	-	40,000,007
2031 Independent	Total	18,965,800,000	765,209,700	(400,000,000)		18,565,800,000	765,209,700	19,331,009,700
Electoral and Boundaries Commission	0617000 P.1 : Management of Electoral Processes	18,965,800,000	765,209,700	(400,000,000)		18,565,800,000	765,209,700	19,331,009,700
2061 Commission	Total	355,781,774				355,781,774		355,781,774
on Revenue Allocation	0724000 P.1 Inter- Governmental Revenue and Financial Matters	355,781,774	-			355,781,774	-	355,781,774
2071 Public	Total	1,154,370,000	39,000,000	25,000,000		1,179,370,000	39,000,000	1,218,370,000
Service	0725000 P.1 General	858,361,963	39,000,000	25,000,000		883,361,963	39,000,000	922,361,963

.

.

Vote	Programme	Printed E	stimates	BAC Reco	mmendations		Revised Estimates	
		Recurrent	Development	Recurrent	Development	Recurrent	Development	Total
Commission	Administration, Planning				1			, otai
	and Support Services							
	0726000 P.2 Human	183,856,044	-			183,856,044	-	183,856,044
	Resource management							100,000,044
	and Development							
	0727000 P.3 Governance	112,151,993	1 <u>-</u>			112,151,993	-	112,151,993
	and National Values							112,101,000
2081 Salaries and	Total	533,040,000				533,040,000		533,040,000
Remuneration	0728000 P.1 Salaries and	533,040,000	-			533,040,000		533,040,000
Commission	Remuneration					000,010,000		555,040,000
	Management							
2091 Teachers	Total	193,993,888,900	100,000,000	(1,540,250)		193,992,348,650	100,000,000	194,092,348,650
Service	0509000 P.1 Teacher	187,874,006,553	-			187,874,006,553	100,000,000	187,874,006,553
Commission	Resource Management							107,074,000,000
	0510000 P.2 Governance	62,185,250	-			62,185,250	-	62,185,250
	and Standards					01,100,200		02,100,200
	0511000 P.3 General	6,057,697,097	100,000,000	(1,540,250)		6,056,156,847	100,000,000	6,156,156,847
	Administration, Planning					,,,,,,,,,,,,,,,,,,,,,,,,,,,,,,,,,,,,,,,		0,100,100,047
	and Support Services							
2101 National	Total	415,340,000		20,000,000		435,340,000		435,340,000
Police Service	0620000 P.1 National	415,340,000	-	20,000,000		435,340,000	-	435,340,000
Commission	Police Service Human			100 E.C.		,,		400,040,000
	Resource Management							
2111 Auditor	Total	4,182,880,000	224,000,000	-		4,182,880,000	224,000,000	4,406,880,000
General	0729000 P.1 Audit	4,182,880,000	224,000,000			4,182,880,000	224,000,000	4,406,880,000
	Services					,,,	,000,000	,,,,,,,,,,,,,,,,,,,,,,,,,,,,,,,,,,,,,,,
2121 Controller of	Total	561,269,850		-	-	561,269,850		561,269,850
Budget	0730000 P.1 Control and	561,269,850				561,269,850	-	561,269,850
	Management of Public							001,200,000
	finances							
2131 Commission	Total	468,632,000				468,632,000		468,632,000
on Administrative	0731000 P.1 Promotion of	468,632,000	-			468,632,000	-	468,632,000
Justice	Administrative Justice							100,002,000
2141 National	Total	416,270,878				416,270,878		416,270,878
Gender and	0621000 P 1: Promotion	416,270,878	-			416,270,878		416,270,878
Equality	of Gender Equality and					54 65		
Commission	Freedom from						_	

 \bigcirc

Vote	Programme	Printed E	stimates	BAC Reco	mmendations		Revised Estimates	5
		Recurrent	Development	Recurrent	Development	Recurrent	Development	Total
	Discrimination			19 (B)				
2151 Independent	Total	411,338,899		80,000,000		491,338,899		491,338,899
Policing Oversight Authority	0622000 P.1 Policing Oversight Services	411,338,899	-	80,000,000		491,338,899	-	491,338,899
Sub - Total		817,007,728,476	803,894,049,551	(121,200,000)	121,200,000	816,886,528,476	804,015,249,551	1,620,901,778,027
Sub- Total Parliament		1.9.		-	•	, , , , , , , , , , , , , , , , , , , ,		28,400,000,000
2051 Judicial	Total	711,000,000	1,000,000,000	-		711,000,000	1,000,000,000	1,711,000,000
Service Commission	0619000 P.1 General Administration, Planning and Support Services	711,000,000	1,000,000,000			711,000,000	1,000,000,000	1,711,000,000
1261 The	Total	12,859,460,378	4,449,000,000			12,859,460,378	4,449,000,000	17,308,460,378
Judiciary	0723000 P.1 Dispensation of Justice	12,859,460,378	4,449,000,000			12,859,460,378	4,449,000,000	17,308,460,378
Sub- Total		13,570,460,378	5,449,000,000	•	-	13,570,460,378	5,449,000,000	19,019,460,378
Equalization Fund	Total		6,000,000,000	•		-	6,000,000,000	6,000,000,000
Grand Total				(121,200,000)	121,200,000	830,456,988,854	815,464,249,551	1,674,321,238,405

. . .

SCHEDULE 2: EXPENDITURE ESTIMATES FROM THE EQUALIZATION FUND

County/Programme	Amount (Ksh)
1. Garissa	783,480,000
2. Isiolo	746,900,000
3. Kilifi	763,500,000
4. Kwale	795,300,000
5. Lamu	722,200,000
6. Mandera	967,600,000
7. Marsabit	886,200,000
8. Narok	809,500,000
9. Samburu	869,700,000
10. Tana River	859,000,000
11. Turkana	1,050,200,000
12. Taita Taveta	751,700,000
13. Wajir	929,800,000
14. West Pokot	866,100,000
Fund's Administrative Expenditure	598,820,000
Total	12,400,000,000

(

1 (

Counties		Allocations (Ksh)	Projects to be funded
1. Meru		30,303,030	Roads
2. Marsabit		30,303,030	Water
3. Laikipia		30,303,030	Water
4. Bomet		30,303,030	Water
5. Tharaka Nithi		30,303,030	Water
6. West Pokot		30,303,030	Roads
7. Trans Nzoia		30,303,030	Roads
8. Taita Taveta		30,303,030	Water
9. Machakos		30,303,030	Water
10. Makueni		30,303,030	Water
11. Lamu		30,303,030	Roads
12. Kilifi		30,303,030	Roads
13. Tana River		30,303,030	Roads
14. Kisii		30,303,030	Water/Health
15. Nyamira		30,303,030	Water
16. Elgeyo Marakwet		30,303,030	Water
17. Turkana		30,303,030	Water
18. Busia		30,303,030	Roads
19. Siaya		30,303,030	Roads
20. Baringo		30,303,030	Water
21. Mandera		30,303,030	Water
22. Nandi		30,303,030	Roads
23. Muranga		30,303,030	Roads
24. Kajiado		30,303,030	Roads
25. Kirinyaga		30,303,030	Roads
26. Kiambu		30,303,030	Roads
27. Migori		30,303,030	Roads
28. Kericho		30,303,030	Roads
29. Vihiga		30,303,030	Roads
30. Nairobi	Embakasi South	30,303,030	Roads
	Embakasi North	30,303,030	Roads
	Dagoretti	30,303,030	Roads
	Kamkunji	30,303,030	Roads
Total		1,000,000,000	

SCHEDULE 3: EXPENDITURE FOR PROJECTS IDENTIFIED THROUGH PUBLIC HEARINGS

Minutes of the 9th Sitting of the Budget and Appropriations Committee (BAC) Held on Tuesday, 7st June , 2016 at 10:00 am Mini- Chambers, County Hall

Present

- 1. Hon. MutavaMusyimi, M.P-
- 2. Hon. Mary Emaase, M.P-
- 3. Hon. James Gakuya, M.P.
- 4. Hon. Njogu Barua, M.P
- 5. Hon. Richard Tongi, M.P
- 6. Hon. Phillip Rotino, M.P
- 7. Hon. Jamleck Kamau, M.P.
- 8. Hon. Mohamed Shidiye, M.P.
- 9. Hon. Jackson Kiptanui, M.P.
- 10.Hon. Christopher Omulele, M.P.
- 11.Hon. Francis Njenga, M.P.
- 12.Hon. Gideon Ochanda, M.P.
- 13.Hon. Kathuri Murungi, M.P
- 14.Hon. K.K Stephen Kinyanjui, M.P.
- 15.Hon. Muriuki Njagagua, M.P.
- 16.Hon. Ababu Namwamba, EGH, M.P
- 17.Hon. Moses Ole Sakuda, M.P.
- 18.Hon. Yusuf Hassan, M.P
- 19.Hon. James K. Bett, M.P
- 20.Hon. Kenneth Okoth, M.P
- 21.Hon. Samuel Gichigi, M.P
- 22.Hon. Shakeel Shabbir, M.P
- 23.Hon. Moses Lessonet, M.P.
- 24.Hon. Abdullahi DiriyeM.P
- 25.Hon. Ahmed.I. Abass,EGH,M.P
- 26.Hon. Jones Mlolwa, M.P.
- 27.Hon. Tiyah Galgalo, M.P.
- 28.Hon. Abdulaziz Farah, M.P.
- 29.Hon. Abdikadir O. Ahmed, M.P
- 30.Hon. Ben Momanyi, M.P
- 31.Hon. Christopher Nakuleu, M.P

Chairperson Vice Chairperson

- 32. Hon. Daniel Nanok, M.P.
- 33.Hon. Nasra Ibrahim, M.P.
- 34. Hon. Patrick Ole Ntutu, M.P.
- 35.Hon. Joseph Limo, M.P.
- 36.Hon. Richard Onyonka, M.P

ABSENT

- 1. Hon. Nelson Gaichuhie, M.P.
- 2. Hon. (Maj.) Marcus Muluvi, M.P
- 3. Hon. Benjamin Langat, M.P.
- 4. Hon. Alice Ng'ang'a, M.P.
- 5. Hon. Peter Weru, M.P.
- 6. Hon. Jonathan Lelelit, M.P.
- 7. Hon. (Dr.) Reginalda Wanyonyi, M.P.
- 8. Hon. Bady BadyTwalib, M.P
- 9. Hon. DenittahGhati, M.P.
- 10.Hon. Dennis Kariuki, M.P.
- 11.Hon. Edick Omondi Anyanga, M.P
- 12.Hon. Moses Kuria, M.P
- 13.Hon. Priscilla Nyokabi, M.P.
- 14.Hon. Ferdinand Waititu, M.P
- 15.Hon. (Dr.) EseliSimiyu, M.P.

Budget committee secretariat in attendance

- 1. Ms. Lucy Makara
- 2. Mr. Robert Nyaga
- 3. Mr. Frederick Muthengi
- 4. Mr. Abdinasir Moge
- 5. Mr. Damson Kachumbo
- 6. Ms. Millicent Ojimbo
- 7. Mr. Benjamin Ngimor
- 8. Mr. James Chacha

AGENDA

- 1. Preliminaries
- 2. Confirmation of the minutes of the previous meetings
- 3. Matters arising
- 4. Agenda

Consideration of reports from the public hearings Adoption of the draft report

5. Any Other Business

MIN BAC/09/2016/01: Preliminaries

The chair called the meeting to order at 10:30 am and led with a word of prayer.

MIN BAC/09/2016/02: confirmation of minutes

The committee confirmed 8 sets of minutes held

- i. 1st Set of minutes held on 3rd May 2016
- ^{ii.} 2nd Set of minutes held on 3rd May 2016
- iii. 3rd Set of minutes held on 10th May 2016
- iv. 4th Set of minutes held on 25th May 2016
- v. 5th Set of minutes held on 30th May 2016
- vi. 6th Set of minutes held on 31st May 216
- vii. 7th Set of minutes held on 31st May 2016
- viii. 8th Set of minutes held on 7th June 2016.

MIN BAC/09/2016/03: matters arising

The committee discussed on how to best to oversight the Parliamentary Service Commission. The committee agreed that the Commission be invited for them to shed more light on the expenditures with 2015/16 as a base line.

The chair, Departmental Committee on Health presented some amendments to earlier report presented when the BAC was meeting the Chairs from Various Departmental Committees. The committee reinstated the kshs.45 million that was erroneously reduced from emergency. This effectively reduces the overall allocation to the Ministry of Health by kshs 450 million and reallocates the savings as follows;

- i. Increase the allocation to preventive, promotive and RMNCAH programme by KSh 320 million.
- ii. Increase research and development programme by Kshs 100 million
- iii. Increase by KSh 30 million to emergency and interventions / relief projects under general administration sub program.

MIN BAC/09/2016/05: Agenda

1. Consideration of reports from the Public Hearings

The committee divided the Kshs.1 billion equally between 33 counties with Nairobi divided into 4 counties. The allocations were made to the following sectors in the respective counties

sector

MARSBIT	water	
Meru-	road	
Laikipia	water	
Tharaka- Nithi	water	
Transzoia-nzoia	roads	
West pokot		
Machakoswater		
Makueni	water	
Taita taveta		
Kisii—water/health (nyatieko water project, IBENO KMTC),		
nyamirawater		
Lamuroads,		
Tanariverroads		
kilifiroads		
Elgeyo marakwetwater		
Turkana water		
Busia—	roads	
Siaya-	roads	
Baringo—	water	
Mandera—	water	
Nandi	roads	

Muranga—	roads	
Kajiado	roads	
Kirinyaga—	roads	
Kiambu—	roads	
Migori	roads	
Kericho	roads	
Vihiga	roads	
Bometwater		
Embakasi southroads		
Dagoretiroads		
Embakasi northroads		
Kamakunjiroads		

MIN BAC/09/2016/06: Adoption of the Draft Report

After deliberations and going through the report clause by clause, the Committee adopted the report.

MIN BAC/09/2016/07: Any Other Business

(

There been no any other business the chair adjourned the meeting at 12:20 pm.

Signed Chairperson 7.6.16 Date

MINUTES OF THE 8TH SITTING OF THE BUDGET AND APPROPRIATIONS COMMITTEE (BAC) HELD ON MONDAY, 6TH JUNE, 2016 AT 10:00 AM MINI- CHAMBERS, COUNTY HALL

Present

1. Hon. MutavaMusyimi, M.P-

2. Hon. Mary Emaase, M.P-

3. Hon. (Dr.) Eseli Simiyu, M.P.

4. Hon. James Gakuya, M.P.

5. Hon. Njogu Barua, M.P

6. Hon. Richard Tongi, M.P

7. Hon. Phillip Rotino, M.P

8. Hon. Jackson Kiptanui, M.P.

9. Hon. Christopher Omulele, M.P.

10.Hon. Francis Njenga, M.P.

11.Hon. Gideon Ochanda, M.P.

12.Hon. Kathuri Murungi, M.P

13.Hon. K.K Stephen Kinyanjui, M.P.

14.Hon. Muriuki Njagagua, M.P.

15.Hon. Ababu Namwamba, EGH, M.P

16.Hon. Benjamin Langat, M.P.

17.Hon. Moses Ole Sakuda, M.P.

18. Hon. James K. Bett, M.P

19.Hon. Jonathan Lelelit, M.P.

20.Hon. Samuel Gichigi, M.P

21.Hon. Ahmed.I. Abass,EGH,M.P

22.Hon. Abdikadir O. Ahmed, M.P

23.Hon. (Dr.) Reginalda Wanyonyi, M.P.

24.Hon. Tiyah Galgalo, M.P.

25.Hon. Abdulaziz Farah, M.P.

26.Hon. Nasra Ibrahim, M.P.

27.Hon. Shakeel Shabbir, M.P

28.Hon. Moses Lessonet, M.P.

Chairperson Vice Chairperson

- 29.Hon. Richard Onyonka, M.P
- 30.Hon. Daniel Nanok, M.P.
- 31.Hon. Christopher Nakuleu, M.P
- 32.Hon. Jones Mlolwa, M.P.
- 33.Hon. Joseph Limo, M.P.
- 34.Hon. (Maj.) Marcus Muluvi, M.P
- 35.Hon. Ben Momanyi, M.P

ABSENT

- 1. Hon. Nelson Gaichuhie, M.P.
- 2. Hon. Abdullahi DiriyeM.P
- 3. Hon. Peter Weru, M.P.
- 4. Hon. Bady BadyTwalib, M.P
- 5. Hon. Denittah Ghati, M.P.
- 6. Hon. Dennis Kariuki, M.P.
- 7. Hon. Edick Omondi Anyanga, M.P
- 8. Hon. Jamleck Kamau, M.P.
- 9. Hon. Mohamed Shidiye, M.P.
- 10.Hon. Patrick Ole Ntutu, M.P.
- 11.Hon. Priscilla Nyokabi, M.P.
- 12.Hon. Ferdinand Waititu, M.P
- 13.Hon. Yusuf Hassan, M.P
- 14.Hon. Alice Ng'ang'a, M.P.
- 15.Hon. Kenneth Okoth, M.P
- 16.Hon. Moses Kuria, M.P.

Other Members of Parliament Present

- 1. Hon. Alois M. Lentomaga, MP
- 2. Hon. James Lomeren, Mp
- 3. Hon. Isaack Shaaban, MP
- 4. Hon. Adan Mohamed Nooru, MP
- 5. Hon. Fatuma Ibrahim Ali, MP
- 6. Hon. Saney Ibrahim Abdi, MP

Hon. M. A. Haji, MP
 Hon. Joseph Samal, MP
 Hon. Andrew Mwadime, MP
 Hon. David Pkosing, MP
 Hon. Samuel Moroto, MP

Representatives of the Parliamentary Service Commission

1. Mr. Michael Sialai	Senior Deputy Clerk
2. Mr. Clement Nyandiere	Director General
3. Dr. George Waka	Ag. Director, Finance
4. Mr. Irungu Kigondu	Chief Finance Officer

Representative from the National Treasury

1. Mr. Henry Rotich	1.	Mr.	Henry	Rotich
---------------------	----	-----	-------	--------

2. Mr. Francis Anyona

3. Mr. Albert Mwenda

4. Mr. Geofrey Malombe

- 5. Mr. John K. Njeru
- 6. Mr. Livinstone Bumbe
- 7. Isabella Kogei
- 8. Miriam Musyok
- 9. Mr. Jackson Kinyanjui

CS, National Treasury Director, Budget Department Ag. Director, IGFR Department Snr. Assistant Accountant General Snr. Economist, Macro& Fiscal Affairs Assistant Director, Debt Management Parliamentary Liaison Officer Snr. Economist Director, RMD, National Treasury

Budget Committee Secretariat in Attendance

1. Mr. Martin Masinde	Senior Deputy Director
2. Ms. Lucy Makara	Chief Fiscal Analyst
3. Mr. Robert Nyagah	Chief Fiscal Analyst
4. Mr. Fredrick Muthengi	Principle Fiscal Analyst
5. Mr. Abdinasir Moge	Fiscal Analyst
6. Mr. Danson Kachumbo	Fiscal Analyst
7. Mr. James Chacha	Fiscal Analyst
8. Mr. Vitalis Ndambuki	Office Assistant

AGENDA

- 1. Preliminaries
- 2. Meeting with Parliamentary Service Commission and the National Treasury
- 3. Meeting Equalization Fund Caucus and the National Treasury
- 4. Adoption of the Report on the 2016/17 Budget Estimates
- 5. Any Other Business

MIN BAC/08/2016/01: Preliminaries

The Chairman called the meeting to order at 10:30 am and started with a word of prayer. He again welcomed the representatives from the Parliamentary Services Commission to the Meeting.

The discussion with Parliamentary Commission revolved around why they needed Kshs.31.9 billion while members lack basic services like offices, washroom and Gym Facilities (shared by both Female and male MPs), quality food and water.

In its response, the Commission assured the members they have heard them and that their concerns were genuine and promised to address them.

MIN BAC/08/2016/02: Meeting with PSC and the National Treasury

The Chair gave the Parliamentary Service Commission to present their Budget with a view to clarify why they have not adhered to the BPS ceiling as recommended by the liaison Committee and approved by the House.

The commission, through the Director of Finance, informed the Committee that they tried as much as possible to adhere to the ceilings of Kshs.29.4 billion but found it difficult due to the following reasons;

- The office block under construction was fast tracked and therefore additional Kshs.500 million was sought over and above the Kshs.1 billion given in the BPS
- Additional Kshs.800 million for purchase of 40 acre land for Centre for Parliamentary Studies and Training (CPS\$T)
- 30% increament to Constituency office allocations which amounted to additional Kshs.1.3 Billion

Members Concerns

The members raised the following concerns on the three items;

- the members were satisfied with accelerated speed in which the office block is been constructed and therefore had no problem with the additional request of Kshs.500 million
- The members noted that the cost of the 40 acre land was on the higher side and therefore the commission should work with Kshs.150 million with a suggestion of looking for land in Ngong that is going for Kshs.3 million per acre.
- members rejected the 30% increment for the Constituency offices since it was increased in the last Financial Year (2015/16)

The Cabinet Secretary, National Treasury

The Cabinet Secretary informed the committee that they are not privy to some of the information like the 30% increament especially when they are pursuing austerity measure in the areas of;

- domestic travel and subsistence
- foreign travel and subsistence
- printing and advertising
- purchase of land, offices and construction of new buildings

The CS, Further, informed the Committee that they have proposed Kshs.24.7 billion for FY 2016/17 which is below the draft BPS ceiling of Kshs.27.4 billion and the approved ceiling of Kshs.29.4 billion. This is because the commission has absorption issue in the current FY with a balance of Kshs.4 billion to expend in the next three of so weeks.

After deliberations, the CS accepted to increase the allocation to KShs.27.4 billon which was the Treasury ceiling in the Budget Policy Statement. However, the committee increased the amount to Kshs.28.4 billion with a promise of financing the extra Kshs.1 billion. The CS reluctantly accepted this new proposal noting that any increase has to be balanced with a reduction elsewhere.

MIN BAC/08/2016/03: Meeting with Equalization Fund Caucus and the National Treasury

The Chair welcomed the Members of Parliament from the fourteen (14) Counties that are scheduled to benefit from the equalization fund. The Members raised the following issues concerning the fund;

- Lack of consultation with the elected leaders from those Counties in the identification of the projects. Members reminded the CS that they agreed with him in earlier meetings that proper consultation is done before identifying projects.
- That most of the projects identified were ongoing projects funded through other government agencies. Members noted that equalization fund is now used to marginalize those Counties by putting it into projects that are already funded by the National Governments.
- That identified projects are not well distributed within the Counties for example, in Turkana County, 70% of the allocation from goes to projects in one Constituency.
- Identification of non-priority projects like in Samburu County where a project is identified for Funding in an area used by the British Army for Training and a road in Tana River County (makutano- Tana road) which is funded from Taita-Taveta's allocation.

Response by the CS, National Treasury

The CS informed Committee that the issue of identification of projects is always a problem but there is an Equalization Fund Board that will work with the elected leaders going forward.

On the projects, already funded, the CS informed the Committee that the Commission for Revenue Allocation (CRA) provided a policy on the fund and work had start on some projects funded from the fund.

After discussion, Members from the 14 Counties seemed not to have been satisfied with the responses and clarifications from the National Treasury and therefore a meeting was scheduled with CS on Tuesday, 14th June 2016 at 10:00am to agree on the projects.

MIN BAC/08/2016/04: Adoption of the Report on the 2016/17 Budget Estimates

The Parliamentary Budget Office took the Committee through the draft report on the Budget Estimates for 2016/17 FY. After a short deliberation, the Committee adopted the report.

MIN BAC/08/2016/05: Any Other Business

There been no any other business the Chair adjourned the meeting at 3:15 pm. The next meeting will be held on Thursday, 9th June 2016 at 11:00 am with the National Treasury to discuss donor funded projects with a view of reviewing their allocations downwards on account absorption capacity.

Signed

Chairperson

Date

7-6.16.

MINUTES OF THE 7TH SITTING OF THE BUDGET AND APPROPRIATIONS COMMITTEE (BAC) HELD ON TUESDAY, 31ST MAY, 2016 AT 2:00 PM MINI- CHAMBERS, COUNTY HALL

Present

- 1. Hon. MutavaMusyimi, M.P-
- 2. Hon. Mary Emaase, M.P-
- 3. Hon. (Dr.) Eseli Simiyu, M.P.
- 4. Hon. James Gakuya, M.P.
- 5. Hon. Njogu Barua, M.P
- 6. Hon. Richard Tongi, M.P
- 7. Hon. Phillip Rotino, M.P
- 8. Hon. Jackson Kiptanui, M.P.

9. Hon. Christopher Omulele, M.P.

10.Hon. Francis Njenga, M.P.

11.Hon. Gideon Ochanda, M.P.

12.Hon. Kathuri Murungi, M.P

13.Hon. K.K Stephen Kinyanjui, M.P.

14.Hon. Muriuki Njagagua, M.P.

15.Hon. Ababu Namwamba, EGH, M.P

16.Hon. Benjamin Langat, M.P.

17.Hon. Moses Ole Sakuda, M.P.

18.Hon. Yusuf Hassan, M.P

- 19.Hon. Alice Ng'ang'a, M.P.
- 20.Hon. James K. Bett, M.P
- 21.Hon. Jonathan Lelelit, M.P.
- 22.Hon. Kenneth Okoth, M.P
- 23.Hon. Samuel Gichigi, M.P

ABSENT

- 1. Hon. Nelson Gaichuhie, M.P.
- 2. Hon. Abdullahi DiriyeM.P
- 3. Hon. Ahmed.I. Abass, EGH, M.P
- 4. Hon. Jones Mlolwa, M.P.

Chairperson Vice Chairperson

- 5. Hon. (Maj.) Marcus Muluvi, M.P
- 6. Hon. Peter Weru, M.P.
- 7. Hon. Abdikadir O. Ahmed, M.P
- 8. Hon. (Dr.) Reginalda Wanyonyi, M.P.
- 9. Hon. Tiyah Galgalo, M.P.
- 10.Hon. Abdulaziz Farah, M.P.
- 11.Hon. Bady BadyTwalib, M.P
- 12.Hon. Ben Momanyi, M.P
- 13.Hon. Christopher Nakuleu, M.P
- 14.Hon. Daniel Nanok, M.P.
- 15.Hon. Denittah Ghati, M.P.
- 16.Hon. Dennis Kariuki, M.P.
- 17.Hon. Edick Omondi Anyanga, M.P
- 18.Hon. Jamleck Kamau, M.P.
- 19.Hon. Mohamed Shidiye, M.P.
- 20.Hon. Moses Kuria, M.P
- 21.Hon. Nasra Ibrahim, M.P.
- 22.Hon. Patrick Ole Ntutu, M.P.
- 23.Hon. Priscilla Nyokabi, M.P.
- 24.Hon. Shakeel Shabbir, M.P
- 25.Hon. Moses Lessonet, M.P.
- 26.Hon. Ferdinand Waititu, M.P.
- 27.Hon. Joseph Limo, M.P.
- 28.Hon. Richard Onyonka, M.P

In attendance

Departmental committee chairs and vice chairs

- 1. Hon. Elias Bare Shill, M.P V/Chair, Defence & foreign Relations
- 2. Hon. Samuel Gichigi, M.P
- Member, labour and social welfare
- 3. Hon. Samuel Chepkonga, M.P Chair, Justice and Legal Affairs

Budget committee secretariat in attendance

1. Mr. Joseph Ndirangu Committee Clerk/Fiscal Analyst

- 2. Mr. Danson Kachumbo
- 3. Ms. Lucy Makara
- 4. Mr. Benjamin Ng'imor
- 5. Mr. Abdinasir Moge
- 6. Mr. Bernard Omondi
- 7. Esther Ngechu

Committee Clerk/ Fiscal Analyst Chief Fiscal Analyst Fiscal Analyst Fiscal Analyst Sergeant At Arms Sergeant At Arms

AGENDA

- 1. Receiving submissions from the Departmental Committees
- 2. Any Other Business

MIN BAC/07/2016/01: PRELIMINARIES

The Chairman called the meeting to order at 2.30 p.m. and welcomed the Vice chair, Defence and Foreign Relations committee to make his presentation.

MIN BAC/07/2016/02: MEETING WITH DEPARTMENTAL COMMITTEE CHAIRPERSONS

1. *Vice Chair Defence and Foreign Relations Committee:* the vice chair presented the report on behalf of the departmental committee on defence and foreign relations on the proposed estimates for 2016/17 Financial Year.

He made the following observations in his report;

• It is observed that the 2016/17 budget proposals do not comply with the House resolutions on Budget Policy Statement. It is noted that Ministry of Foreign Affairs and International Trade surpassed the House Resolutions by KShs.7.697 billion. It is also noted that the Ministry of Defence and the National Intelligence Service had surpassed the House resolutions by KShs.1.7 billion and KShs.1.5 billion respectively. There is no adequate explanation given for non- adherence to the House Resolutions.

The committee recommended that the budget of the spending agencies be approved as proposed in the submitted estimates. Member, labour and social welfare: since both the Chair and V/Chairperson were not present, a member of the Committee made the presentation on their behalf with following recommendations;

Areas for reduction;

As the ministry is not carrying out recruitment of beneficiaries for the social protection programmes in the 2016/17 financial year the Committee proposes the following reductions:-

- a) Item 2110201 temporary employees. ...Kshs. 5 million
- b) Item 2210101 electricity. ...Kshs. 5 million
- c) Item 2210203 courier and postal servicesKshs. 5 million
- d) Item 2210301 travel costs. ...Kshs. 10 million
- e) Item 2210309 field allowanceKshs. 10 million
- f) Item 2210502 publishing and printing services. ...Kshs. 5 million
- g) Item 2210702 renumeration of instructors and contract based training services Kshs 700,000
- h) Item 2630101 grant to national council for children s services ...Ksh. 30 million
- i) Item 2210704 hire of training facilities and equipment.Kshs. 5 million
- j) Item 2210710 accommodation allowance.Kshs 10 million
- k) Item 2210802 boards, committee conference and seminars at headquarters (114 1004600)....Kshs. 20 million
- l) Item 2211101 general office supplies. ...Kshs. 15 million
- m) Item 2211201 refined fuels and lubricants for transport. ...Kshs. 5 million
- n) Item 2220101 maintenance expenses motor vehicles. ...Kshs 5 million
- o) Item 2220205 maintenance of buildings and stations non residential. Kshs. 1 million
- p) Item 3111002 purchase of computers printers and other it equipment ...Kshss. 1
 0 million
- q) Item 2630101 labour consular offices.Kshs.70 million
- r) Item 2630101 current grant to semi-autonomous agencies 1141005400. ...Kshs
 . 40 million

Total of savings is **Kshs.251.7** million which is proposed to be reallocated within t he ministry as follows;

Proposed areas to increase

- a) Item 2210802 under Social Development Field services 1141004800 to creat e a comprehensive legal framework for the social protection cash transfers pr ogrammes..... Kshs.50 million
- b) Item 2630101 current grant to semi autonomous agencies 1141004504 for children emergency response and rescue services Kshs 120 million
- c) Item 2210310 contracted professional services under 1141004800 to underta ke an impact assessment survey and prepare a report with a view of bringing efficiency in the social protection programmes to be shared with stakeholder s including parliament Kshs 81.7 million

Members concern and comments

The members raised the following concerns and comments;

- That the census of the Persons With Disabilities be done and the recommen ded Kshs.297 million be provided
- That rehabilitation of Tom Mboya Memorial in Rusinga Island was allocated funds but went to wrong line Ministry and therefore Kshs.30 million be pro vided and rehabilitation of Kapenguria and Fort jesus to follow going forwa rd
- Why NYS Programme was not rolled out in all Constituencies? This Model may make youth in some parts of the Country feel alienated, discriminated a nd neglected and therefore the need to raise with His Excellency the Preside nt of the Volatility of the Issue
- Whether there is an allocation for the issue of the Five Stadiums
- The need for the departmental committee to organize a Kamakunji with Min istry on the of Fund transfer to Vulnerable persons in the Society

In response the committee was informed that the NYS Programme will be rolled i n 90 new constituencies and there is an allocation of Kshs.1 billion for the five stad iums.

3. Chair, Departmental Committee for Justice and Legal Affairs: The report on the budget estimates for spending agencies under the oversight of Justice and

Legal Affairs Committee was presented by the Chair of the Departmental Committee. The committee made following recommendations;

Reductions

- a) A reduction of Kshs.200 million from the IEBC's provision for legal fees under the Cost of Compliance and Litigation since it is anticipatory in nature.
- b) A further reduction of **Kshs.200** million from the IEBC's provision for printing, Advertising and information supplies and services under the Voter Education since the proposed allocation of Kshs.622 million is on the higher side.

Proposed Increases

- a) An additional allocation of Kshs.**120 million** for the subsidization of tuition fees charged by Kenya School of Law as A-I-A. Kenya School of Law will then reduce tuition fees payable by the students to make it affordable.
- b) An additional allocation of Kshs.80million for the subsidization of examination fees charged by Council of Legal Education as A-I-A. The Council of Legal Education will then stop charging any examination fees on students
- c) An additional allocation of Kshs.100 million for seed money for car loan and mortgage scheme for the office of the DPP to address high staff turnover.
- d) An additional allocation of Kshs.100 million for the Kenya Law Reform Commission.

Members Concerns

The members raised the following concerns with the Chair;

- Whether IEBC has enough funds to prepare the Country for Elections
- Why are law students treated special while other professionals are also going through the same predicament
- Whether we can explore the option of working with religious organizations in voter education and awareness
- The IEBC budget for Civic education be reduced by an Extra Kshs.50 million to be allocated to the Kenya Law Reform Commission for expanded

work they are expected to do in 2016/17 due disbandment of the CIC and Transfer of functions to KLRC.

In **response**, the Chair informed the Committee that most of the Critical areas under IEBC are funded and the remaining ones will be funded in 2017/18 FY. As to whether the law students are favoured, the Chair informed the committee that it is not mandatory for other Professionals like Engineers, Architects, and Doctors to have a post graduate diploma for them to enter the job Market.

The chair also informed the committee that it is an option for them to explore developing good rapport with religious institutions so that they can help in civic education and public awareness.

MIN BAC/07/2016/03: ANY OTHER BUSINESS

There being no any other business the chair adjourned the meeting at 4:20 pm. It was agreed that the next meeting will be held on Monday, 6th June, 2016 at 10:00 a.m. at the Mini-Chambers, County Hall.

..... Signed..... Chairperson.....

MINUTES OF THE 6TH SITTING OF THE BUDGET AND APPROPRIATIONS COMMITTEE (BAC) HELD ON TUESDAY, 31ST MAY, 2016 AT 10:00 AM AT MINI- CHAMBERS, COUNTY HALL

Present

- 1. Hon. MutavaMusyimi, M.P-
- 2. Hon. Mary Emaase, M.P-
- 3. Hon. (Dr.) Eseli Simiyu, M.P.
- 4. Hon. James Gakuya, M.P.
- 5. Hon. Njogu Barua, M.P
- 6. Hon. Richard Tongi, M.P
- 7. Hon. Phillip Rotino, M.P
- 8. Hon. Jackson Kiptanui, M.P.
- 9. Hon. Christopher Omulele, M.P.
- 10.Hon. Francis Njenga, M.P.
- 11.Hon. Gideon Ochanda, M.P.
- 12.Hon. Kathuri Murungi, M.P
- 13.Hon. K.K Stephen Kinyanjui, M.P.
- 14.Hon. Muriuki Njagagua, M.P.
- 15.Hon. Ababu Namwamba, EGH, M.P
- 16.Hon. Benjamin Langat, M.P.
- 17.Hon. Moses Ole Sakuda, M.P.
- 18.Hon. Yusuf Hassan, M.P
- 19.Hon. Alice Ng'ang'a, M.P.
- 20.Hon. James K. Bett, M.P
- 21.Hon. Jonathan Lelelit, M.P.
- 22.Hon. Kenneth Okoth, M.P
- 23.Hon. Samuel Gichigi, M.P

ABSENT

- 1. Hon. Nelson Gaichuhie, M.P.
- 2. Hon. Abdullahi Diriye, M.P
- 3. Hon. Ahmed.I. Abass, M.P
- 4. Hon. Jones Mlolwa, M.P.
- 5. Hon. (Maj.) Marcus Muluvi, M.P

Chairperson Vice Chairperson 6. Hon. Peter Weru, M.P.

7. Hon. Abdikadir O. Ahmed, M.P

8. Hon. (Dr.) Reginalda Wanyonyi, M.P.

9. Hon. Tiyah Galgalo, M.P.

10.Hon. Abdulaziz Farah, M.P.

11.Hon. Bady BadyTwalib, M.P

12.Hon. Ben Momanyi, M.P

13.Hon. Christopher Nakuleu, M.P

14.Hon. Daniel Nanok, M.P.

15.Hon. Denittah Ghati, M.P.

16.Hon. Dennis Kariuki, M.P.

17.Hon. Edick Omondi Anyanga, M.P

18.Hon. Jamleck Kamau, M.P.

19.Hon. Mohamed Shidiye, M.P.

20.Hon. Moses Kuria, M.P

21.Hon. Nasra Ibrahim, M.P.

22.Hon. Patrick Ole Ntutu, M.P.

23.Hon. Priscilla Nyokabi, M.P.

24.Hon. Shakeel Shabbir, M.P

25.Hon. Moses Lessonet, M.P.

26.Hon. Ferdinand Waititu, M.P

27.Hon. Joseph Limo, M.P.

28.Hon. Richard Onyonka, M.P

In attendance

Departmental Committee Chairperson and Vice chairpesron

1. Hon. Adan M. Nooru, CBS, MBS, M.P	Chair, Agriculture,
2. Hon. Dr.Robert Pukose, M.P	Vice Chair, Health
3. Hon. Julius Melly, M.P	Vice Chair, Education
4. Hon. Benjamin Langat	Chair, Finance, planning &
Trade	
5. Hon. Moses Ole Sakuda	Vice Chair, Lands

Budget Committee Secretariat in Attendance

- 1. Mr. Joseph Ndirangu
- 2. Ms. Lucy Makara
- 3. Mr. Abdinasir Moge
- 4. Mr. Bernard Omondi

AGENDA

- 1. Preliminaries / Confirmation of Agenda
- 2. Confirmation of previous meeting minutes
- 3. Matters arising
- 4. Agenda:

()

- (i) Receiving submission on the 2016/17 budget estimates from Departmental Committees
- 5. Any Other Business

MIN BAC/06/2016/01: PRELIMINARIES AND CONFIRMATION OF AGENDA

The Chairman called the meeting to order at 10.30 a.m. and led the members with a word of prayer. The committee was informed on the meeting agenda before it. The committee was expected to receive submissions from the remaining eight (8) Departmental Committees.

MIN BAC/06/2016/02: CONFIRMATION OF PREVIOUS MEETINGS MINUTES

The Committee postponed the confirmation of the minutes to the next meeting. There were no matters arising.

MIN BAC/06/2016/03 RECEIVING SUBMISSION ON THE 2016/17 BUDGET ESTIMATES FROM DEPARTMENTAL COMMITTEES

1. *Education, Research and Technology:* The vice chair of the departmental committee on Education, Research and Technology took the members through the observations and recommendations of the committee on the 2016/17 budget estimates for spending agencies under the purview of the committee.

Committee Clerk/Fiscal Analyst III Chief Fiscal Analyst Fiscal Analyst III Sergeant At Arms The departmental committee on education, Science and Technology made the following observations and made the below recommendations to be considered by the Budget and Appropriations Committee (BAC).

Observations: major observations noted by the committee include; That the budget ceilings as had been approved by the National Assembly at the Budget Policy Statement 2016 has not been adhered to by the National Treasury; That to some extent there is incompatibility between the performance summary as contained in the Budget Policy Statement 2016 and that of Program Based budget for 2016/17 yet these two documents need to link; That the government has allocated Kshs.0.4 Billion for purchase of sanitary towels for school girls under primary education Programme. However the number of girls to benefit from this initiative has not been captured under the performance summary in the Program Based Budget presented and this makes it difficult to hold to account the Executive on the implementation of this Programme.

Recommendations

a) The Committee observed that the total proposed budget for the hospitality and supplies (Item number 2210800) for the State Department for Basic Education, State Department for Science and Technology and the Teachers Service Commission amounts to Kshs.160.5 Million. The Committee recommends cuts on this item by 15% in State Department for Basic Education, 10% in the State Department of Science and Technology and 5% in the Teachers Service Commission as indicated in the table below:

MDA	Item 2210800 allocation(Ksh	Reduction	Rationale for reduction
State Department of Education	105,320,750	15,798,113	The cut is aimed at reducing unnecessary spending and directing the savings to more

		19,776,048	
Total	160,502,602		
Commission			
Teachers Service	30,805,000	1,540,250	
Technology			underfunded
State Department of Science and	24,376,852	2,437,685	pressing needs in the Ministry which are

The committee further recommended reductions in the development budget for following six universities as shown in the table below

(

University/Head	niversity/Head Net Development Alloc in 2016/17		
Egerton	330,042,801	50,000,000	
Moi	350,078,854	50,000,000	
Maseno	295,000,000	50,000,000	
Kisii	344,846,149	50,000,000	
Technical University of Kenya	256,259,757	30,000,000	
Technical University of Mombasa	213,597,043	30,000,000	
Total		260,000,000	

5

Recommended areas to increase

The Committee recommends that the realized savings of Kshs.279, 776,048 be reallocated as follows:

Head/Project	Amount (Kshs Millions)			Justification
	Recc	Dev	Total	
Establishment of Turkana University College	80	180	260	The establishment of the first public university in this region will go a long way in improving the education standards in this region
Biosafety Appeals Board	4.8	15	19.8	Increased allocation will bring the total allocation to this board to Kshs 39.8 million and this will assist in fully operationalizing of this Board to be able to execute its mandate effectively
Total	84.8	195	279.8	

Committee observations

The members of the budget raised concern with the rationale of reducing development budget for the existing universities to start a new one. Members requested for information on how funds are distributed among the Universities and the criteria used. There was a concern on the Committee recommended the establishment of a university in Turkana. However, some members were of the opinion that equity must be practiced in resource allocations but with a caution of not damaging existing infrastructure in the existing universities.

In his response, the Vice Chair of the Departmental Committee for Education said they made the decision on basis that affected Universities collect their own internal revenues and the redistribution of the National Cake was meant to promote equity.

2. Chair, Departmental Committee on Agriculture: On behalf of the Departmental committee on Agriculture, Livestock and Cooperatives, the chair presented the report on the Budget estimates for 2016/17 FY. The committee made the following observations and recommendations.

Observations;

Despite devolving a number of functions of Agriculture as per fourth schedule-Part 2 of the Constitution of Kenya 2010, the Ministry continues to substantially fund and implement projects that fall under the functions of county government such as extensions services, fertilizer subsidy programs and marketing of produce.

The National governments continues to receive donor supports for activities under the purview of the County governments without establishing a structured mechanism to implement these projects for instance the Ministry is receiving a Kshs.6.57 Billion loan from Polish Government for modernization of dairy sector in the country and currently there is structured mechanism on how this project will be roll out in the counties.

The Government of Kenya in 2012 initiated the Economic Stimulus projects for aquaculture in every constituency and these projects were handed over to the country governments in the wake of the new Constitution when they were incomplete. However most of these projects are incomplete and require urgent funding if they are to serve the goals tapping into aquaculture potential. In its recommendations on the 2016/17 budget estimates for spending agencies oversighted by the committee, the committee approves the budget as proposed with the following amendment;

- with the implementation of the donor support from Polish government on the modernization of the dairy sector in the country, there is an urgent need to enhance the quality of the dairy breeds available for the farmers, therefore the recommends that Kshs.350 million be reallocated from the Kshs.4.948 billion allocated to the Ministry of Agriculture, Livestock and Fisheries for Fertilizer Subsidy programme to Agricultural Development Corporation in to scale up the Embryo Transfer programme ADC Lanet Farm.
- The committee further requested that the government should as a matter of urgency allocate Kshs. **5 billion** to the National Irrigation Board in the State Department of Irrigation to cater for the ongoing contractual obligation. The allocations to the National Irrigation Board in the State department of Irrigation for financial year 2016/17 were drastically reduce by 63% which if not remedied will lead to a total collapse the Irrigation sector in the country.

Committee observations

Members asked the chair whether there was an allocation towards Kenya Meat Commission (KMC), whether there is plan to privatize it and whether, the additional request of Kshs.5 billion was towards Galana/kulalu.

In his **response** the chair informed the committee that there is **Kshs.550** million for KMC for modernization and rehabilitation of the existing machines. On the privatization, the chair informed the committee that the end result will be privatization but there is need to refurbish and modernize the machines before selling the factory to private investors.

- 3. *Departmental Committee Chair on Health:* The report from the Committee was presented to the Budget and Appropriations Committee by the Vice Chair. The committee made the following observations in its report;
 - There was major re-organization of sub-programs which has resulted in significant increases and reductions in the allocation of overall expenditure of all programs. The Committee therefore recommends for the Ministry to work closely with the National Treasury to ensure that programs are as were passed in the Budget Policy Statement to conform to the provisions of the Public Finance Management Act 2012.
 - The Health sector capital expenditure in 2016/17 is highly dependent on donor financing. Among the key donor programs are reproductive health commodities; universal health coverage; procurement of vaccines; HIV/AIDS, TB and Malaria among others. All of which amount to strategic programs that require the Ministry of Health to put in place elaborate take over plans as proposed by the Committee in the previous years.
 - Health sector conditional grants to County Governments amount to Kshs.
 15.72 billion in 2016/17 (a quarter of the total proposed Health budget, of the Kshs.60 billion). The Committee observed that the Ministry lacks an elaborate plan to unbundle and hand over some of the County functions that continue to be resourced and implemented at the National level.

In its **recommendations** the committee made following adjustments to budget as presented in two tables bellow.

Recommended reductions (millions)

Sub-	Head/Project	Amount	Amount to	Justification
Programme		allocated	be	
			reduced	

Health Policy	Upgrade of	700	200	The abcomption of the
ricaltin Folicy	10	700	. 200	The absorption of the
	Health			previous allocation
	Centres in			was not complete and
	slums			that additional
	(Strategic			resources for this
	Intervention)			project will be
				requested at the
				supplementary level
				later in the FY
Social	Social Health	502.2	250	The NHIF is yet to put
Protection in	Protection			in place the requisite
Health	(HISP)			infrastructure to
				facilitate the process
				of providing Social
				Health Insurance to
				the elderly resulting to
				low absorption
				capacity in this
				project.
				project.
General	Emergency	80.3	45.0	Treasury has a
Administration	interventions			budgetary provision to
	/relief			cater for emergencies
				under the Contingency
				fund.
TOTAL			495	

.

.

	Sub-	Head/Proje	Add	Add	Tota	Justification
Pro	ogramme	ct	(Rec c)	(Dev)	1	
Natio Refer	ral	Kenyatta National Hospital grants	70	45	115	The additional recurrent will go towards Personnel emoluments where KNH had a gap. The Kshs 45 Million on development will go towards establishment of a critical care unit (ICU)
Mater	atal Child dolescent	Family planning .maternal child health unit	50	0	50	High dependence on donor funding on this project and the Kshs 50 million will be the Government contribution on Family Planning as a national security concern
Pre se in trainin	rvice and service	Kenya Medical Training Colleges (KMTC) Grants	0	130	130	Expansion of KMTC which is critical to the success of the MES flagship project and to further increase training of health care workers

Recommended increases (millions)

11

Non	National	0	200	200	To operationalize the National
communicable	Cancer				Cancer Centre programme to
Diseases	Control				comprehensively and wholistically
prevention and	Program				deal with the worrying cancer
control					situation in the country. The
					operationalization of this program
					will allow the creation of four fully
					equipped cancer hubs in the
					country which will also serve as
					research and teaching centres. The
					success of this programme will also
					assist in eliminating the strain the
					two major referral hospitals are
					facing in serving cancer patients.
TOTAL		120	205	405	
TOTAL		120	395	495	

Committee Observations

Members asked whether there is a way that the elderly can benefit from the NHIF kitty and how the donor funded projects in the Counties are oversighted by the Committee.

In his response the Vice chair of the Departmental Committee for Health informed the committee that they there is a plan that all elderly registered with social service department to be registered with the NHIF and enjoy medical services. On the donor funded projects, the Vice chair informed the committee that they are organizing a retreat with the Counties and in attendance will 10 MPs from BAC, 10 MPs from Finance, Planning and Trade Committee and 10 MPs from Health Committee.

4. *Finance, Planning and Trade:* The chair took the members through the report from the Departmental Committee on budget estimates for FY 2016/17 for spending agencies under the committee.

The committee proposed following adjustments to the budgets of the spending agencies under its purview;

Proposed reductions

Ministry of Industry, Investment and Trade:

- Freeport and Industrial Parks –KSh. 300 million (the proposed allocation of KSh. 500 million for this project is not justifiable given the Ministry's information to the Committee that it is only SEZ Authority to be established this fiscal year)
- Kenanie Leather Industrial Park KSh. 235 million (the allocated KSh. 1.235 billion may not be absorbed going by the previous absorption capacity of less than 70%)
- Ease of Doing Business KSh. 250 million (the proposed allocation of KSh.
 500 million may not be justifiable given that this is largely a policy matter)
- Athi River Textile Hub KSh. 500 million (allocated KSh. 2 billion may not be absorbed going by the previous absorption capacity of less than 70%)
- Modernization of RIVATEX KSh. 50 million (budget rationalization)

Ministry of Tourism

• Rehabilitation of Tsavo Ballroom – KSh. 50 million (KICC should finance its own operations as profitable government entity considering revenue from

the recent high level activities hosted such as the Global Entrepreneurship Summit, World Trade Organization's Ministerial Conference, among others)

Maragua Warehouse – KSh. 30 million (this is a county governments function)

Ministry of Devolution and Planning

- Model Street Family Rehabilitation Centre KSh. 192 million (this is a county governments function)
- Kenya Statistical Programme for Results KSh. 389 million (the proposed allocation of KSh. 2.439 billion may not be absorbed in a single fiscal year).
- Headquarter Administrative Services KSh. 76.2 million (expenditure rationalization)

The National Treasury

- Rehabilitation and Expansion of Herufi Data Centre KSh. 220.7 million (rationalization of the proposed KSh. 420 million allocated to this project)
- Upgrading, Integration of Pension Management System KSh. 31 million (rationalization of the proposed KSh. 131 million allocated for this project)
- Renewal of Oracle Licences, Annual support for IFMIS Applications and Hardware – KSh. 100 million (a need to rationalize the proposed allocation of KSh. 400 million considering comparable cost)
- Development, Implementation of IFMIS Academy & Oracle SOA Suite KSh. 100 million (a need to rationalize the proposed KSh. 200 million for this project)
- Installation, Operationalization of Data Recovery Centre KSh. 456.4 million (an amount of 175M has already been proposed for the Equipping

and operationalization of Disaster Recovery Centre -Phase III in 2016/17 FY)

- Provision of Procure to Pay –System Integration for Parastatals KSh. 400 million (rationalization of the proposed KSh. 750 million since the projectmay not be accomplished in a single fiscal year)
- Professional capacity development for policy analysts KSh. 150 million (rationalization of the proposed allocation of KSh. 250 million in view of the fact that there is also likely to be another allocation under general administration for this purpose)
- Equity and subscriptions in International Financial Institutions KSh. 47.7 million (expenditure rationalization)
- Establishment of secure and coordinated border control KSh. 17 million (expenditure rationalization)
- Treasury-Bima-Herufi Security System car scanners, fire system, CCTV KSh. 10.5 million (expenditure rationalization)
- State Officers and Public Officers Car Loan Scheme Fund KSh. 100 million (expenditure rationalization)
- Public Sector Accounting Standards Board KSh. 10 million (expenditure rationalization)
- National Sub-County Treasury Services KSh. 157 million (expenditure rationalization)

Proposed Increases (Ksh. 3.8725 Billion)

The proposed reductions in MDAs totalling to KSh. 3.8725 billion was proposed to be distributed as follows:

Ministry of Industry, Investment and Trade

- KSh. 50 million: Numerical Machining Complex (NMC) for modernization and expansion of foundry plant and fabrication workshop
- KSh. 20 million: Kenya Accreditation Service (KENAS) towards accreditation of motor vehicle inspection centres
- ▶ KSh. 70 million: Purchase of project vehicles at the Ministry headquarters
- KSh.30 million: Sacco Societies Regulatory Authority (SASRA) for development and implementation of risk based supervision framework
- > KSh.160 million: KIRDI towards enhancement of research and development
- KSh. 50 million: Kenya Anti-Counterfeit Agency for acquisition of regional exhibits warehouses for seized goods
- KSh. 650 million: Kenya Industrial Estates (KIE) for onward lending to the SMEs in manufacturing sector
- KSh. 50 million: Kenya Industrial Property Institute (KIPI) for digitization of intellectual property rights administration infrastructure
- KSh. 50 million: Constituency Industrial Development Centres (CIDCs) for equipping of Constituency Industrial Development Centres
- KSh. 50: Revival of KICOMI textile factory in Kisumu

Ministry of Devolution and Planning

KSh. 1.5925 billion: Lake Basin Development Authority (final payment to the contractors pending bills – LBDA Mall)

Ministry of Tourism

KSh. 600 million: Tourism Finance Corporation for onward lending in line with the corporation's mandate

- ▶ KSh. 300 million: Construction of access road to Meru National Park
- KSh. 200 million: Ronald Ngala Utalii College for construction and civil works

Committee Observations

The members requested through the chair to what extent is each spending agency affected by the reductions and subsequent proposed increase. They therefore requested to be provided with specifics on how much was reduced from a spending agency and how much is reallocated back to the same agency through other activities of programmes. This way they can ensure there is parity in deductions and increases.

In his response, the Chair assured the members that he furnish them that information in the next meeting.

5. *Chair Departmental Committee on Lands:* the vice presented the report on behalf of the Departmental Committee. The Vice Chair made the following observations in his report.

Observations:

- The committee noted that information on settlement is still scarce particularly on the operations of the Settlement Fund. The criteria of determining the squatters to be settled are a concern to the committee since the proposed list of schemes does not tally with the petitions and reports before the Committee. Settlement schemes that include Likiji in Laikipia County have been the committee's priority from the Budget Policy Statement Stage;
- Both Government agencies have demonstrated low absorption rate/capacity in the development expenditure;

Recommendations

The committee proposed the following adjustments to the budget of the Spending Agencies;

- Kshs. 300M in Development planning and Land reform sub-programme be reallocated to land settlement sub programme in the Ministry of Lands and Physical Planning to resettle people in Lekiji Farmin Laikipia County;
- Kshs. 100M in the National Land Information Management System in the National Land Commission be reallocated to the Land Dispute and Conflict Resolutions sub programme in the National Land Commission;
- Kshs.90M and Kshs.110 M in the National Land Information Management System in the National Land Commission be reallocated to the land settlement sub programme in the Ministry of Lands and Physical Planning for settling people in Lekiji Farmin Laikipia County and Construction of Land Registries in Kajiado West and Nyandarua West respectively.

MIN BAC/06/2016/04: ANY OTHER BUSINESS

There been no any other business, the meeting was adjourned at 1:15 pm and chair informed the members that the next will start at 2:00 pm the same Venue to consider the reports of the remaining departmental committee and the public hearings.

Signed	MA
Date	7-6-16.

MINUTES OF 5th SITTING OF THE BUDGET AND APPROPRIATIONS COMMITTEE (BAC) HELD ON MONDAY, 30TH MAY, 2016 AT 10:00 AM AT MINI- CHAMBERS, COUNTY HALL

PRESENT

1. Hon. Mutava Musyimi, M.P-

2. Hon. Mary Emaase, M.P-

3. Hon. Christopher Omulele, M.P.

4. Hon. (Dr.) Eseli Simiyu, M.P.

5. Hon. Abdikadir O. Ahmed, M.P

6. Hon. Alice Ng'ang'a, M.P.

7. Hon. Ferdinand Waititu, M.P

8. Hon. Francis Njenga, M.P.

9. Hon. Gideon Ochanda, M.P.

10.Hon. Jackson Kiptanui, M.P.

11.Hon. James Gakuya, M.P.

12.Hon. Joseph Limo, M.P.

13.Hon. K.K Stephen Kinyanjui, M.P.

14.Hon. Kathuri Murungi, M.P

15.Hon. Kenneth Okoth, M.P

16.Hon. Moses Lessonet, M.P.

17.Hon. Muriuki Njagagua, M.P.

18.Hon. Njogu Barua, M.P

19.Hon. Phillip Rotino, M.P

20.Hon. Richard Onyonka, M.P

21.Hon. Richard Tongi, M.P

ABSENT

- 1. Hon. Benjamin Langat, M.P.
- 2. Hon. Moses Ole Sakuda, M.P.
- 3. Hon. Nelson Gaichuhie, M.P.
- 4. Hon. Abdullahi Diriye M.P

5. Hon. Ahmed.I. Abass, EGH, M.P

6. Hon. James K. Bett, M.P

7. Hon. Jones Mlolwa, M.P.

8. Hon. (Maj.) Marcus Muluvi, M.P

9. Hon. Peter Weru, M.P.

Chairperson Vice Chairperson

10.Hon. (Dr.) Reginalda Wanyonyi, M.P. 11.Hon. Samuel Gichigi, M.P. 12.Hon. Tiyah Galgalo, M.P. 13.Hon. Ababu Namwamba, EGH, M.P 14.Hon. Abdulaziz Farah, M.P. 15.Hon. Bady Bady Twalib, M.P 16.Hon. Ben Momanyi, M.P 17.Hon. Christopher Nakuleu, M.P 18. Hon. Daniel Nanok, M.P. 19. Hon. Denittah Ghati, M.P. 20.Hon. Dennis Kariuki, M.P. 21.Hon. Edick Omondi Anyanga, M.P 22.Hon. Jamleck Kamau, M.P. 23.Hon. Jonathan Lelelit, M.P. 24.Hon. Mohamed Shidiye, M.P. 25.Hon. Moses Kuria, M.P 26.Hon. Nasra Ibrahim, M.P. 27.Hon. Patrick Ole Ntutu, M.P. 28.Hon. Priscilla Nyokabi, M.P. 29.Hon. Shakeel Shabbir, M.P.

30.Hon. Yusuf Hassan, M.P

IN ATTENDANCE

Hon. Amina Abdalla, M.P
 Hon. Maina Kamanda, M.P.
 Hon. Asman Kamama, MP

IN ATTENDANCE

- 1. Mr. Jeremiah Nyengenye, CBS
- 2. Mr. Justin Bundi, CBS
- 3. Mr. Clement Nyandire
- 4. Dr. George Waka
- 5. Mr. Joel Irungu

DEPARTMENTAL COMMITTEES CHAIRPERSONS

Environment & Natural Resources Transport, Public Works and Housing Administration & Nat. Security

Parliamentary Service Commission

Clerk of Senate/Secretary to PSC Clerk of National Assembly Director General, Joint Services Ag. Director of Finance Deputy Director Finance

IN ATTENDANCE

BUDGET COMMITTEE SECRETARIAT

- 1. Mr. Robert Nyaga
- 2. Ms. Lucy Makara
- 3. Mr. Benjamin Ng'imor
- 4. Mr. Joseph Ndirangu
- 5. Mr. James Chacha
- 6. Mr. Danson Kachumbo
- 7. Mr. Bernard Omondi
- 8. Mr. Vitalis Ndambuki

Chief Fiscal Analyst Chief Fiscal Analyst Fiscal Analyst II Fiscal Analyst III Fiscal Analyst III Fiscal Analyst III Sergeant at. Arms Office Attendant

AGENDA

- 1. Preliminaries / Confirmation of Agenda
- 2. Meeting with Departmental Committee Chairs
- 3. Any Other Business

MIN BAC/05/2016/01: PRELIMINARIES

The Chairman called the meeting to order at 10.30 a.m. He apologised to the members for not starting the meeting on time and informed them that he had to clarify some issues with Parliamentary Budget Office with regards to Executive Order issued earlier the month. The executive order generally talked about the restructuring of government based on the formation of new ministries. He thereafter called upon the Chairperson of Environment & Natural Resources to make her presentation.

MIN BAC/05/2016/02:MEETING WITH DEPARTMENTAL COMMITTEE CHAIRPERSONS

 Chair of Environment & Natural Resource gave a brief highlight of some key observations that the committee observed during reviewing of the Budget Estimates for the 2016/2017 Financial Year. One of the observations under ministry of water and irrigation were that the targets under the Programme based estimates for the FY 2016/2017 were different from the targets approved under the Budget Policy Statement 2016. Further,

3

there was a deviation in ceilings initially set by Parliament in the Budget Policy Statement 2016; this was also replicated in all the other Ministries Departments and Agencies under the Committee's purview.

The Committee had raised its concern over the lack of adherence to the BPS which is the policy underpinning the budget; The committee further observed that the water projects under the equalization fund had not been subjected to public participation and they did not respond to the Community Needs. The ongoing water development projects were transferred to be financed under the equalization fund and in some cases the equalization funds were acting as Counter funds for donor projects

The following were the recommendations that committee made:

- The Committee approves the proposed Budget estimates for the Financial Year 2016/2017;
- 2. The Committee notes that Water for Schools project has an allocation of Kshs. 530 million which intends to supply water services in ASAL areas and the target for FY 2016/2017 is to provide 100 schools in ASAL areas with boreholes. The Committee recommends that the project should not be confined to ASAL areas only but should be implemented nationally as there are other needy schools which are not in the ASAL areas;
- 3. The Committee notes that the country imports a substantial amount of granite products from China and therefore recommends that Kshs. 80 million be reallocated from the Kshs. 3 billion allocated to the Ministry of Mining to carry out the Nationwide Geo-physical survey, this funds will go towards carrying out granite assessment in Vihiga Western Kenya;
- 4. Due to the discrepancy in the revenue collected by the Ministry of Mining and that which is recorded by the

4

National Treasury, there is need to enhance accountability and transparency in the reporting of revenue collected by Ministries and state agencies. There should also be a clear status report on whether the Ministry is overestimating its revenue collections or whether there is revenue leakage on the part of the National Treasury.

- 5. The Committee requests for additional funding for the following:
 - i) The government should allocate an additional Kshs.
 887 million to offset salary pending bills in the 5 Regional Development Authorities mentioned and the Kenya Wildlife Service
 - ii) Allocate Kshs. 2.5 billion to the Lake Basin Development Authority whose new complex mall risks being auctioned over a loan owed to Cooperative Bank of Kenya
 - iii)Allocate Kshs. 580 million to Kimira- Oluch Smallholder's farm irrigation project for ongoing works
 - iv) Allocate Kshs. 4.83 billion to Kenya Wildlife Service to enable the agency offset the pending bills of human-wildlife conflict compensation.

After deliberations, the chairman thanked the chair and called upon Chair of Transport, Public Works and Housing to make his presentation.

- 2. *Chair of Transport, Public Works and Housing* highlighted some of the observations that the committee observed. The chair noted that his committee identified the following key projects under the 2016/17 budget. These projects were:
 - i. Ksh. 10 billion for LAPSSET fort the construction of 3 berths,

- ii. Mombasa Port Development Project Ksh. 5.5 billion for the completion of 30% of the 2nd terminal,
- iii. construction of 270 km under the standard gauge railway,
- iv. construction of 2000 relocation housing units,
- v. purchase of two ferries,
- vi. terminal construction at Suneka air strip,
- vii. construction of Malindi expansion project,
- viii. Bomet Airstrip Rehabilitation

The chair informed members that the committee agreed with the ceilings in the 2016/17 budget estimates and approved them as they were. The committee further recommended that a clear line of finance be provided for pertaining to programs falling under the State Department of Maritime Affairs. This will enhance transparency and effectiveness in the implementation of these projects as well as help in achieving its objectives of having Kenya as a maritime entity.

After the presentation by the chair of transport, the chairman invited members to comment on the presentation. Members queried the following:

- i. Commencement of Phase II of SGR
- ii. Whether SGR will pass via Karen as it heads to Naivasha
- iii. Reclassification of roads
- iv. Whether Gilgil Weigh Bridge could be relocated off road so as to ease traffic
- v. Road 2000
- vi. Low Volume Seal Roads batch and Annuity program

After deliberations, the chairman thanked the chair and called upon the vice-chair of Energy, Communication and Information to make his presentation.

3. *Vice-chair of Energy, Communication and Information* gave a brief summary of some of the notable observations that the committee observed. The Committee observed that Kenya had lost 100 percent of the Rwandan fuel export market and 30 percent of the Ugandan market to Tanzania due to diesel fuel adulteration. This was because of the difference in prices of diesel and kerosene in Kenya yet Tanzania had equal pricing for the two. The pricing was because of the difference in fuel taxes for diesel and kerosene and therefore the government should consider reviewing the taxes. In addition, the committee noted that the construction of Kitui coal power plant and Lamu power plant were in progress but the construction of a line to connect it to the national grid had not yet been started. Funding for the line from Kitui to Nairobi had not also been factored in the budget for 2016/17 or the medium term.

Despite the observations above, the committee noted that the estimates provided for the Ministry of Energy and Petroleum were sufficient for the FY 2016/17. Therefore, the committee recommended that the budget be approved as presented. The Ministry should therefore be allocated Ksh 122,341,435,359 which comprises of Ksh 2,169,703,644 for recurrent expenditure and Ksh 120,171,731,715 for development expenditure. The allocations for the programmes should also be maintained as presented in the programme based budget.

After the presentation by the vice-chair of Energy, Communication and Information, the chairman invited members to comment on the presentation. Members queried the following:

- i. Last Mile Connectivity project and the number of transformers per constituency
- ii. Exemption of VAT on postal services
- iii. Consideration of pricing Diesel and Kerosene the same price so as to prevent diesel fuel adulteration.

After deliberations, the chairman thanked the vice-chair of Energy, communication and information.

4. Chair of Administration and National Security gave a brief highlight of some key observations that the committee observed. The committee observed that there was need to conduct an audit to ascertain whether there was value for money in the Leasing programme for motor vehicles for the police and the National Administration given that the vehicles were fueled in specific outlets which were far apart particularly in far flung areas of North Eastern Region, North Rift among other areas. In the 2013/2014 financial year, the Government allocated Kshs. 1.2 billion for rapid development of 2,000 police housing Units through the National Housing Corporation. In the 2014/2015 financial year, the funds were directed through the Ministry of Lands, Housing and Urban Development. This unclear mode of disbursement had seriously affected housing projects within the Service. There is need to have the money disbursed through the

parent Ministry just like it is done for the Military, whose housing projects were being implemented through the Ministry of Defence.

The Committee recommended the following reallocations: -

- 1. Kshs. 100,000,000 is reallocated from 0601010 SP 1.1 Kenya Police Services under Policing Services Programme to National Cohesion and Integration Commission under sub-programme Peace Building, National Cohesion and Integration Commission (Planning Policy Coordination and Support Services programme) to facilitate cohesion and integration activities ahead of the 2017 General elections.
- 2. Kshs. 50,000,000 is reallocated from 0601010 SP 1.1 Kenya Police Services under Policing Services Programme to Government Printing Services 0603000 P3 to facilitate the modernization of equipment.
- 3. Kshs. 25,000,000 is reallocated from 0704000 State House Affairs, under head 1011001801, Headquarters to Public Service Commission, P.1 0725000 General Administration, Planning and Support Services to facilitate payment for gratuity for the secretariat staff and pension scheme.
- 4. Kshs. 80,000,000 is reallocated from SP2.1 Planning, Policy Coordination and Support Services under State Department of Interior to Independent Policing Oversight Authority to facilitate decentralization of its services by establishing five regional offices.
- 5. Kshs. 20 million is reallocated from SP2.1 Planning, Policy Coordination and Support Services under State Department of Interior to National Police Service Commission, 0620000 P.1 National Police Service Human Resource Management to effectively provide oversight and monitor the process of recruitment of Police Constables as stipulated in article 246 of the Constitution and also strengthen its Secretariat

Other Recommendations

6. The National Treasury should remit payments for civil servants directly to the National Hospital Insurance Fund (NHIF) rather than disbursing the same through the State Department of Public Service and Youth Affairs.

After the presentation, the chairman called upon members to react on the presentations. The members raised the following concerns:

- 1. Whether there was an allocation for Police Reservists
- 2. Whether there was an allocation to cater for the stipend for village elders

After deliberations, the chairman thanked the Chair of Administration and National Security and called upon Parliamentary Service Commission to make their recommendations. He informed members that the commission shall be presented by Senior Staff of Parliament.

MIN BAC/05/2016/03: MEETING THE PARLIAMENTARY SERVICE COMMISSION (PSC)

The PSC informed the Committee that Parliament Budget estimates for 2016/17 is Kshs. 31.996 billion. However, National Treasury wrote to Parliament stating that the ceiling for Parliament was Kshs. 24.68 billion and the budget estimates prepared did not use IFMIS to identify the available resources. The Committee was also informed that the Commission had a consultation with National Treasury during the approval of the Budget Policy Statement and they had agreed on a ceiling of Kshs. 29.4 billion. The additional funds requested in the FY 2016/17 estimates were to cater for:

- 3. 30 percent increment approved by PSC for Constituency Staff
- 4. The purchase of 40 acres of CPST land.
- 5. Kshs. 500 million to cater for payment certificates for the new office block being built.

After the presentation, the chairman called upon members to respond on the presentation made by PSC. Members raised various concerns regarding the services being delivered by the commission, delayed opening of the new office block for members and whether it was wise doing several development projects at once. Members also queried whether the commission was overstaffed.

The commission was able to respond to the queries and comments raised by members. The chairman informed the commission that he will take up the matter with National Treasury and query why there is a significant difference in Parliament Budget estimates for 2016/17.

MIN BAC/05/2016/04: ANY OTHER BUSINESS

The chairman thanked members for attending the meeting and informed members that during the next meeting the committee will continue to receive submissions from department committees on 2016/17 estimates. The meeting was adjourned at 5.30 pm. The next sitting will be on 31st May 2016.

SIGNED
CHAIRPERSON
DATE

MINUTES OF THE 4th SITTING OF THE BUDGET AND APPROPRIATIONS COMMITTEE (BAC) HELD AT ON WEDNESDAY, 25TH MAY, 2016 AT 10.00 AM AT BOMA HOTEL, NDOVU CONFERENCE HALL

PRESENT

(

. (

1. Hon. Mutava Musyimi,M.P-	Chairperson
2. Hon. Mary Emaase, M.P-	Vice Chairperson
3. Hon. Phillip Rotino, M.P	
4. Hon. Benjamin Langat, M.P.	
5. Hon. Ferdinand Waititu, M.P	
6. Hon. Jackson Kiptanui, M.P.	
7. Hon. Moses Ole Sakuda, M.P.	
8. Hon. Abdikadir O. Ahmed, M.P	
9. Hon. Abdulaziz Farah, M.P.	
10.Hon. Christopher Nakuleu, M.P	
11.Hon. Ben Momanyi, M.P	
12.Hon. Nelson Gaichuhie, M.P.	
13.Hon. Richard Onyonka, M.P	
14.Hon. Abdullahi Diriye M.P	
15.Hon. Ahmed.I. Abass, M.P	
16.Hon. Christopher Omulele, M.P.	
17.Hon. Francis Njenga, M.P.	
18.Hon. Gideon Ochanda, M.P.	
19.Hon. James K. Bett, M.P	
20.Hon. Jones Mlolwa, M.P.	
21.Hon. Joseph Limo, M.P.	
22.Hon. Kathuri Murungi, M.P	
23.Hon. Kenneth Okoth, M.P	
24.Hon. K.K Stephen Kinyanjui, M.P.	
25.Hon. (Maj.) Marcus Muluvi,M.P	
26.Hon. Muriuki Njagagua, M.P.	
27.Hon. Peter Weru, M.P.	
28.Hon. (Dr.) Reginalda Wanyonyi, M.P	
29.Hon. Samuel Gichigi, M.P.	
30.Hon. Tiyah Galgalo, M.P.	
31.Hon. Jonathan Lelelit, M.P.	

1

ABSENT

- 1. Hon. Ababu Namwamba, EGH, M.P
- 2. Hon. Edick Omondi Anyanga, M.P
- 3. Hon. (Dr.) Eseli Simiyu, M.P.
- 4. Hon. Jamleck Kamau, M.P.
- 5. Hon. Mohamed Shidiye, M.P.
- 6. Hon. Moses Lessonet, M.P.
- 7. Hon. Shakeel Shabbir, M.P
- 8. Hon. Yusuf Hassan, M.P.
- 9. Hon. Bady Bady Twalib, M.P
- 10.Hon. Daniel Nanok, M.P.
- 11.Hon. Denittah Ghati, M.P.
- 12.Hon. Dennis Kariuki, M.P.
- 13.Hon. James Gakuya, M.P.
- 14.Hon. Moses Kuria, M.P
- 15.Hon. Nasra Ibrahim, M.P.
- 16.Hon. Njogu Barua, M.P
- 17.Hon. Patrick Ole Ntutu, M.P.
- 18.Hon. Priscilla Nyokabi, M.P.
- 19.Hon. Richard Tongi, M.P

IN ATTENDANCE

- 1. Mr. Edward Ouko
- 2. Ms. Agnes C. Mite
- 3. Mr. Charles C. Mwitevi
- 4. Mr. Samuel Muchiri

IN ATTENDANCE

- 1. Mr. Kamau Thugge
- 2. Mr. Geoffrey Mwau
- 3. Mr. Wohoro Ndohho
- 4. Mr. Jackson Kinyanjui
- 5. Mr. Geoffrey Malombe
- 6. Mr. Samuel Kiiru

AUDITOR GENERAL OFFICE

Auditor General Member Member Member

NATIONAL TREASURY

Ps. National Treasury Member Member Member Member Member Ms. Miriam
 Mr. Wambugu Samuel
 Mr. Francis Anyona
 Mr. Musa Kathanje

IN ATTENDANCE

- 1. Mr. Robert Nyaga
- 2. Ms. Lucy Makara
- 3. Mr. Fredrick Muthengi
- 4. Mr. Benjamin Ng'imor
- 5. Mr. Joseph Ndirangu
- 6. Mr. James Chacha
- 7. Mr. Danson Kachumbo
- 8. Ms. Esther Ngechu
- 9. Mr. Vitalis Ndambuki

Member Member Member Member

BUDGET COMMITTEE

SECRETARIAT

Chief Fiscal Analyst Chief Fiscal Analyst Principal Fiscal Analyst/ Clerk Fiscal Analyst II Fiscal Analyst III Fiscal Analyst III Fiscal Analyst III Sergeant at. Arms Office Attendant

AGENDA

- 1. Preliminaries / Confirmation of Agenda
- 2. Parliamentary Budget Office analysis on Auditor General Budget for 2016/17
- 3. Meeting with the Office of Auditor General
- 4. Meeting with National Treasury
- 5. Any Other Business

MIN BAC 04 / 2016/01: PRELIMINARIES

The Chairman called the meeting to order at 10.00 a.m. and opened it with a word of prayer. The Committee was informed that it had invited the Auditor General and National Treasury to appear before the Committee. The Auditor General was invited to discuss the ceilings of his office for 2016/17 budget estimates and also comment on the progress of the report of Socio- Audit of the 2010 Constitution.

The National Treasury had been invited to discuss issues raised during the previous committee meetings such as the ceilings in the 2016/17 estimates not being in tandem with the Budget Policy Statement, 2016 and to also comment on how the projects were identified in FY 2016/17 Estimates of Revenue to and Expenditure from The Equalization Fund.

MIN BAC 04/ 2016/02: PARLIAMENTARY BUDGET OFFICE (PBO)ANALYSIS ON AUDITOR GENERAL 2016/17 BUDGET ESTIMATES

The Parliamentary Budget Office was invited to make a presentation on the analysis of estimates of recurrent and development expenditure of Auditor General for the financial year 2016/17 and medium term.

The analysis observed that Audit Report for FY 2014/15 had not been submitted to National Assembly and according to the Constitution, the Auditor General is expected to give reports on audit of government six months after the closure of the financial year.

The presentation also noted that there was non- adherence to House resolutions on Budget Policy Statement, 2016. The construction of office headquarters of Auditor General has been on-going since 2013/14 when the land was purchased and that it may take longer based on the current funding levels.

Finally, it was noted that the office had Pending bills amounting to Kshs. 261.7 million. The pending bills take the first charge in the succeeding financial often derail planned development and recurrent activities therefore compromising service delivery.

MIN BAC 04 / 2016/03: MEETING WITH OFFICE OF AUDITOR GENERAL

The Auditor General thanked the Committee for the invitation extended to his Office and took them through the budget estimates for his office for FY 2016/17. The Committee was informed that the Auditor General office requested for additional expenditure of Kshs. 1 billion over and above the submitted estimates in the recurrent expenditure as well as Kshs. 750 million over and above the development expenditure.

The additional Kshs. 1 billion for recurrent expenditure was as follows:

i.	Specialized Audits	Kshs. 200 Million
ii.	Audits	Kshs. 372 Million
iii.	Hire of additional staff	Kshs. 140 Million

iv. Operating and administrative Expenses Kshs. 288 Million

The additional Kshs. 750 million for development expenditure was to acquire **Hub Offices** as follows:

i	Nakuru	Kehe	150 Million
1.	INAKUIU	15115.	100 minion

ii.	Kisumu	Kshs. 150 Million
iii.	Eldoret	Kshs. 150 Million
iv.	Mombasa	Kshs. 300 Million

After the presentation, the chairman called upon members to comment on the budget estimates. Members queried on:

- 1. Whether the office of Auditor General audited the donor funds
- 2. They noted with concern wastage of public funds especially at County level
- 3. Issues regarding pending bills
- 4. The Audit was Value for Money

The Auditor General was able to respond on most of the comments and questions asked by the Committee members. Thereafter the Chair, called upon him to comment on the leaked draft report of the Socio- Audit of the 2010 Constitution.

The Auditor General informed the committee, that the leaked draft report did not come from his office. However, he informed members that they had sent several drafts for peer review. He said that the possible leakage could have been as a result of the ongoing peer reviews on the document. He informed the committee that the final draft report was sent to National Treasury for comments and thereafter will be submitted to the National Assembly.

MIN BAC 04 / 2016/04: MEETING WITH NATIONAL TREASURY

The chairman called upon the National Treasury to make their presentation which highlighted on performance of FY2015/16 and its impact on the FY 2016/17budget, the macroeconomic fundamentals underlying the preparation of the FY2016/17 Budget and the Medium Term, linkage between the FY2016/17 Budget and the second Vision 2030 Medium Term Plan (MTP11), the basis of deviation of the overall estimate from the 2016 approved BPS ceilings and the National Treasury Comments on the 2016/17 Parliamentary Service Commission and Judiciary Budgets in line with Section 37(b) of the PFM Act,2012.

National Treasury informed the Committee that they had aligned programmes to reflect the new ministries and state departments. This was as a result of the reorganization of Government late last year and the issue of Executive Order No. 1/2016 by the Presidency in May 2016. The Committee was informed that

in the process of this re-organization, new votes will be created and some programmes and sub-programmes will be moved from one vote to another.

National Treasury also informed the committee that KRA has VAT backlog, of which Kshs. 11.28 billion which was payable and that they are exploring modalities of settling the arears within the FY 2016/17 budget. Finally, the National Treasury informed the committee that there is a proposal to consolidate all the legal fees across the government and allocate them under the State Law Office and Department of Justice. In addition, there was a proposal to consolidate all payments of subscriptions and international obligations across the government under the National Treasury to ensure not only compliance to international contractual obligations but also timely payment. After the presentation, the chair called upon members to comment on the presentation.

Members' concerns were:

- 1. Will the election mood currently being experienced in the country dampen the envisaged GDP growth rates of 6 percent in 2016?
- 2. Funding for political parties
- 3. Why there was no public consultation in regards to the projects identified in FY 2016/17 Estimates of Revenue to and Expenditure from The Equalization Fund
- 4. Why there was low absorption of donor funds

National treasury was able to respond to the comments and questions raised by the Committee. The Chairman said that the issues were weighty and there was need for National Treasury to appear before the committee again before the committee tables its report.

MIN BAC 04 / 2016/05: ANY OTHER BUSINESS

The chairman informed members that in the next sitting the Committee will be receiving the departmental committee reports on the estimates at County Hall, Parliament Buildings. Thereafter the chairman thanked members for the support and adjourned the meeting at 5.30 pm.

SIGNED.
CHAIRPERSON
DATE

.

(

υ.

(

DEPARTMENTAL COMMITTEE RECOMMENDATIONS

DEPARTMENTAL COMMITTEE ON COMMITTEE ON JUSTICE AND LEGAL AFFAIRS

A. Proposed Reductions

- Reduce recurrent allocation for 'Management of Electoral Process Programme' under Independent Electoral and Boundaries Commission (IEBC) by Kshs. 400 million. The reduction will be from the following:
 - i. Provision for legal fees under the Cost of Compliance and Litigation by Kshs. 200 million
 - ii. Printing, Advertising and information supplies and services under the Voter Education by Kshs. 200 million

B. Proposed Increments

- 2. Increase recurrent allocation for 'Governance, Legal Training and Constitutional Affairs Programme' under State Law Office and Department of Justice by Kshs. 300 million. The increment is for the following:
 - i. Kenya School of Law by Kshs. 120 million for subsidization of tuition fees charged
 - ii. Council of Legal Education by Kshs. 80 million for subsidization of examination fees charged
 - iii. Kenya Law Reform Commission by Kshs. 100 million.
- 3. Increase recurrent allocation for Public Prosecution Services Programme under Office of the Director of Public Prosecution by Kshs. 100 million. The increment will be used as seed money for car loan and mortgage scheme.

DEPARTMENTAL COMMITTEE ON NATIONAL ADMINISTRATION AND SECURITY

A. Proposed Reallocations

- 4. Reallocate Kshs. 50 million under 'Policing Services Programme' to 'Government Printing Services Programme' in State Department of Interior to facilitate the modernization of equipment.
- 5. Reallocate Kshs. 100 million under 'Policing Services Programme' to 'Planning Policy Coordination and Support Services Programme' in the State Department of Interior. This will be for National Cohesion and Integration Commission to facilitate cohesion and integration activities ahead of the 2017 General elections.

B. Proposed Reductions

 Reduce recurrent allocation under 'State House Affairs Programme' in Presidency by Kshs. 25 Million. 7. Reduce recurrent allocation under 'Planning, Policy Coordination and Support Programme' in State Department of Interior' by Kshs. 100 million.

C. Proposed Increments

- 8. Increase recurrent allocation under 'General Administration, Planning and Support Services Programme' in Public Service Commission by Kshs. 25 million to facilitate payment for gratuity for the secretariat staff and pension scheme.
- 9. Increase recurrent allocation for Independent Policing Oversight Authority by Kshs. 80 million to facilitate decentralization of its services by establishing five regional offices.
- 10. Increase recurrent allocation for National Police Service Commission by Kshs. 20 million to effectively provide oversight and monitor the process of recruitment of Police Constables as stipulated in article 246 of the Constitution and also strengthen its Secretariat.

DEPARTMENTAL COMMITTEE ON LABOUR AND SOCIAL WELFARE

A. Proposed Reallocations

- 11. Reallocate Kshs. 251.7 million under 'General Administration Planning and Support Service Programme' in State Department of Labour to 'the following programmes:
 - Social Development and Children Services Programme' Kshs. 170 million. of which Ksh 50 million is for creating a comprehensive legal framework for social protection cash transfers programmes and Kshs 120 million as current grant to Child Welfare Society of Kenya (CWSK) for children emergency response and rescue services.
 - ii. National Social Safety Net Programme Kshs. 81.7 million. This will be for contracted professional services to undertake an impact assessment survey.

DEPARTMENTAL COMMITTEE ON HEALTH

A. Proposed Reductions:

- 12. Reduce Kshs 245 million in Ministry of health under General Administration, Planning and Support Services Programme. This consists of Kshs. 200 million meant for the upgrade of health centers in slums and Kshs. 45 million allocated for emergency interventions.
- 13. Reduce Kshs 250 million in Ministry of health under General Administration, Planning and Support Services Programme allocated to Social Health Insurance.

B. Proposed Increments:

14. Increase Kshs. 115 million in Ministry of health under National Referral and Specialized Services programme as capital grants to Kenyatta National Hospital (KNH) to cater for personnel emolument (Kshs 70 Million for recurrent) and establishment of a critical care unit (Kshs 45 Million for development).

- 15. Increase Kshs. 250 million in Ministry of health under Preventive, Promotive and Reproductive Maternal Neonatal Child and Adolescent Health (RMNCAH) programme of which Kshs. 200 million to operationalize the National Cancer Centre programme and Kshs. 50 million for Family Planning.
- 16. Increase Kshs. 130 million in Ministry of health under Health, Research and Development programme towards expansion of Kenya Medical Training Colleges.

DEPARTMENTAL COMMITTEE ON EDUCATION, RESEARCH AND TECHNOLOGY

A. Proposed Reductions:

- 17. Reduce Kshs. 15.79 million in State Department for Basic Education under the following programmes:
 - i. General Administration, Planning and Support Services by Kshs. 11,936,798
 - ii. Primary Education by Kshs. 2,646,360
 - iii. Secondary Education by Kshs. 1,127,970
 - iv. Quality Assurance and Standards by Kshs. 86,985
- Reduce Kshs. 491,000 in State Department for Vocational and Technical Training under the programme Technical, Vocational Education and Training
- 19. Reduce Kshs. 1.94 million in State Department for University Education under the following programmes:
 - i. General Administration Support and Planning by Kshs 1,369,570
 - ii. Research, Science, Technology and Innovation by Kshs 316,050
 - iii. University Education by Kshs 261,065
- 20. Reduce Kshs. 1.54 million in Teachers Service Commission under General Administration Support and Planning Programme.
- 21. Reduce Kshs. 260 million in the State Department for University Education under the University Education Programme for the following universities:
 - i. Egerton University by Kshs. 50,000,000
 - ii. Moi University by Kshs. 50,000,000
 - iii. Maseno University by Kshs. 50,000,000
 - iv. Kisii University by Kshs. 50,000,000
 - v. Technical University of Kenya by Kshs. 30,000,000
 - vi. Technical University of Mombasa by Kshs. 30,000,000

C. Proposed Increments:

- 22. Allocate Kshs. 260 million to the State Department for University Education under the University Education Programme for the establishment of Turkana University College which will be a constituent college of Masinde Mulire University.
- 23. Add Kshs 19.8 million to the State Department for University Education under Research, Science, Technology and Innovation Programme for Biosafety Appeals Board.

DEPARTMENTAL COMMITTEE ON AGRICULTURE, LIVESTOCK AND COOPERATIVES

A. Proposed Reduction:

24. Mr. Speaker, the Committee recommends a reduction of Kshs. 350 million from the State Department for Agriculture under Crop Development and Management Programme meant for fertilizer subsidy.

C. Proposed Increment

25. The Committee recommends an increment of Kshs 350 million to State Department for Livestock under livestock resources management and development programme for Embryo Transfer Programme in the Agriculture Development Cooperation (ADC) Lanet Farm

DEPARTMENTAL COMMITTEE ON FINANCE, PLANNING AND TRADE

A. Proposed Reductions (- KSh. 3.8725 Billion)

- 26. Reduce capital allocation Kshs 1.335 billion under industrial development and investment programme in State Department for Investment and Industry from the following:
 - i. Freeport and Industrial Parks by Kshs. 300 million
 - ii. Kenanie Leather Industrial Park by Kshs. 235 million
 - iii. Ease of Doing Business by Kshs. 250 million
 - iv. Athi River Textile by Kshs. 500 million
 - v. Modernization of RIVATEX by kshs. 50 million
- 27. Reduce capital allocation in Ministry of Tourism, Kshs. 50 million under Tourism Development and Promotion Programme from the Rehabilitation of Tsavo Ballroom
- 28. Reduce capital allocation in State Department for Trade, Kshs. 30 million under Trade Development and Promotion Programme from the Maragua Warehouse.
- 29. Vote 1031/32: Ministry of Devolution and Planning (KSh. 657.2 million)
 - i. Reduce KSh. 192 million of the proposed capital expenditure from the State Department for Special Programmes for Special Initiatives Programme under Model Street Family Rehabilitation Centre.
 - ii. Reduce KSh. 389 million of the proposed capital expenditure in the State Department of Planning and Statistics from National Statistical Information Service programme under Kenya Statistical Programme for Results.

iii. Reduce KSh. 76.2 million of proposed recurrent expenditure from State Department for Devolution under General Administration, Planning and Support Services Programme for Headquarter Administrative Services.

1071 The National Treasury (KSh. 1.8003 billion)

- 30. Reduce capital allocation Kshs. 436.9 million under General Administration, Planning and Support Services Programme from the following:
 - i. Rehabilitation and Expansion of Herufi Data Centre by Kshs. 220.7 million
 - ii. Upgrading, Integration of Pension Management by Kshs. 31 million
 - iii. Equity and subscriptions in International Financial Institutions by Kshs. 47.7 million
 - iv. Establishment of secure and coordinated border control by Kshs. 17 million
 - v. Treasury-Bima-Herufi Security System car scanners, fire system, CCTV by Kshs. 10.5 million
 - vi. State Officers and Public Officers Car Loan Scheme Fund by Kshs. 100 million

vii. Public Sector Accounting Standards Board by Kshs. 10 million

- 31. Reduce capital allocation Kshs. 1,213.4 million under Public Financial Management Programme from the following:
 - i. Renewal of Oracle Licences, Annual support for IFMIS Applications and Hardware by Kshs. 100 million
 - ii. Development, Implementation of IFMIS Academy & Oracle SOA Suite by Kshs. 100 million
 - iii. Installation, Operationalization of Data Recovery by Kshs. 456.4 million
 - iv. Provision of Procure to Pay –System Integration for Parastatals by Kshs. 400 million
 - v. The National Sub-County Treasury Services by Kshs. 157 million
- 32. Reduce capital allocation Kshs. 150 million under Economic and Financial Policy Formulation & Management Programme from Professional capacity development for policy analysts.

B. Proposed Increases (KSh. 3.8725 Billion)

Vote 1172: State Department for Investment and Industry

- 33. Increase KSh. 120 million to Industrial Development and Investment Programme for the following:
 - i. Numerical Machining Complex (NMC) by Kshs. 50 million for modernization and expansion of foundry plant and fabrication workshop.
 - ii. Industrial Development and Investment by Kshs. 50 million for Revival of Kisumu Cotton Millers (KICOMI) textile factory in Kisumu
 - iii. Kenya Accreditation Service (KENAS) by Kshs. 20 million for accreditation of motor vehicle inspection centre.

- 34. Increase KSh. 960 million to Standards and Business Incubation Programme for the following:
 - i. Kenya Industrial Research Development Institute (KIRDI by 160 million). Towards enhancement of research and development.
 - ii. Kenya Anti-Counterfeit Agency by Kshs. 50 million to be used for acquisition of regional exhibits warehouses for seized goods.
 - iii. Kenya Industrial Estates (KIE) by Kshs. 650 million for onward lending to the SMEs in manufacturing sector
 - iv. Kenya Industrial Property Institute (KIPI)by Kshs. 50 million towards digitization of intellectual property rights administration infrastructure
 - v. Constituency Industrial Development Centres (CIDCs) by Kshs. 50 million for equipping of Constituency Industrial Development Centres
- 35. Increase KSh. 70 million to General Administration, Planning and Support Services Programme for Purchase of project vehicles at the Ministry headquarters
- 36. Increase KSh. 30 million to State Department for Cooperatives under 'Cooperative Development and Management Programme' for Sacco Societies Regulatory Authority (SASRA) towards development and implementation of risk based supervision framework.
- 37. Increase KSh. 1.5925 billion to the State Department for Planning and Statistics for Lake Basin Development Authority (LBDA) towards payment for pending bills for construction a mall in Kisumu.

Vote 1181: Ministry of Tourism

- 38. Increase KSh. 800 million for Tourism Development and Promotion Programme for the following:
 - i. Tourism Finance Corporation by Kshs. 600 million for onward lending in line with the corporation's mandate
 - ii. Ronald Ngala Utalii College by Kshs. 200 million for construction and civil works
- 39. Increase KSh. 300 million to Trade Development and Promotion towards the construction of access road to Meru National Park

DEPARTMENTAL COMMITTEE OF LANDS

Proposed Increment

40. Increase vote 1112 - Ministry of Lands & Physical Planning, by KSh. 200 million, of which KSh. 90 million is for the settling people in Lekiji farm in Laikipia (Land settlement program) and KSh. 110 Million for the construction of land registries in Kajiado West and Nyandarua west district, both under Land Policy and Planning Program.

Proposed reductions

41. Reduce vote 2021 - National Land Commission, by KSh. 200 million from the National Land Information Management System Program to vote 1112 Ministry of Lands and Physical Planning (Land policy & Planning Program) for Lekiji farm settlement.

Proposed reallocations

- 42. Reallocate KSh. 100 million under vote 2021 National Land Commission, from National Land Information Management System Program, to the Land Dispute and Conflict Resolutions Program in the National Land Commission;
- 43. Reallocate KSh. 300 million under vote 1112 Ministry of Lands & Physical Planning, from Land Policy and Planning Program (Development planning and Land reform sub-program) to Land Policy and Planning Program (land settlement sub program and Physical Planning) to resettle people in Lekiji Farm in Laikipia County;

DEPARTMENTAL COMMITTEE OF ENVIRONMENT & NATURAL RESOURCES Proposed reallocations

- 44. Reallocate KSh. 1.4 billion from State Department for Water Services, National Water Conservation & Pipeline Corporation (Water Resources Management program) to Water Services Boards under (Water Resources Management Program) for water harvesting and ground water exploitation. The water services boards include:
 - i. Coastal water services boards KSh. 200 million
 - ii. Rift Valley water services boards KSh. 200 million
 - iii. Northern water services boards KSh. 200 million,
 - iv. Lake Victoria North water services boards KSh. 200 million
 - v. Lake Victoria South water services boards KSh. 200 million
 - vi. Tana Athi water services boards, KSh. 200 million
 - vii. Tana water services boards KSh. 200 million
- 45. Reallocate KSh. 80 million in Ministry of Mining from nationwide airbone Geo-physical survey in Mineral Resource Development Program to carrying out granite assessment in Vihiga, Western Kenya.

REPUBLIC OF KENYA



PARLIAMENTARY SERVICE COMMISSION PARLIAMENTARY BUDGET OFFICE

UNPACKING THE ESTIMATES OF REVENUE AND EXPENDITURE FOR 2016/17 AND THE MEDIUM TERM

May 2016

Disclaimer

The Parliamentary Budget Office (PBO) is a non-partisan professional office of the Parliament of the Republic of Kenya. The primary function of the Office is to provide professional advice and objective analysis in respect of the budget, finance and the economy.

© Parliamentary Budget Office, 2016 For more information, contact: The Director, Parliamentary Budget Office Parliament of the Republic of Kenya Protection House, 10th Floor P.O. Box 41842 – 00100 GPO NAIROBI, KENYA

Tel: +254-20-222-1291 Fax: +254-20-243-694 Email: <u>pbo@parliament.go.ke</u>

TABLE OF CONTENTS

.

(

TAB	LE OF CONTENTS	1
THE	KEY MESSAGE	II
I. 1	INTRODUCTION	
1.1		1
1.2	Criteria for Assessing the 2016/17 Medium Term Budget	2
II. I	LEGAL COMPLIANCE OF BUDGET ESTIMATES OF 2016/17	
III.	MACROECONOMIC ENVIRONMENT UNDERPINNING THE 2016/17 BUDGET.	6
3.1	Introduction	6
3.2		6
3.3		9
3.4		
3.5		
IV.	DEBT AND DEFICIT FINANCING	
4.1	Deficit financing	
4.2	Debt	
4.3	Debt Sustainability Analysis	
V.R	REVENUE PERFORMANCE AND OUTLOOK	
VI.	EXPENDITURE FRAMEWORK UNDERPINNING THE 2016/17 BUDGET	
6.1	Analysis of 2016/17 Program Based Budgeting	20
6.2	Analysis of the Fiscal Framework	
6.3	Comparison of the 2016/17 Budget Estimates to the Approved BPSCeilings	
6.4	Analysis of Development Expenditure Budget	
6.5	Estimates of Expenditure on Consolidated Fund Services (CFS)	
VII.	LINKING THE FIVE PILLARS IN THE 2016 BPS TO 2016/17 BUDGET ESTIMATE	ES 30
VIII.	ESTIMATES FOR THE EQUALIZATION FUND FOR 2016/17	
IX.	ANNEXTURES	
Ann	ex 1: Sample of Development Projects and Project Data Profile	
Ann	ex 2: Priority Areas in the 2016/2017 Budget and the Medium Term	
	ex 3: Critical Areas Funded in the Estimate That Were Not Funded in the 2016 BPS	

THE KEY MESSAGE

- ✓ The total level of compliance is 57.14 percent; key concerns include lack of clarity on whether the public was consulted as there is no report that informs how the views of the public was factored in the 2016/17 budget estimates.
- ✓ The resolution of the House on the BPS 2016 approved a total expenditure of Ksh. 1,498.4 billion; this included Ksh 1.451.2 billion for the National Government, Ksh 29.4 billion for Parliament and Kshs. 17.8 billion for the Judiciary. However, all the three arms of government did not abide to these ceilings when preparing their estimates. In overall terms, the budget increased by Kshs.132.9 billion to stand at Kshs.1, 678.4 billion.
- ✓ GDP growth estimate of 6.0 percent in 2016 is unlikely to be met due to exogenous shocks such as the 2017 election's fever coupled with weak outlook of global economy. Overall, the budget for 2016/17 appears to build on policies that have been put in place in the previous years and expenditure has increased broadly in line with these policies. In 2016, the pace of growth is therefore likely to remain, on average, on the same level as what was recorded in 2015 (5.6 percent). This is expected to rise to about 5.8 percent in 2017.
- ✓ Realistic macroeconomic projections underpinning any budget provide the building blocks of a reasonable resource envelope. This in turn gives credibility to the budget and avoids adjustments in the course of the year. The 2016/17 resource envelope forecast is based on weak fundamentals emanating from an optimistic GDP forecast amid uncertainties with regard to absorptive capacity of donor funded development expenditure.
- ✓ The principle behind the resolution of the House and the guidelines from Treasury to have the development budget to include a list of projects reconcilable to development budget estimates was so as to ensure it is possible to have adequate information on all projects, including the spatial distribution. The list that has been provided is not comprehensive as it does not show the total cost of the project, the start date; the actual allocation to date and the balance. In addition, there are some projects that have allocations even in the financial years that are beyond their completion dates and are more than their total costs.
- ✓ Despite enhanced investment in agriculture, the country is yet to achieve food security and with inadequate rainfall over most parts of the country, there is a high likelihood of food shortage and high food prices.
- ✓ The declining number of tourists is a worrying trend to the economy in terms of loss of jobs and reduced foreign exchange earnings.

- ✓ Debt policies are not well articulated therefore it is hard to evaluate whether fiscal consolidation will be achieved or not. In the BPS, 2016, the domestic borrowing for financial year 2016/17 was projected at Ksh. 197.6 billion; however, in the estimates submitted the domestic debt is set to rise by Kshs.43.5 billion to Ksh. 241.1 billion. This clearly shows the budget is not driven by any policy as the aspirations as espoused in the BPS on fiscal consolidation were not adhered to. A case in point is that the 2016/17 deficit, including grants is projected to stand at 10.1 percent.
- ✓ The level of debt in Kenya is approaching unsustainable levels and is expected already the ratio of debt service to revenue has reached its limit of 30 percent and is expected to bypass its limit in the 2017 by 4.7 percentage points on account of debt redemptions and interest rate costs that are expected to rise substantially in the FY 2017/18.
- ✓ The implementation of Program Based Budgeting (PBB) was to ensure that budget is based on expected results. In an art shell, PBB was supposed to focus on expected services and goods rather than the inputs. A review of the estimates in particular the program based estimates its clear that there is inconsistency between the narrative in estimates and the targets in the programmes as provided in the estimates. In addition, a number of ministries their performance targets in most cases are not SMART (Specific, Measurable, Achievable, Realistic and Time bound)
- ✓ The 2017 pre-election mood has set in too early. The country will benefit more if its citizenry engage more of their time in activities for creating more wealth than those related to activism and that reduce the wealth already created leading to loss of income in some sectors.

I. INTRODUCTION

- 1) The 2016/17 budget estimates submitted to National Assembly for approval are the 4th under the current administration. The theme for this year's budget estimates is "sustaining prosperity in a volatile global economy". The budget has been prepared against a backdrop of uncertainties caused by both the external and internal factors affecting the macroeconomic environment of Kenya's economy. The weak global economic outlook occasioned by a decrease in aggregate demand in Europe and China, the strengthening of the US dollar and decrease in commodity prices could negatively affect the country's export earnings.
- 2) Regionally, Kenya is slowly losing its comparative advantage of being a hub of the region. This is a result of policies that are not in tandem with its East African counterparts. As seen recently, Uganda has decided to build its crude-export pipeline through Tanzania. Furthermore, the country is operating a deficit which is large, which means it may be difficult for the country to achieve a 3 percent fiscal deficit in 2021 as required in the criterion for macroeconomic convergence of East Africa economies.
- 3) The slowdown in development programmes that has been caused by low revenue collection as well as delay in exchequer issues, has also brought forth uncertainty as to whether the numerous projects in the various sectors of the economy are attainable within the specified timeframe in various policy documents. In addition, the election mood currently being experienced as the country is gearing itself for the 2017 general elections have dampened the investment mood of the country as most investors are practising the wait and see approach.

1.1 Legal basis for the Submission of the Budget Estimates

- 4) The submission and approval of the 2016/17 budget estimates by National Assembly is anchored in the Constitution pursuant to Article 221, the Public Finance Management ((PFM) Act, 2012 (section 38), Public Finance Management Act (PFM) Regulations and Standing Orders. The National Government and Judiciary submitted their respective budget estimates pursuant to Article 221(3) to Parliament on the 28th of April 2016 while Parliament submitted its budget estimates to National Assembly on the 27th April 2016.
- 5) The analysis of the 2016/17 Budget Estimates shall be divided as follows: Introduction and Legal Underpinning, Macroeconomic Environment underpinning the 2016/17 budget, Fiscal Framework for 2016/17, Government transformation programs, Highlights of Ministerial Expenditures, Analysis of CFS Expenditures and Analysis of Equalization fund.

1.2 Criteria for Assessing the 2016/17 Medium Term Budget

- 6) The analysis identifies and employs various overarching criteria with a view to assess and gauge the responsiveness of the 2016/17 medium term budget with respect to some of the measures outlined and expected performance. The aim of the criteria is to reinforce and underscore major strength of the budget but also highlight gaps and inadequacies that have in the past contributed and pose fiscal and budgetary risks that need to be addressed in line with international best practices. Listed below are five key criteria for overall assessment in which the analysis further expounds in the various sections:
 - (i) Comprehensiveness, Clarity and credibility: It is critical to assess whether the Budget as designed and submitted is within clear and credible limits for fiscal policy, quality of assumptions underpinning macroeconomic outlook as well as revenue projections upon which the expenditure framework is premised. Budget credibility also focuses on consistency between proposed allocation and expected targets with comparisons on past programme and fiscal and macroeconomic targets and performance
 - (ii) Alignment with medium-term priorities and approved 2016 Budget Policy Statement (BPS: This criterion is a critical indicator to assess whether the estimates of Revenue and Expenditure are aligned with the medium-term strategic priorities of government as provided for in the thematic pillars underpinning the Medium Term Budget Policy Statement. This is necessary to highlight allocations towards unplanned interventions at the expense of ongoing projects and programmes that are underfunded and unfunded. In addition, it is important to gauge to what extent the Budget Policy Statement guided the preparations of the estimates.
 - (iii)Efficacy of capital budgeting framework: The areas under focus under the capital budgeting framework is to evaluate whether outlined interventions meet the national development needs in a cost-effective approach especially where in the past allocations to some projects and programmes lack evidence of appraisal and evaluation profile. The analysis highlights project whose benefits have been delayed or are taking long to be implemented despite provisioning over the years. The assessment also reviews the adequacy of capital projects data beyond the traditional approved/proposed allocations which to a larger extent informs the constitutional imperatives of transparency and accountability in the use of public finances. Moreover, the push for development interventions to be assessed on account of asset creation or renewal necessary for meaningful and sustainable growth is critical. The criterion also highlights on cases of externally funded component that have registered below target absorption rate on account of low disbursements or poor utilization that further occasion additional costs in form of forgone opportunities and cost overruns.

- (iv)Justification of the allocations: The goal is to assess whether the budget estimates provide for comprehensive, accurate and reliable account of the public finances.
- (v) Quality of proposed management and monitoring of the Budget: The intention is to assess for concrete plan to manage, execute and monitor the commitments made in FY 2016/17 Budget in comparison with current budget under implementation. This is partly informed by the experiences of in year adjustments through revised estimates where annual approved spending plans are subjected to reallocations not in tandem with expected outputs and targets putting into question the realism of the budget as designed and executed, and new impetus to deepen national government budget reforms as well as the boosting nascent efforts at sub national levels.

II. LEGAL COMPLIANCE OF BUDGET ESTIMATES OF 2016/17

7) Table 1: below shows a review of the adherence of the submitted budget estimates to legal provisions.

Key Element	Detailed Requirements	Legal Provisions	Compliance Rate	Comments
1. Timelines: Were the estimates of	1.1 National Government	Constitution, PFM Act,	2.5 out of 2.5	National Government submitted their estimates on 28th April, 2016
2016/17 and medium term submitted to the	1.2 Parliamentary Service Commission	PFM Regulations	2.5 out of 2.5 2.5 out of	Parliament submitted their estimates on 27 th April, 2016 Judiciary submitted their estimates on
National Assembly on time? i.e. by 30th April.	1.3 Judiciary	Standing Orders	2.5	28th April, 2016
2.Comprehensivenes s of the estimates and related documents:	2.1 The ceilings approved in the report on 2016 Budget Policy Statement, shall serve as the basis of the expenditure ceilings for 2016/17 and medium term		1.0 out of 2.5	Most of the ceilings were not adhered to See table 8 and 9
	 2.2 Fiscal responsibilities principles: explanation of how the budget relates to the principles. 		1.0 out of 2.5	Information provided for in the Budge Summary indicates that some of the principles such as the threshold of compensation to employees
	2.3 List of all projects been implemented in the financial year 2016/17 and the medium term		0 out of 2.5	There is no comprehensive list of a projects being funded leading to lack transparency and openness
	 2.4 Allocation to state corporations/all entities on those that are to receive appropriated funds 	1	2.5 out of 2.5	Information Provided
	2.5 Detailed estimated expenditure by vote and programme indicating both recurrent and development		2.5 out of 2.5	Information is provided
	expenditure 2.6 Summary of budget policies		1.5 out of	Some policies are not well articulate

Table 1: Review of adherence of budget estimates to legal provisions

Key Element	Detailed Requirements	Legal Provisions	Compliance Rate	Comments
	including policies on revenue, expenditure, debt and deficit 2.7 Information on revenue allocations to county governments from the national government's share, including conditional and	_	2.5 2.5 out of 2.5	Such as debt and revenues policies in the Budget Summary Information is provided
3. Financing	unconditional grants 2.8 Information on estimated revenue by broad economic classification 3.1 On anticipated deficit / surplus for	_	2.5 out of 2.5 1.0 out 2.5	Information has been provided Though the information is provided, the
proposals: Do the estimates provide reliable information of the	the financial year and the MT and the proposed source of financing 3.2 On loans and guarantees made to and by the national government,	PFM Act, PFM Regulations	1.5 out of 2.5	framework is may be based on unrealistic GDP growth level
government's financing of the budget?	including an estimate of principal, interest and other charges to be paid by the national government in the financial year in respect of those loans			paid in the financial year
	3.3 On payments to be made and liability to be incurred by the National Government for which an Appropriation Act is not required.		2.5 out of 2.5	Information has been provided.
	3.4 Information regarding payments to be made and liabilities to be incurred that need constitutional approval or legislative authority for such payments		1.5 out of 2.5	Limited information provided
Participation: Were the key stakeholders consulted during preparation of	4.1 Do the estimates comply with the CRA policy: on revenue allocated to, and expenditures projected from, the equalisation Fund over the medium term.	Constitution, PFM Act, PFM Regulations	0 out of 2.5	The criterion used by National Treasury does not comply with CRA recommendations
	 4.2 Did the National Government consult the public when preparing their estimates? 4.2 Did Dadiana dia dia dia dia dia dia dia dia dia di		0 out of 2.5	National Government have not attached a report that informs on the views of the public
	 4.3 Did Parliament consult the public when preparing their estimates? 4.4 Did Judiciary consult the public when preparing their estimates? 		0 out of 2.5 0 out of 2.5	Parliament have not attached a report that informs on the views of the public Judiciary have not attached a report that informs on the views of the public
recommendations by National Assembly on the BPS and	5.1 Memorandum explaining how the resolutions adopted by the National Assembly on the BPS have been taken into account	PFM Act, PFM Regulations	1.5 out 2.5	The memorandum has been included in the budget summary document but some of the resolutions were not adhered to.
budgets	5.2 A statement specifying the measures taken by the national government to implement any recommendations made by the National Assembly with respect to the budget for previous financial year or years.		1.5 out 2.5	No information provided after the year 2015/16
Total Level of Compliance	-	-	30.0 out of 52.5	57.14 %

Emerging Issues

- 8) A review of the documents submitted to National Assembly indicate that there are some issues of concern in regards to the extent of its adherence. These issues are:
 - *i)* The spending agency ceilings in the adopted report BPS by the House were not adhered to as required under section 25(8) and 27(4) of the PFM Act and PFM Regulations respectively.
 - *ii)* Some of the fiscal responsibility principles spelt out in PFM section 15 and PFM Regulations 26 (1) have not been adhered to. The 2016/17 budget estimates have failed to factor in compensation to employees of state owned enterprises. Furthermore, revenues are unrealistic. The revenues projected are not in tandem with the forecasted revenues in Budget Policy Statement, 2016.
 - iii) The memorandum by the Cabinet Secretary explaining resolutions adopted by National Assembly on the BPS, indicates that some of the resolutions were not adopted. The resolutions not adopted include: The house resolved Kshs. 1 billion for Economic Stimulus Programme (ESP) however they were allocated Kshs. 0.5 billion. In addition, although a list of projects has been provided in the development estimates, it's difficult to evaluate the new and ongoing projects.
 - *iv)* Debt policies are not well articulated therefore it's hard to evaluate whether fiscal consolidation will be achieved.
 - *v)* There is no information in regards to the principle, interest and other charges for the new loans for the upcoming financial year.
 - vi) No publication of citizens' budget (Mwananchi's guide) on National Treasury Website as required under PFM regulations 6(2).

III. MACROECONOMIC ENVIRONMENT UNDERPINNING THE 2016/17 BUDGET

"Who is really feeling the 5.6 percent economic growth? It is perhaps a paradox that the continued economic growth of above 5 percent as witnessed in the past 5 years has not put a dent to poverty. Could this be because those who benefit from growth are often those who own wealth?" from the desk of a fiscal analyst

3.1 Introduction

- 9) The 2016/17 budget provides the opportunities that Kenya may exploit to achieve the Vision 2030 targets. For this to happen, there is urgent need for the country to put in measures on how to constrain its expenditure while still focusing on providing an investor friendly environment for the private sector to thrive. Factors which had been counted on to propel this growth include a stable macroeconomic environment with inflation remaining within the single digits and the exchange rate remaining stable as well as increased investment levels due to ongoing major development projects such as the Standard Gauge Railway, road construction and Geothermal development. This includes enhancing security and governance issues in order to enhance investor confidence and boost tourism as well as address corruption to enhance efficiency in utilization of public resources.
- 10) However, the 2016/17 budget has been prepared at a time when the country is grappling with serious internal and external challenges in its macroeconomic environment which may prevent it from becoming an Africa tiger. These include the following:

3.2Economic Growth

- 11) The Kenyan economy grew by 5.6% in 2015 up from 5.3% in 2014. The growth was largely supported by agricultural sector (30%), manufacturing sector (10.3%), transport and storage (8.4%), real estate (7.6%), wholesale and retail (7.5%), and financial and insurance activities (6.9%). Analysis of the GDP from an expenditure approach denotes that the economy has continued to be largely supported by private consumption (78.6%) while the government consumption supported only 14.5%.
- 12) The framework underpinning the 2016/17 Budget Estimates projects that the economy will expand in 2016 by 6.0% compared to 5.6% in 2015. The growth will be supported by a strong output in agriculture due to a stable weather outlook; completion of key infrastructure projects in energy, rail and roads; stronger consumer demand and private sector investment; and a stable macroeconomic environment. The government bases the growth on its progressive focus on the five pillars

- 13) Downside risks still linger. For instance, the trade balance is still not in the country's favor with the total imports being more than the total exports by about Kshs. 1 trillion. The only region where Kenya's trade balance has been improving over the recent past is the Middle East and other African countries while the trade balance with the Far East has drastically deteriorated. The increase in imports from the Far East is explained by the substantial increase in import expenditure for railway construction materials from China.
- 14) It is crucial to note the Kenya's trade balance with the EAC has been gradually reducing albeit still positive. This is because the country has experienced a slower growth of export to the EAC while the growth of imports has significantly improved thus raising a worrying trend. Unlocking Kenya's export potential, a high priority.

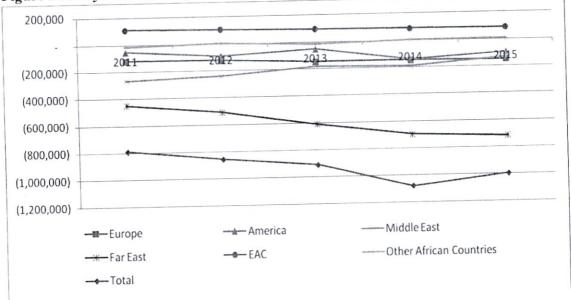


Figure 1: Kenya's Balance of Trade (Kshs. millions)

Source: Economic Survey 2016

- 15) In the international scene, the low projected growth is likely to dampen trade outlook:
 - i. In 2016, the Economy is poised to grown at 3.4 percent compared to the original forecast of 3.6 percent in January 2016.
 - ii. China is catching the cough, the growth forecast has been downgraded, and China is projected to grow at 6.3 percent amid huge capital outflows, slide in the currency and the summer stock market crush.
 - iii. In Europe, debt and unemployment levels continue to linger.
 - iv. Middle East and North Africa Region remains volatile in terms of oil shocks and political instability.

- v. In Sub-Saharan Africa, economic growth is expected to slow down to 4.5 percent in 2016 from 5.0 percent in 2015 due to subdued growth in the oil exporting countries due to declining oil prices; low commodity prices continue to have a negative knock on effect on Africa growth and particularly sluggish growth in South Africa presents a worrisome trend.
- vi. Close home, the challenges affecting key regional (EAC) infrastructure projects as well limited commitment to key aggregates underpinning the monetary convergence may limit Kenya's growth.
- 16) Based on the above, it is forecasted that the economy will grow at 5.6% in 2016. Despite the stronger projections by the National Treasury, risks to the outlook still remain evident. The country is still facing numerous macroeconomic challenges with the fiscal consolidation still a big challenge coupled with pressure on the domestic interest rates arising from the envisaged increase in expected domestic borrowing beyond the ceiling projected in the BPS 2016. With the 2017 elections closing in, it is projected that the economy will be largely supported by the private consumption which is poised to grow by 7.1% and government consumption by 4.1%. The export growth is expected to be modest at 4.1% while import is projected to growth by 7.1%.
- 17) Indeed, there are no significant policy adjustments to warrant growth leap of almost 400 basis points from 5.3 percent in 2014, 5.6 percent in 2015 to a projected growth of 6 percent in 2016. Thus economy likely to grow by 5.8 percent in 2016. The election fever may further dampen growth. Historically, election risk remains the greatest challenge going forward. From figure, 2 it is evident that election periods have coincided with low growth rates either during or after the election period

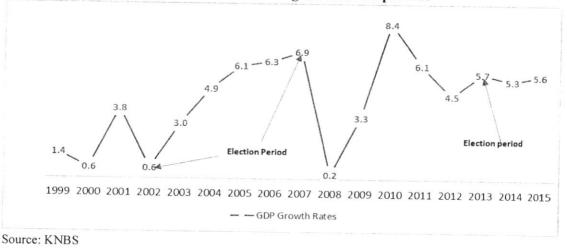


Figure 2: Kenya GDP growth rates showing the election periods

18) The last four years has witnessed an over projection of the real growth of the economy by the Treasury as compared to other institutions. This is shown in figure below.

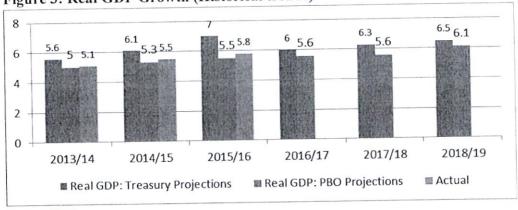


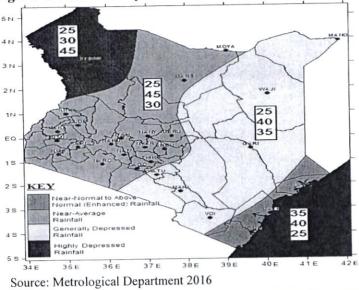
Figure 3: Real GDP Growth (Historical trends)

Source: PBO

3.3 Inflation

19) The overall inflation has been on the decline since the beginning of the financial year generally due to a reduction in the price of foodstuff and the sustained lower fuel prices. The near normal rains in the last few months may be the reason for the lower food prices and the continued stability in the exchange rate has allowed a pass through effect of the lower oil prices to be witnessed in the country. The 5.27 percent recorded in April 2016 is the lowest in the past two years. We project lower inflation of about 6.2% for 2016 compared to 6.5 percent recorded in 2015. Despite the lower projected inflation regime, the food component contribution to inflation remains the highest.





Unpacking the Budget Estimates, 2016/17

20) Given the increasing deterioration of income among the poor over the past years, prices have risen more quickly for many of the things that low-income households spend a lot of their money on, such as food and nonalcoholic beverages as well as rent and utilities. As a result, these households are experiencing a higher rate of inflation than the public at large. This is shown in table 1.

			Contrib	ution %		
	Oct. 2015	Nov. 2015	Dec. 2015	Jan. 2016	Feb. 2016	Mar. 2016
Food & Nonalcoholic Beverages	65.21	67.93	64.39	62.79	61.81	57.27
Alcoholic Beverages, Tobacco & Narcotics	1.11	1.00	4.16	4.22	4.54	5.11
Clothing & Footwear	5.67	5.01	5.05	4.97	5.49	5.91
Housing, Water, Electricity, Gas and other Fuels	11.63	11.38	11.86	11.44	8.13	10.66
Furnishings, Household Equipment & Routine Household Maintenance	4.82	4.44	4.03	4.18	4.54	4.95
Health	2.52	2.32	1.97	2.38	2.69	2.73
Transport	-2.02	-1.61	-0.81	-0.28	-0.43	-0.45
Communication	0.70	0.65	0.69	0.72	1.62	1.71
Recreation & Culture	1.09	0.84	0.71	1.27	1.44	1.53
Education	2.02	1.90	1.72	1.77	2.16	2.24
Restaurants & Hotels	3.52	3.08	3.19	3.50	4.28	4.43
Miscellaneous Goods & Services	3.73	3.05	3.03	3.04	3.72	3.91
Aggregation	100	100	100	100	100	100

Table 1: Trends in Contribution to Inflation Rate

Source: KNBS, PBO Computations

3.4 Interest Rates

21) Since the beginning of FY 2015/16, the Central Bank Rate and the Kenya Banks' Reference Rate (KBRR) have remained constant at 11.5 percent and 9.87 percent respectively. However, the lending rates have gradually increased from 15.8 percent in July 2015 to a high of 18.3 percent as at February 2016. The deposit rates have also increased from 6.3 percent in July 2015 to 8 percent in February 2016. This indicates that the unchanged monetary policy stance has had little effect especially on the lending rates. The high lending rates impact negatively on the private sector growth.

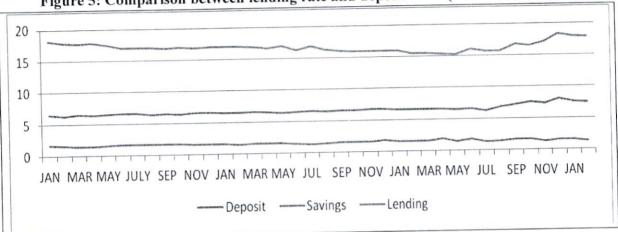


Figure 5: Comparison between lending rate and deposit rates (Jan 13- Feb 16)

22) On the other hand, the interbank increased from 13.5 percent in July 2015 to a high of 19.9% in September 2015 but has gradually reduced since then to stand at 4.5% in February 2016. Similarly, the 91-day Treasury bill increased from 10.6% in July 2015 to a high of 21% in September 2015 but gradually reduced to 9.3% as at the last week of February 2016. This decline indicates increased liquidity in the money market.

3.5 Exchange Rate

- 23) In 2015, the shilling depreciated against all major international currencies but it was able to remain resilient at the beginning of 2016. The shilling was exchanging with the US dollar at Kshs. 101.2 in July 2015 but gradually weakened to a low of Kshs. 105.3 in September 2015 before it started gaining. As of January 2016 the Kenyan Shilling traded at Kshs. 102.3 against the US Dollar and has since stabilized. Since October 2015, the Shilling has been appreciating against the Sterling Pound to stand at Kshs. 147.5 and Kshs. 111.1 to the Euro as of January 2016.
- 24) The risks to the stability of the exchange rate include: the strengthening of the USA dollar that would make it costly to borrow in the international markets; a deteriorating trade balance owing to high imports and non performing export sector. However, going forward the exchange rate may depreciate in the coming months due to demand pressures occasioned by high absorption rates of development expenditures

Emerging Issues

- 25) The following are the key emerging issues:
 - *i.* GDP growth estimate of 6.0 percent in 2016 is unlikely to be met due to exogenous shocks such as election's fever and weak outlook of global economy. Overall, the budget for 2016/17 appears to build on policies that have been put in place in the previous years and expenditure has increased based on some changes from the previous year's budget. The pace of growth is therefore likely to remain, on average, on the same level as it has been in the previous years. It is projected that the economy will grow by 5.6 percent in 2015 rising to 5.8 percent in 2017.
 - *ii.* Insecurity will continue hurting the economy not unless decisive measures are taken to address the crisis. This calls for concerted efforts amongst all citizens to promote safe communities.
 - *iii.* Though inflation has remained stable over the course of the previous year, it is slowly edging upwards and may increase further over the coming months due to the likelihood of food shortage.
 - iv. Despite enhanced investment in agriculture, the country is yet to achieve food security and with inadequate rainfall over most parts of the country, there is a high likelihood of food shortage and high food prices. The country should therefore prepare for provision of food support especially in Arid and Semi-Arid areas.
 - v. The declining number of tourists is a worrying trend to the economy in terms of loss of jobs and reduced foreign exchange earnings. Mitigation measures include tax rebates to hotels, tax rebates on domestic travel, infrastructure development particularly in touristic regions to improve linkages and extensive marketing the country as a tourist destination.
 - vi. There is likelihood of revenue underperformance as the revenue projections are based on a high GDP growth projection. Thus there may be need to use BPS ceilings as the baseline for review and approval of the budget

IV. DEBT AND DEFICIT FINANCING

4.1 Deficit financing

- 26) The government has highlighted that it intends to address debt sustainability issues by containing the overall fiscal deficit and putting emphasis on efficiency and effectiveness of public spending as well as enhanced revenue performance through broadening the tax base and improving revenue administration. The government borrowing plans are anchored on the approved 2016/17 Medium Term Debt Management Strategy.
- 27) However, one of the key concerns is the country's continued fiscal expansion which remains the greatest challenge to debt sustainability as the country is forced to borrow to meet its increasing expenditure demands. As such, despite commitments by the government to reduce the deficit levels over the medium term, this appears to be a moving target as the figures are continuously adjusted upwards as illustrated in the table below:

AND DESCRIPTION	Financial Years(%GDP)	2010/11	2011/12	2012/13	2013/14	2014/15	2015/16	2016/17	2017/18	2018/19
3PS 2012	Balance(Commitment basis excl grants)	-5.2%	-6.3%	-5.6%	-4.9%	-4.6%	100000000000000000000000000000000000000	estrectulouserettikesta	terbased and the later	ur og kelkindt
	Balance(Cash basis incl grants)	-4.5%	-4.8%	-4.3%	-3.8%	-3.5%	Aurel		1 acres	
BPS 2013	Balance(Commitment basis excl grants)	-5.5%	-6.1%	-7.0%	-5.5%	-4.9%	-4.8%	and the second second	endaueecombertección	
	Balance(Cash basis incl grants)	-4.8%	-5.6%	-4.9%	-4.3%	-3.7%	-3.6%			
BPS 2014	Balance(Commitment basis excl grants)		-6.2%	-7.4%	-10.8%	-7.9%	-7.2%			
	Balance(Cash basis incl grants)		-5.5%	-6.8%	-8.9%	-6.3%	-5.4%			- 12
BPS 2015	Balance(Commitment basis excl grants)			-5.8%	-6.5%	-8.8%	-8.2%	-6.2%	-4.8%	
2010	Balance(Cash basis incl grants)			-5.3%	-5.9%	-8.0%	-7.4%	-5.4%	-4.0%	
MTEF (2015/16 Budget)	Fiscal Deficit(Cash basis incl grants)						-8.7%	-5.3%	-4.0%	
BPS 2016	Balance(Commitment basis excl grants)		in the second			-9.3	-9.2	-7.7	-6.2	-4.9
	Balance(Cash basis incl grants)					-8.6	-8.0	-6.8	-5.4	-4.1
MTEF (2016/17 Budget)	(Cash basis incl grants)						-10.1%	-9.3%	-6.4%	-5.3%

Table 2: Primary Balance Projections

Data Source: BPS various issues/ Budget Summary April 2016

28) The level of deficit shows direction of the country's fiscal policy. If the set targets are continuously flouted, then predictability of the budget is compromised and effectiveness of the country's deficit policies is diluted. In the proposed budget, the government is

proposing to borrow around Kshs. 689.1 billion in the FY 2016/17 which will decrease to Kshs.522.2 billion in 2017/19 and Kshs. 481.3 billion in 2018/19. This is to bridge the budget deficit which is forecasted to grow to 9.3 percent, 6.4 percent, and 5.3 percent respectively in FY 2016/17, FY 2017/18 and FY2018/19.

29) A close examination of the financing figures in the budget estimates submitted to Parliament (as shown in table 4) indicates that the figures do not correlate with the initial figures that were in the approved Budget Policy Statement, 2016 that was passed by the Parliament.

		BPS, 2016 (In billions)							
2015/16	2016/17	2017/18	2015/16	2016/17	2017/18				
662.6	689.1	522.2			440.8				
344.7	345.4				232.8				
154.332					125.0				
(38.79)					(132.2)				
2.8			0						
191.2			168.2		(15.6)				
8.2	3.9	0		0	228.0				
	Budget Finan 2015/16 662.6 344.7 154.332 (38.79) 2.8 191.2	Budget Estimates for Financial Year (In b 2015/16 2016/17 662.6 689.1 344.7 345.4 154.332 153.8 (38.79) (43.6) 2.8 (11.424) 191.2 241.1	Budget Estimates for 2016/17 Financial Year (In billions) 2015/16 2016/17 2017/18 662.6 689.1 522.2 344.7 345.4 213.4 154.332 153.8 150 (38.79) (43.6) (132.2) 2.8 (11.424) (11.5) 191.2 241.1 302.3	Budget Estimates for 2016/17 Financial Year (In billions) BPS, 2 2015/16 2016/17 2017/18 2015/16 662.6 689.1 522.2 517.3 344.7 345.4 213.4 242.3 154.332 153.8 150 134.3 (38.79) (43.6) (132.2) (38.4) 2.8 (11.424) (11.5) 0 191.2 241.1 302.3 168.2	Budget Estimates for 2016/17 Financial Year (In billions) BPS, 2016 (In billions) 2015/16 2016/17 2017/18 2015/16 2016/17 662.6 689.1 522.2 517.3 495.5 344.7 345.4 213.4 242.3 257.9 154.332 153.8 150 134.3 100.0 (38.79) (43.6) (132.2) (38.4) (47.1) 2.8 (11.424) (11.5) 0 (15.4) 191.2 241.1 302.3 168.2 197.6				

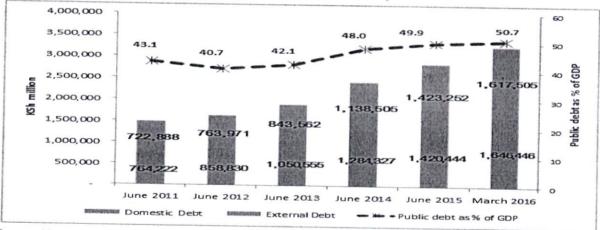
Table 3: Budget Deficit Financing in Estimates 2016/17 vs. BPS 2016/17

Source: National Treasury

4.2Debt

30) Over the period June 2013 to March 2016, domestic debt on external debt has growth by 14 percent in annual terms. On the other hand, the annual growth rate of domestic stood at 13.6 percent over the same period. In total, over the same period, the public debt grew by 14 percent in annual terms. The figure below shows the trend in growth of public debt.

Figure 6: Trends in public debt (June 2011 to March 2016)



Source: National Treasury

Unpacking the Budget Estimates, 2016/17

4.3 Debt Sustainability Analysis

31) Debt sustainability analysis, compares debt burden indicators to thresholds over 20 -year projection period, if a debt burden indicator exceeds its indicative threshold then it would suggest that a risk of experiencing some form of debt distress. Currently DSA indicates that the level of debt in Kenya is generally sustainable. Even though the level of public sector debt to GDP is sustainable at 48.5% against a threshold of 74%. It is important to underscore that the current debt level is slowly approaching the level set under the EAC convergence criteria of 50%. In addition, one of the indicators of DSA, which is the ratio of debt service to revenue, is projected to go beyond the threshold of 30 percent over the period 2016/17. Indeed, in 2017, this level is projected bypass its limit in the 2017 by 4.7% on account of debt redemptions and interest rate costs that are expected to rise substantially in the FY 2017/18. For this ration to be within the laid limits, the Government must double its efforts of enhancing revenue mobilization (Table 4 and Figure7).

Table 4. Fublic del	Threshold	2014	2015	2016	2017	2018	2019	2020	2025	2035
PV of Public Sector		10.0	45.0	10.2	48.5	48.5	47.9	47	40.9	33
Debt to GDP Ratio	74	42.9	45.8	48.3	40.0	40.0	47.0		10.0	
PV of Public Sector			004.0	007.0	222	228.1	224.5	218	187.6	148.5
Debt To Revenue Ratio	300	221.1	231.8	237.8	232	220.1	224.0	210	101.0	110.0
Debt Service - to -			00.4	20	34.7	28.8	32.2	26.4	22	18.1
Revenue Ratio	30	41	30.4	30	34.7	20.0	52.2	20.4	LL	10.1

Table 4: Public debt sustainability thresholds and performance

Source: Budget Summary FY 2016/17



Figure 7: Debt Sustainability Analysis

Source: National Treasury

32) Secondly, even if the borrowing is being used for development expenditure, the investment must be able to yield returns that far outweigh the cost of the loans. Is Kenya's public investment producing assets? Over the period 2002/03- 2014/15, the allocation towards development grew by 29 times in nominal terms. However, the rate of completion of projects has been very low. It is estimated that as of June 2015, there were more than 1,000 projects which were classified as ongoing. The estimated cost to complete these projects is estimated at Kshs.3 trillion. In a country where cost overruns in project implementation is inevitable it means the overall completion costs for these projects will be eventually be more than Kshs.3 trillion.

Emerging Issues

- *33) The following are some of the key emerging issues:*
 - *i.* The strategy of government is to reduce public debt over the medium term. However, the increase in budget deficit shows lack of commitment to debt sustainability in the long run. This is a worrisome trend since according to the Constitution Art.201 (c), the government is obliged to maintain debt levels sustainable for future generations also.
 - *ii.* There is a high likelihood that the framework is not fully financed. Indeed, the government may not be able to raise the revenue projected due to the fact that the revenue projection is premised on a higher growth trajectory.
 - *iii.* The new proposed level of financing is not accompanied with other supporting documents. For instance, in light of the new developments of financing the new budget deficit, there is need for the Government to adhere to the MTDS 2016 as approved by the Parliament.
 - *iv.* In the BPS, 2016 the domestic borrowing for financial year 2016/17 was projected at Kshs.197.6 billion, however in the estimates submitted the domestic debt is set to rise by Kshs.43.5 billion to Kshs.241.1 billion. This clearly shows the budget is not driven by any policy as the policies in the BPS were those of austerity and containing the deficit expansion. An expansion shows that the budget is tending to be more of supply driven rather than demand driven. This negates the government policy of facilitating private sector growth as this trend will crowd out the private sector. Even though, domestic borrowing appears to be decreasing in the medium term, judging from history, this could be a moving target.

Unpacking the Budget Estimates, 2016/17

Page 16

V. REVENUE PERFORMANCE AND OUTLOOK

- 34) The Government projected total revenue to reach Kshs.1.295 trillion in 2015/16, or Kshs. 1.184 trillion excluding Appropriation in Aid (AIA). This is compared with the original total revenue projection of Kshs. 1.358 trillion and Kshs. 1.255 trillion in ordinary revenue. Overall the revenue was revised downwards by Kshs.71 billion in ordinary revenue terms and Kshs.63 billion in total revenue (including AIA). Unlike the previous years, a summary indicating the global sum of the key revenue types has not been provided. This makes it difficult for a quick comparison with regard to the performance of the various revenue categories.
- **35)** According to the National Treasury, (see the Quarterly Economic and Budgetary Review) the perennial underperformance of the AIA is attributable to underreporting by universities. Though no corrective measures have been proposed. But, little explanation is given for either underperformance or equally overestimation of corporate income tax and import VAT. Some of the likely plausible reasons for the low collection of import VAT is possible overestimation of the effect of the VAT Act 2013, or equally volume changes to VAT as a result of demand changes and exemptions of some VAT imports.
- 36) A careful review of approved budget revenue estimates and end-of-period actual revenue points to systematic overestimation of revenue. Despite the fact that forecast errors should be lower if the growth of given revenue components is stable (for instance, growth of income tax and import duty are stable and their shares in GDP are predictable using historical information compared to AIA), these revenue components are always overestimated. Table 5 shows a comparison between approved revenue estimates (forecasts) relative to actual revenue outturn, revealing substantial overestimation of revenue way above average trends. Notably, the deviation between the amount of revenue that was anticipated during budget approval by Parliament and the actual was highest in 2012/13 and 2013/14. Overestimation is particularly remarkable for import duties (69 percent relative to 17%) and the other taxes1 (105 percent relative to a contraction by 12%) in 2013/14.

Table 5: Growth rates of revenue forecasts relative to actual revenue collections

	2011/12	2012/13	2013/14	2014/15	2015/16	Average growth
Approved Revenue Forecasts						
Total Revenue	18%	28%	33%	21%	23%	24%
Ordinary Revenue	17%	26%	34%	18%	22%	23%
Import Duty	21%	30%	69%	15%	11%	29%

¹Comprising license fees, agency revenues, property taxes

Unpacking the Budget Estimates, 2016/17

Excise Duty	1.607	1 50 /				
	16%	17%	17%	17%	23%	18%
Value Added Tax	19%	26%	24%	15%	19%	21%
Income Tax	13%	23%	22%	21%	23%	20%
Other Taxes	30%	49%	105%	20%	33%	47%
AIA	27%	48%	24%	70%	37%	41%
Actual Revenue Outturn					5170	4170
Total Revenue	12%	13%	15%	14%		13%
Ordinary Revenue	13%	13%	18%	12%		14%
Import Duty	12%	11%	17%	10%		13%
Excise Duty	-2%	9%	19%	14%		10%
Value Added Tax	7%	1%	26%	12%		11%
Income Tax	21%	19%	21%	13%		18%
Other Taxes	24%	19%	-12%	9%		10%
AIA	-2%	24%	-22%	36%		9%

Sources: QEBR (various issues); Budget Estimates (various issues)

- 37) As would be expected, revenues during budget approval are also quite high on average for two unstable revenue sources, namely 'other taxes' and AIA. On average, for the total revenues and through most of the revenue categories, the Government tended to overestimate revenue growth during budget approval by about 12 percent points. This hints that either the Government needed to cut spending during the financial year through supplementary budgets, or needed to ramp up domestic borrowing including external borrowing to cater for the difference. Over the four years reviewed, real revenue collections grew at a modest 14 percent while the Government believed that revenues would grow at 23 percent, invariably contributing to rising fiscal deficits and borrowing.
- **38)** There is anecdotal evidence that revenue forecasts tend to correspond to rising expenditure pressures and governments overall borrowing plans. To avoid a financing gap during the budget approval process, domestic taxes are nudged to their limits so as to accommodate excess spending plans to curb debt financing whenever possible. With revenue collections repeatedly falling short of their target for several years since 2010, for example, and with rising spending pressures from the wage bills, expenditure allocations to counties, increased spending on infrastructure developments and social sector, debt financing took marked prominence.
- 39) Tax pressures have remarkably increased due to this fiscal stance. August to November 2015 macroeconomic shocks clearly mean that this stance, high Government spending, inflexible revenues, and borrowing, is unsustainable. Ambitious revenue targets tend to fuel more spending requests and indirectly appear to drive overall deficit and consequent borrowing. This stance should therefore give way to modest fiscal deficits, which means reduced Government spending growth, and realistic revenue forecasts.

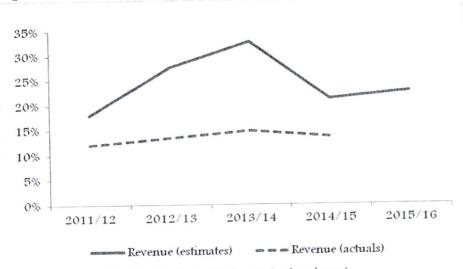
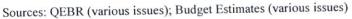
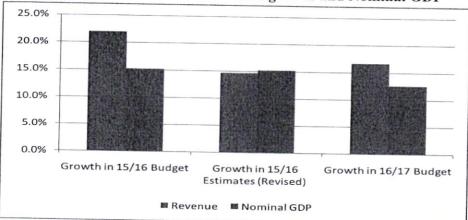
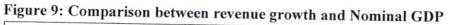


Figure 8: Growth Rates of Revenue Estimates and Actuals



- 40) To achieve credible revenue targets requires reduced Government spending pressures and improved forecasting of revenue. Additionally, certain measures may be implemented in the next financial year and the medium term to improve revenue performance. If tax smoothing takes precedence, then more buoyant taxes such as income tax and VAT will drive revenue growth in the medium term. Certain administrative efforts could also be implemented, among them a more concerted clamp down on tax cheating. Recent laws such as Excise Duty Act and the VAT Act clearly outlaw schemes designed to reduce tax liability of taxpayers. Other nascent measures include digitizing most revenue collection as well as curbing tax erosion from transfer pricing.
- **41)** The 2016/17 revenue forecast depicts the same analogy as the one explained above. Indeed, the envisaged growth in ordinary revenue in 2016/17 will stand at 16.7 percent compared to nominal growth in GDP of 12.6 percent. This implies that revenue is projected to grow faster than economy. This phenomenon can only manifest itself if there are radical reform measures in revenue administration. It is important to point out that the initial ordinary revenue growth for 2015/16 was set at 21.9 percent. Owing to slowdown in economic growth among other variables the treasury projects the growth of ordinary revenue to stand at 14.6 percent by the close of June, 2016. The revised growth is broadly in line with the nominal growth of GDP, which projected to stand at 15.1 percent.





VI. EXPENDITURE FRAMEWORK UNDERPINNING THE 2016/17 BUDGET

6.1 Analysis of 2016/17 Program Based Budgeting

- **42)** The policy behind the adoption of programme based budgeting is to link the various programs being funded in the budget with its indicators and targets. This linkage enables one to track the efficiency of delivery of services to its citizens. The narrative for program based budgeting in the 2016/17 estimates is weak.
- 43) The following are the emerging Issues:
 - *i)* There are some changes in programs in the 2016/17 estimates as compared to the BPS, 2016. Furthermore, the indicators and targets lack baselines i.e. there is no progress report for previous years on ongoing programs.
 - *ii)* Some programs have zero indicators and targets especially in the energy sector. This makes it difficult to track the desired output. In addition, there is no information provided for exemption to disclosure of some programs.
 - *iii)* The economic classification provided in the 2016/17 lacks clarity. There is no information provided that entails what qualifies to be other recurrent and development.
 - iv) There is no detailed information on Appropriations in Aid, including donor funding. The national treasury has indicated in their budget summary that they have received new funds from donors which they have factored in the budget. However, it's difficult to trace which programs will be funded by donor funds. It's crucial to know programs funded by donor funds, since the low absorption rate among MDAs reported in year is a result of donors not fulfilling their commitments hence resulting to the introduction of the supplementary budget.

Unpacking the Budget Estimates, 2016/17

Page 20

6.2 Analysis of the Fiscal Framework

- 44) As stated earlier, the government targets to increase its revenue collection in 2016/17 to Kshs. 1.5 trillion (21.3% of GDP) compared to Kshs.1.2 trillion (18% of GDP) targeted to be collected in 2015/16. From the revenue collection, external grants and other borrowings, the National Government intends to spend a total of Kshs. 2.27 trillion (30.8% of GDP) in 2016/17 up from Kshs. 2.09 trillion (31.8% of GDP) in 2015/16. This includes Kshs.310 billion for Consolidated Funds Services (interest payments, pensions, etc); Kshs.858.1 billion for recurrent expenditures; Kshs.817.9 billion for development expenditures; and Kshs.284.8 billion for County Allocations. The contingency fund and equalization fund have been allocated Kshs.5 billion and Kshs.6 billion respectively.
- **45)** The expenditures in the printed estimates are higher than that in the BPS by Kshs. 224.6 billion. The CFS expenditures have been increased by Kshs. 35.2 billion, ministerial recurrent expenditure has been increased by Kshs. 39.3 billion, and development expenditure increased by Kshs. 150.2 billion.
- **46)** The budget deficit is set to be funded through external grants amounting to Kshs.72.6 billion (1% of GDP), foreign financing amounting to Kshs.459.4 billion (6.2% of GDP) and domestic financing of Kshs.243.7 billion (3.3% if GDP). Compared to the fiscal framework of the BPS, the increments in expenditure will be largely financed from increased in borrowings and grants. The external borrowings are set to increase by Kshs.148.7 billion, the domestic borrowing be increased by Kshs.58.9 billion and the external grants set to increase by Kshs. 12.8 billion. The table below indicates the deviations between the fiscal framework in the BPS ceilings and the printed estimates.

	2015/16 Revised Estimates	2016/17 BPS Estimates	2016/17 Printed Estimates	2015/16 Revised Estimates	2016/17 BPS Estimates	2016/17 Printed Estimates	Difference	% change
		Kshs. billions			As a % of GI			
Total Revenue and Grants	1,371.4	1,556.2	1,573.2	20.9%	21.1%	21.3%	16.96	1.1%
Total Revenue (incl. AiA)	1,294.7	1,496.4	1,500.6	19.7%	20.2%	20.3%	4.21	0.3%
External Grants	76.6	59.8	72.6	1.2%	0.8%	1.0%	12.75	21.3%
Total Expenditure and Net Lending	2,086.6	2,051.7	2,276.3	31.8%	27.8%	30.8%	224.61	10.9%
Recurrent	1.034.8	1,094.2	1,168.6	15.8%	14.8%	15.8%	74.43	6.8%
CFS (Interest & Pensions)	242.8	275.4	310.6	3.7%	3.7%	4.2%	35.16	12.8%
Ministerial Recurrent	792.0	818.8	858.1	12.1%	11.1%	11.6%	39.27	4.8%
Development	782.6	667.7	817.9	11.9%	9.0%	11.1%	150.19	22.5%
Domestic	363.0	351.3	400.9	5.5%	4.8%	5.4%	49.56	14.1%
Foreign	413.6	310.4	411.0	6.3%	4.2%	5.6%	100.64	32.4%

Table 6: Comparison of the Fiscal framework from the BPS and the Printed Estimates

Equalization Fund	6.0	6.0	6.0	0.1%	0.1%	0.1%	- 1	
Contingencies	5.0	5.0	5.0	0.1%	0.1%	0.1%		
County Allocation	264.2	284.8	284.8	4.0%	3.9%	3.9%	(0.01)	0.0%
Overall Balance (incl. grants)	(715.3)	(495.5)	(703.1)	-10.9%	-6.7%	-9.5%	(207.65)	41.9%
Statistical Discrepancy	-	-	-	-0.7%	0.0%	0.0%		0.0%
Financing	715.3	495.5	703.1	10.1%	6.7%	9.5%	207.65	41.9%
External Financing	472.6	310.7	459.4	7.2%	4.2%	6.2%	148.73	47.9%
Domestic Financing	242.7	184.8	243.7	3.7%	2.5%	3.3%	58.91	31.9%
Nominal GDP	6,566.4	7,392.2	7,392.2	100.0%	100.0%	100.0%	00.01	01.070
Source: PBO								

6.3Comparison of the 2016/17 Budget Estimates to the Approved BPSCeilings

- 47) The total expenditure for 2016/17 budget is Kshs. 2.26 trillion as compared to the Kshs. 2.05 trillion approved by Parliament in the BPS, 2016. This represents a 11 percent increase in total expenditure. The increase in expenditure is occasioned by an increase in expenditure ceilings for the three arms of government as well as the Consolidated Fund Services (CFS). National government, Judiciary and Parliament have increased their budget ceilings as compared to the BPS, 2016 by 12 percent, 9percent and 10 percent respectively. The Consolidated Fund Services (CFS) payments also rose by 6.5 percent as opposed to what was approved in the BPS, 2016. The increase in expenditure in the CFS will be driven by new loans, interest expenses and debt redemptions.
- 48) The BPS, 2016 was anchored on austerity policies however; the 2016/17 budget estimates submitted to Parliament indicate that these austerity policies will not be adhered to. This is a clear indication that the 2016/17 estimates are not driven by policies prescribed earlier. This poses a serious challenge on whether the 2016/17 budget will have a meaningful impact to the citizens.
- **49)** The Public Finance Management Act, 2012, Section 25(8) and PFM Regulation 27(4&5), indicates that once the Budget Policy Statement (BPS) has adopted by Parliament, the resolution of the House shall serve as the basis of expenditure ceilings specified in the fiscal framework, and that the ceilings of development expenditure and personnel emoluments shall be binding for the next 2 budget years. Also, Section 38(a)(iii) of the PFM requires the National Treasury, when presenting the budget estimates to the National Assembly, to present a memorandum explaining how the resolutions of the National Assembly have been taken into consideration.
- 50) The resolution of the House on the BPS 2016 approved a total expenditure of Ksh 1,498.4 billion; this included Ksh 1,451.2 billion for the National Government, Ksh 29.4 billion for Parliament and Ksh 17.8 billion for the Judiciary. However, all the three arms of government

did not abide to these ceilings when preparing their printed estimates thus the total net budget increase of by Ksh 180.1 billion to Ksh 1,678.4 billion; this includes Ksh 175.708 billion for National Government, Ksh 2.6 billion for Parliament and Ksh 1.8 billion for Judiciary.

	Appr	oved BPS	Ceilings	Propos	ed Budget	Estimates	Variation			
Item	Recurr	Capital	Total	Recurr	Capital	Total	Recurr	Capital	Total	
National	801,326	649,870	1,451,196	817,010	809,894	1,626,904	15,684	160,024	175,708	
Government										
Parliament	26,206	3,200	29,406	27,493	4,500	31,993	1,287	1,300	2,587	
Judiciary	13,310	4,449	17,759	13,570	5,949	19,519	260	1,500	1,760	
Total Net										
Increase	840,842	657,519	1,498,361	858,073	820,343	1,678,416	17,231	162,824	180,055	

Table 7a: Total	Deviation of	f the E	Budget per	Arm of	Government
-----------------	--------------	---------	------------	--------	------------

Source: 2016 BPS & 2016/17 Printed Estimates

51) From a sectoral point of view, safe for the infrastructure (5.3 percent), environment (0.59 percent), and general economic services sectors (0.23), all other sectors had reduction in allocation when compared to the BPS level. Indeed, the increase in allocation amounted to Kshs.139 billion in absolute terms. This is shown in table 7b and figure 10.

	BPS	Gross	Differen	%	Approved	Gross Estimates	
	Ceilings	Estimates	се	Change	BPS Ceilings		
Sector	Total				% of total	% of total	Diff.
Energy, Infrastructure and ICT	367.60	506.65	139.05	37.8%	24.53%	30.37%	5.83%
Environment Protection, Water and Natural Resources	74.56	92.86	18.30	24.5%	4.98%	5.57%	0.59%
General Economic and Commercial Affairs	15.36	20.88	5.52	35.9%	1.03%	1.25%	0.23%
Social Protection, Culture and Recreation	32.35	33.73	1.38	4.3%	2.16%	2.02%	-0.14%
Agriculture, Rural and Urban Development	65.38	69.64	4.26	6.5%	4.36%	4.17%	-0.19%
Health	59.58	60.27	0.69	1.2%	3.98%	3.61%	-0.36%
National Security	120.84	124.05	3.21	2.7%	8.06%	7.44%	-0.63%
Governance, Justice, Law and Order	182.73	187.56	4.83	2.6%	12.20%	11.24%	-0.95%
Relations	233.40	233.45	0.05	0.0%	15.58%	13.99%	-1.58%
Education	346.57	339.32	-7.25	-2.1%	23.13%	20.34%	-2.79%
Total	1,498.37	1,668.41	170.04	11.3%	100.00%	100.00%	0.00%

Table 7b: Deviation between sectoral in BPS and the Estimates for 2016/17

Source: National Treasury

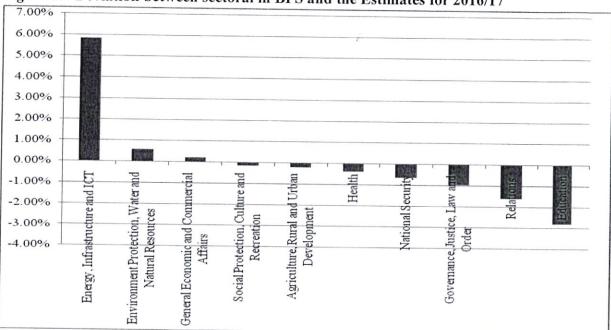


Figure 10: Deviation between sectoral in BPS and the Estimates for 2016/17

52) Out of a total of 47 MDAs in the National Government, only 18 complied with the ceilings approved by the National Assembly while 29 did not. The National Treasury provided a statement explaining the reasons for the deviations by the 29 MDAs as required by Section 38(a)(iii) of the PFM Act. The National Treasury indicated that a number of the deviations were either as a result of either budget rationalization, especially for recurrent expenditures or increase in donor commitment especially for development expenditure. This therefore implies that only Parliament and the Judiciary have not provided the justifications for deviations. The table below details some of the MDAs with significant deviations.

Details	Approved BPS Ceiling	Proposed Estimates	Variation	% ch ange	Rationale given for development variation only
State Department for Interior	113,183	120,292	7,109	6%	Securitization of Borders
State Department for Devolution	10,236	15,871	5,635	55%	Resettlement of IDPs
Ministry of Defense	96,994	98,699	1,705	2%	Multi Agency Security Operation
Ministry of Foreign Affairs and International Trade	14,232	21,929	7,697	54%	Purchase of Chancery in New York
State Department of Science and Technology	73,791	78,040	4,249	6%	Construction of TTIs (confirmed donor commitment)
State Department for Infrastructure	1304,545	176,752	42,207	31%	Low seal roads and donor commitments
State Department for	130,753	181,626	50,873	39%	Lappset Project (KSh. 10

Table 8: MDAs with significant deviations from the BPS Ceilings

Details	Approved BPS Ceiling	Proposed Estimates	Variation	% ch ange	Rationale given for development variation only
Transport					Billion) & revised donor commitments
Ministry for Water and Regional Authorities	46,284	62,271	15,987	35%	Confirmed donor commitments
Ministry of ICT	11,218	25,930	14,712	131%	Digital learning Program (school laptop project)
Ministry of Sports Culture and Arts	7,446	8,619	1,173	16%	Budget rationalization
Ministry of Energy and Petroleum	91,081	122,342	31,261	34%	Installation of transformers, LPG distribution, street-lighting program and Donor projects
State Department for Livestock	6,836	13,282	6,446	94%	Confirmed donor commitments
Ministry of Industrialization and Enterprise Development	7,748	11,244	3,496	45%	Modernization of new KCC and Donor commitment
State Department for Commerce and Tourism	5,950	8,028	2,078	35%	tourism marketing
Ministry of Mining	1,975	4,588	2,613	132%	Geo- physical survey
National Intelligence Service	23,846	25,346	1,500	6%	Security operations
Parliamentary Service Commission	13,458	14,967	1,509	11%	Explanation not Provided
National Assembly	15,948	17,026	1,708	7%	Explanation not Provided
Judicial Service Commission	450	1,711	1,261	280.2%	Explanation not Provided
Teachers Service Commission	191,294	194,094	2,800	1%	Assignment for salary expenses

6.4 Analysis of Development Expenditure Budget

- 53) The 2016/17 proposed Development Vote provide for item allocations under respective Project Heads unlike before where only item allocation was indicated and it was unclear the name of the project to be undertaken. While this is a step in the right direction as project allocation is concerned, there is need for more fiscal information on the same.
- 54) Moreover, the current project allocations are not matched with baseline allocations (approved estimate for FY 2015/16) to evaluate if current proposed allocations are justified and further determine if such projects are under/over funded. This poses a concern whether current approved allocations for the FY 2015/16 actually reconciles with ongoing projects or interventions, and whether proposed allocations take into account past allocations. Project design and appraisal as well costing have in the past been a challenge as far as allocation and expected outcomes are concerned.

55) A comparison of sample of projects as submitted in the Estimates with earlier project profiles from various documents indicate inconstancies in terms of actual names of such projects and movement of project allocations between votes. These may affect project outcomes especially where the initial objective for instance changes from construction to rehabilitation for the case of projects in the State Department of Infrastructure and Ministry of Foreign Affairs and International Trade. In addition, the implications of frequent transfer of project allocation between votes may also affect project administration, implementation and monitoring since it's not clear who is responsible for actual implementation thus affecting output and delivery time. There is need for consistency going forward.

Table 9: Sample of development projects and project data and allocations (past details and as currently as submitted)

٧o	Name of the project	Sourc e of Funds	Start Date	Expected Date of Completion	Status as per 2015/16 FY	Allocation 2014/15	Allocatio n 2015/16	Actual Expend iture	Proposed Allocatio n for 2016/17	Total Cost of the Project
		C. C	ALCONTRA-	Sea of the second s	Southern States		()	(shs. million	and the second se	
	Galana Kulalu Irrigation development Project (10,000 acres) (Galana Kulalu Irrigation Project)*	GoK & Donor	June, 2013	June, 2018	Ongoing	3,500	9,700	3,000	3,215	250,000
2	itare Dam water project	GoK & Donor								
3	Regional Pastoral Livelihood Resilience Project	GoK & Donor	2014	2019	Ongoing	218	1,890	110	2,056	8,500
4	Refurbishment of 5 Regional Stadia (Feasibility study for the three National Stadia under Jubilee Manifesto (Mombasa, Eldoret, Nairobi)	GOK	Januar y, 2015	July, 2015	80%	200	0	200	1,000	
5	Loiyangalani-Suswa	galani-Suswa GoK & Jul-14 Jun-16 On -going		On -going	2,500	2,754	0	11,413		
6	Transmission Line Street lighting (strategic interventions - Street	GOK	Jul-15		On-going	953	4,500	0	3,100	0
7	lighting) Menengai Geothermal Project	GoK & Donor	2009/1 0	Dec-16	On-going	7,105	2,310	0	1,800	34,556
8	Rural Electrification - various projects - Electrification of public facilities (electrification of public primary schools through the National Grid and Solar PVs and gensets and other public	GoK & Donor	Dec. 2009	Continous	On- going	11,103	9,431	29,600	7,750	53,410
9	facities) LPG Distribution and	GoK	Jul-16						2,000	
10	infrastructure Digital Literacy Programme (ICT integration in Primary Education)	GoK	2013/1 4 FY	2018/19	Capacity building- 150 national trainers and 2,555 county ToTs trained. Digital content for std 1 completed.		17,700	0	13,408	53,000
11	Konza Complex (Konza Techno City - Phase1)	GOK	2013/1 4	2019/20	On-going	500	810	1,800	500	64,000
12	NOFBII II (ICT Infrastructure Connectivity: National Optic Fiber Backbone Infrastructure -NOFBI II)	GoK and Donor	2012/1 3	2014/15	On-going	2,667	2,948	2,500	1,552	6,500
13	Development of Mombasa to Nairobi Standad Gauge Railway (Standard Gauge Railway Project Phase 1)	HINA- EXIM Bank	30-08- 2014	Jun-17	on going	19,422	210,914		154,395	327,000
14	Low volume seals Roads Batch 1(various roads)	Gok							800	
15	Nairobi - Thika Highway Improvement Project lot 1 and 2				earlier fiscal years				000	

6.5 Estimates of Expenditure on Consolidated Fund Services (CFS)

- 56) The total expenditure towards CFS is expected to rise from revised position of Kshs. 465.7 billion in FY 2015/16 to Kshs. 527.3 billion in 2016/17), projecting an increase of Kshs. 61 billion or 13 percent. This on account of an overall increase in public debt expenditure by Kshs. 49.3 billion, and increase on pensions and guaranteed debts. In the medium term, provisions for CFS are set to rise to Kshs.610. 8 billion and Kshs. 595.3billion in 2017/18 and 2018/19 mainly driven by interest expenses, debt redemptions including that of the Standard Chartered Syndicated Loan and Sovereign Loan as well as increasing pension liabilities.
- 57) This therefore implies that total CFS expenditure in view of its non-discretionary nature account for up to 23% of the total budget estimates and 7% of GDP.

Items	2015/16	2016/17	2017/18	2018/19
Interest			2011/10	2010/19
Internal	160,676.5	197,266.8	196,858.1	189,184.1
External	34,562.5	53,520.4	55,215.0	52,916.3
Total Interest Payables	195,239	250,787	252,073	242,100
Redemptions	States and the state	The Content and the second	THE ALL PROPERTY OF	242,100
Internal	187,263.3	172,104.2	161,779.6	154,732.1
External	34,688.7	43,622.6	128,566.4	131,759.8
Total Debt Redemptions	221,952	215,727	290,346	286,492
Total Public Debt Expenditure	417,191	466,514	542,419	528,592
Pensions, salaries, allowances & Others		AN OWNER AND AND		10,000
Pensions	42,991.1	55,691.1	63,111.1	61,311.1
Salaries	4,437.8	3,956.0	4,149.0	4,326.6
Miscellaneous	128.0	128.0	128.0	1. 128.0
guaranteed Debt	944.7	1,017.2	993.5	969.9
Subscriptions to International Organizations	2.2	0.5	0.5	0.5
Total Expenditure	48,504	60,793	68,382	66,736
Total CFS Expenditure	465,695	527,307	610,801	595,328
	A REAL PROPERTY AND A REAL	AND REAL PROPERTY OF THE REAL PROPERTY.	CONTRACTOR OF THE OWNER	0 0 0 0 0 0 0 0 0 0 0 0 0 0 0 0 0 0 0 0

Table 10: Consolidated Fund Service Payables 2016/17 - Medium Term (Kshs. Millions)

Source: Budget estimates 2016/17

Interest Payables

58) The more volatile domestic interest payable is projected to rise by 23% or Kshs.Kshs. 36.6 billion from Kshs. 160.7 billion to Kshs. 197.3 billion and is a direct result of domestic bonds and Short term borrowing (T-Bills Interest) that are projected to rise to Kshs. 137.7 billion and Kshs. 52 billion, respectively. – Annex External interest debt, on the other hand, is expected to rise by Kshs. 18.96 billion from Kshs. 34.6 billion to Kshs. 53.52 billion, in the FY 2016/17. The external interest payables portfolio indicates that for 2016/17, the largest interest costs will relate to Peoples Republic of China worth Kshs. 16.2 billion (indicating

Unpacking the Budget Estimates, 2016/17

30% of all interest costs) and settlement of the International Sovereign Bond (\$2.75 billion) amounting to Kshs. 19.4 billion (indicating 36% of all interest costs).

Debt Redemptions

- **59)** Total debt redemption expenditure is expected to decline from Kshs. 222 billion in FY 2015/16 to Kshs. 215.7 billion in FY 2016/17. However, over the medium term this is expected to rise aggressively to Kshs. 286.5 billion and will be the main drive behind the rise in public debt.
- 60) Internal debt redemption expenditure are expected to decline by (8%) from Kshs. 187.3 billion (FY 2015/16) to Kshs. 172.1 billion in FY 2016/17, while the external debt redemption expenditure is expected to go up by 26% from Kshs. 34.7 billion to Kshs. 43.6 billion in FY 2016/17. The largest debt redemption repayments for FY 2016/17 will relate to IDA, Japan, France and China at Kshs. 12.7 billion, Kshs. 6.0 billion, Kshs. 5.12 billion and Kshs. 4.6 billion, respectively.
- 61) External debt redemption expenditure is expected to rise aggressively over the Medium Term i.e. from Kshs. 43.6 billion to Kshs. 128.6 billion in FY 2017/18 on account of Kshs. 80.18 billion debt redemption payment relating to the Standard Chattered \$750 million, Syndicated Loan, obtained in 2015, (2 year tenor).

Pensions and Miscellaneous CFS Expenditure

- 62) For the FY 2016/17 Pensions expenditure are expected to increase from Kshs. 43 billion in FY 2015/16 to Kshs. 55.7 billion. This is on account of increase of gratuity to civil servants that increased by Kshs. 12.7 billion (117%) from Kshs. 10.9 billion to Kshs. 23.6 billion in FY 2016/17. Salaries and allowances are expected to decrease from Kshs. 4.4 billion in FY 2015/16 to Kshs. 3.96 billion on account of the winding down of the Commission for the Implementation of the Constitution in 2015, and might have contributed to the increase in pension indicated above. However, the budget estimates relate this change to winding down of the committee of experts on constitutional review that ended its existence forty-five days after the proclamation of the new Constitution.
- **63)** Finally, the country expects to incur Kshs. 1.017 billion (from Kshs. 944.7 million in FY 2015/16) relating to guaranteed debt (as required under Section 58 of the PFM Act) to institutions that have defaulted on their loan repayments. However, the total guaranteed debt expenditure is expected to fall in subsequent years owing to fall in interest payments on guarantees.

Emerging Issues

- *i.* The level of debt in Kenya is approaching unsustainable levels. Already the ratio of debt service to revenue has reached its limit of 30 percent and is expected to bypass its limit in the 2017 by 4.7% on account of debt redemptions and interest rate costs that are expected to rise substantially in the FY 2017/18.
- ii. With the current level of debt growth (15% p.a) and a ratio of 48.5 PV of debt to GDP, the country is likely to exceed the EAC convergence criteria that recommends a level of 50% of PV of debt to GDP for macroeconomic stability and sound debt framework
- *iii.* The rise in CFS expenditure is likely to pose constraints to the level of financial resources available and fiscal space for other budgetary needs.
- iv. The country is expected to experience exponential rise in external debt redemption in FY 2017/18 from Kshs. 43 billion in 2016/17 to Kshs. 128.6 billion in 2017/18 and similarly in 2018/19 partly due to the payments to standard chattered \$750 million, syndicated loan and sovereign bonds. This increase in debt service costs and redemptions calls for pragmatic measures to avert economic shocks and fiscal turbulence
- v. Salaries and allowances are expected to decrease from Kshs. 4.4 billion in FY 2015/16 to Kshs. 3.96 billion due to end of the mandate of the Commission for the Implementation of the Constitution in 2016.
- vi. The 2016/17 budget estimates also indicate that the country is to incur Kshs. 10.305 billion as interest payables (Item E002000219) however, the estimates do not indicate when this debt was issued, the principal, amount tenor or due year.

VII. LINKING THE FIVE PILLARS IN THE 2016 BPS TO 2016/17 BUDGET ESTIMATES

- 64) The 2016/17 estimates have been prepared on the basis of the pillars that were in the 2016 BPS. It is thus expected that the submitted budget estimates targets will realize the envisaged activities as set out in the BPS.
- 65) This analysis assesses the extent whether some of the targets and activities that had been earmarked for implementation in accordance with 2016 BPS have been prioritized for actualization in the 2016/17 budget estimates. Further, this analysis will inform the Legislature on key targets that require to be followed during the implementation stage of the 2016/17 budget. This is as indicated in the table below: -

0	s contained in BPS vs Targets in the 2016/17	argets in the 2016/17 estimates
Pillars		Crime reduction from 160 to 150
Pillar I:	i) Develop a database on crime and its incidence to (i)	
Creating a Conducive	facilitate improved planning and deployment of assets.	cases. 1,200 police house to be built
Business (ii) Improved police welfare and performance (ii)	a real l' l'a d'a biolog to bo
Environment for	improvements through comprehensive medical cover (iii)	
Employment	and housing.	provided.
	i) Construction of 3,800 km of low volume seal roads (i)	Construction of 537Km of low seal
Continued spending	across the country.	volume and rehabilitation of 593km
in infrastructure to	(ii) Fast tracking of the Nairobi metropolitan mass rapid (ii)	
unlock constraints to	transport system	Project
growth.	(iii) Implementation of metropolitan transport authority bill. (iii	
Ű,	(iv) Construction of roads- Nairobi Outering road, Voi-	outoning round,
	Mustata Wundanyi Malindi Mombasa - Unga	Mwatate-Wundanyi,
	Lunga, Kisumu-Kakamega.	y) Generation of 752 MW from Geo-
	(v) First phase of the Lamu Port and Southern Sudan-	Thermal, 450MW from Coal and 7MW
	Ethiopia Transport.	from wind.
	(vi) Creating of an independent body to audit and certify	
	construction and maintenance of roads.	
	(vii) Scaling up of the modernization of airports/airstrips	
	and commissioning of terminal 1E in JKIA.	
	(viii) Generation of additional 5,000 MW of power	
	comprising of renewable geothermal, wind and coal	1 0 L K L L 450
Pillar III: Sustaining	(i) Roll out a program covering at least 100,000 acres of (i)) 10,000 acres in Galana-Kulalu,450
sectoral spending for	land under irrigation.	acres in Lower Nzola, 1,000 acres in
employment	(ii) Establishment of Disease Free Zone facilities in	Bura, 2,500 in Mwea and 15,000
creation.	Bachuma, Kurawa and Miritini	acres in National expanded irrigation
	(iii) Establish a fertilizer manufacturing plant. This plant	programme.
	should be completed by September 2016.	ii) 100% level of refurbishment of five
	(iv) Development and managements of sports facilities in	regional stadias will be achieved.
	partnership with the private sectors and constructions	
	of 5 stadia	w oo the list to be againsed with
Pillar Iv:		(i) 98 Hospital to be equipped with
Sustained	(ii) Reducing morbidity and mortality from malaria,	specialized equipment
Investment in Social	HIV/AIDs, tuberculosis and non-communicable ((ii) Distribution of first line anti –TB doses to 88.355 and Artemether
Services for the		10 00,000
Welfare of Kenyans	(iii) Recruitment of more health workers	Combination doses to 12 million
	(iv) Strengthening health research for improved quality of	(iii) 400 secondary schools to benefit from
	health	ICT integration.
	(v) Increasing provision of student loans, bursaries and	
	scholarships to fully finance the universal free primary	
	education, free day secondary education and tertiary	
	education.	
	(vi) Provision of electricity and integration of ICT in	
	curriculum delivery at all levels of education.	
	(vii) Construction of low cost boarding facilities in ASALs	(). Ed model lours to guide Counties in
Pillar V: Further	(i) Enhancing support to devolved units	(i) 51 model laws to guide Counties i
entrenching		legislation to be developed (ii) Capacity Building for Counties i
		(1) Capacity building for Counties I
Devolution		unique areas is DEM Manitoria
		various areas i.e. PFM, Monitorin and Evaluation e.t.c

Table 9: Targets as contained in BPS vs Targets in the 2016/17 estimates

66) The following are the Emerging issues

- (i) Its noted that targets in the 2016 BPS were highly optimistic and majority of them are not attainable. For example, in the 2016 BPS targets 3,800Km of low volume seals roads were to be constructed, however, the 2016/17 estimates targets are for 537 Kms for construction and 593km for rehabilitation.
- (ii) There is inconsistency between the narrative in estimates and the targets in the programmes as provided in the estimates for example in the narrative in page 477 and 379 of the programme based budget, there are indications that a fertilizer plant will be established and commissioning of 600,000 devices to 11,000 public primary schools respectively. However, these activities are missing in the 2016/17 targets for the respective Ministries.

VIII. ESTIMATES FOR THE EQUALIZATION FUND FOR 2016/17

- 67) The Equalization Fund as established under Article 204 of the Constitution provides for annual appropriation of one half percent of all the revenue collected by National Government each year calculated on the basis of most recent audited accounts. Appropriation under this Fund is towards basic but critical services such as water, roads, health facilities and electricity to marginalized areas to the extent necessary to bring the quality of those services to the level generally enjoyed by areas which are relatively better off.
- 68) The proposed allocation for the FY 2016/17 is Kshs.6 billion which together with an amount of Kshs.6.4 billion reflected as balance brought forward brings the total equalization amount available for programmed projects across the 14 counties to Kshs.12.4 billion. Expenses for administrative services and operational activities amount to Kshs.598.82 million.
- 69) However, in view of past four fiscal years, all approved annual allocations for the purpose of the Fund have not been utilized. These allocations cumulatively amount to Kshs.15.8 billion including amount undercurrent FY 2015/16 of Kshs.6 billion. This cumulative approach is based on the constitutional provision that any unexpended money at the end of the financial year remains under the Fund. Comparatively, the advisory Board through the National Treasury provide for amounts totaling Kshs 15.4 billion for similar period (2011/12 to 2015/16) using 'entitlement approach' (one half percent against audited revenues for respective years).
- 70) It is estimated that the entitlement towards the fund amount to Kshs.20.080 including that of 2016/17as compared with Kshs.23.8 billion together with the proposed amount using the approved approach.

- 71) The 2016/17 proposed estimates for the Fund provide for proposed allocations to various projects to be undertaken in 14 counties identified by Commission on Revenue Allocation Marginalization Policy pursuant to Art. 216(4) of the Constitution.
- 72) The amount per county is as shown as below.

No.	Name of the County	Aggregate percent for each county against total amount (11.8 billion)	County Share
1	Garissa	6.64%	783,520,000
2	Isiolo	6.33%	746,940,000
3	Kilifi	6.47%	763,460,000
4	Kwale	6.74%	795,320,000
5	Lamu	6.12%	722,160,000
6	Mandera	8.20%	967,600,000
7	Marsabit	7.51%	886,180,000
8	Narok	6.86%	809,480,000
9	Samburu	7.37%	869,660,000
10	Tana River	7.28%	859,040,000
11	Turkana	8.90%	1,050,200,000
12	Taita Taveta	6.37%	751,660,000
13	Wajir	7.88%	929,840,000
14	West Pokot	7.34%	866,120,000
		100.01%	11,801,180,000

Table 10: Allocations per County

Source: National Treasury

73) The proposed horizontal allocation across the 14 marginalized counties is on the basis that fifty (50) percent (Kshs.5.9 billion) of the total amount be shared on the basis of the Composite Development Index (CDI) by CRA, 42.5 percent (Kshs.4.9 billion) on the basis of population and 7.5 percent (Kshs.8 billion) on the basis of land area. Based on this criterion mentioned above, Turkana County is set to get the highest allocation while Lamu County gets the least. See annex for proposed projects under each county.

74) Emerging Issues

i. There is inordinate delay in the operationalization of the Equalization Fund which was partly attributed to lack of Guidelines on the administration of the fund and implementation. There is need to avert further delays in utilizing approved allocations as envisioned in the Constitution.

- ii. Art. 204 (5) provides for retention of any unexpended allocation into the Fund. Based on approved allocations over the years and the proposed allocation for the FY 2016/17 the cumulative amount total to Kshs. 21.8 billion, more than the Board's Estimate of Kshs. 20.080 by Kshs billion. There is need to clarify the variance and why the National Treasury is using the entitlement approach as contrasted with approved amounts by Parliament.
- *iii.* Art. 201 of the Constitution stipulate openness and accountability including public participation in financial matters. It is not clear whether the proposed projects listed under respective counties have been subjected to public participation. This maybe important and necessary to avoid duplication especially where other MDAs or counties may have planned undertaking a similar project in the identified area.
- iv. The counties of Isiolo and Garissa shall have additional projects identified within the financial year through a supplementary budget of the Fund in order to fully apply their ceilings based on the approved criterion.

IX. ANNEXTURES

Annex 1: Sample of Development Projects and Project Data Profile

No	Name of the project	Source of Funds	Start Date	Expected Date of Completion	Status as per 2015/16 FY	Allocation 2014/15	Allocation 2015/16	Actual Expend iture	Proposed Allocation for 2016/17	Total Cost of the Project
		President and the	State Contraction		Standard Contraction	(Kshs. milli	on)		De se la raise	rioject
1	Galana Kulalu Irrigation development Project (10,000 acres) (Galana Kulalu Irrigation Project)*	GoK and Donor	June, 2013	June, 2018	Ongoing	3,500	9,700	3,000	3,215	250,000
2	Mwea Irrigation Development Project - Thiba Dam and Irrigation Area (Mwea Irrigation Development Project)	GoK and Donor	2013	2018	Ongoing	2,500			3,247	
3	Itare Dam water project	GoK and Donor							10,189	
4	Sugar Reforms Support Project (Support to Sugar Reforms)	Donor	2013	2017	Ongoing	356	67	412	416	1,000
5	Regional Pastoral Livelihood Resilience Project	GoK and Donor	2014	2019	Ongoing	218	1,890	110	2,056	8,500
6	Iower Nzoia Irrigation Project Phase 2	Donor							300	
7	Disease Free Zones (Construction and Refurbishment - Disease Free Zones)	G.O.K	2012	2017	Ongoing	278	900	900	0	17,000
8	Modernization/ Rehabilitation of Kenya Meat Commission Factory (KMC- Enhancement of Livestock Market Infrastructure/ modernization)	G.O.K	2014	2018	Ongoing	700	350	350	550	1,200
9	Cash Transfer to Older Persons	G.O.K	-	-	-	5,580	0	0	5,062	0
10	Cash Transfer to Orphans and Vulnerable Children	GoK and Donor		-		7,442	0	0	8,875	0
11	Support to Orphans and Vulnerable Children outside Households	G.O.K							100	0
12	Refurbishment of 5 Regional Stadia (Feasibility study for the three National Stadia under Jubiliee Manifesto (Mombasa, Eldoret, Nairobi)	GOK	January, 2015	July, 2015	80%	200	0	200	1,000	
13	The Kenya Academy of Sports Phase I and II (The Kenya Academy of Sports Phase I)	GOK	March, 2013	March, 2016	55%	350	0	553	250	860
14	Loiyangalani-Suswa Transmission Line	GoK and Donor	Jul-14	Jun-16	On -going	2,500	2,754	0	11,413	
15	Olkaria I and IV (Kenya Electricity Expansion Programme (KEEP) - Geothermal Generation at Olkaria I and IV)	Donor loans	Dec-11	Oct-18	On - going	0	1,493	0	3,000	0

Unpacking the Budget Estimates, 2016/17

No	Name of the project	Source of Funds	Start Date	Expected Date of Completion	Status as per 2015/16 FY	Allocation 2014/15	Allocation 2015/16	Actual Expend iture	Proposed Allocation for 2016/17	
40						(Kshs. mi	llion)	and an an an ar an ar	A DESCRIPTION OF THE PARTY	Project
16	Connectivity	GoK and Donor	2015	continous	On- going	0	4,530	0	8,890	0
17	Constituencies	GOK							3,000	
18	interventions - Street lighting)	GOK	Jul-15		On-going	953	4,500	0	3,100	0
19	including menangai	GoK and Donor	2009/10	Dec-16	On-going	7,105	2,310	0	1,800	34,556
20	Olkaria V - geothermal	Donor Ioans							8,800	0
21	Rural Electrification - various projects - Electrification of public facilities (electrification of public primary schools through the National Grid and Solar PVs and gensets and other public facities)	GoK and Donor	Dec. 2009	Continous	On- going	11,103	9,431	29,600	7,750	53,410
22	Kenya Petroleum Technical Assistance Project (KEPTAP)	GoK	Jul-14		On- going	251	665		450	4,450
23	Preparatorty activities for the Lokichar - Lamu Crude Oil Pipeline (Lokichar - Lamu Crude Oil Pipeline ProjectProject - way leave acquisition)		Jul-14		On - going	200		0		200
24	Early Monitization of First Oil Project	GoK	Jul-16						150	
25	LPG Distribution and infrastructure	GoK	Jul-16						2,000	
26	Digital Literacy Programme (ICT integration in Primary Education)	GoK	2013/14 FY	2018/19	Capacity building-150 national trainers and 2,555 county ToTs trained.Digital content for std 1 completed.Bu dget approved to train 61,000 teachers (3 per school)		17,700	0	13,408	53,000
27 28	Konza Complex (Konza Techno City - Phase1) Konza - Access road	GOK	2013/14	2019/20	On-going	500	810	1,800	500	64,000
29	NOFBII II (ICT Infrastructure	Coldand	2010/10	004445					148	
	Connectivity: National Optic Fiber Backbone Infrastructure -NOFBI II)	GoK and Donor	2012/13	2014/15	On-going	2,667	2,948	2,500	1,552	6,500

Unpacking the Budget Estimates, 2016/17

No	Name of the project	Source of Funds	Start Date	Expected Date of Completion	Status as per 2015/16 FY	Allocation 2014/15	Allocation 2015/16	Actual Expend iture	Proposed Allocation for 2016/17	Total Cost of the Project
100	and the second	and the state	State and	NY STATE STATE OF		(Kshs. milli	on)			1
30	NOFBII Phase II Expansion	GoK and Donor							1,500	
31	Online Transactional Mining Cadastre Portal	GoK				30	12		60	0
32	Development of Mombasa to Nairobi Standad Gauge Railway (Standard Gauge Railway Project Phase 1)	GOK/CH INA- EXIM Bank	30-08- 2014	Jun-17	on going	19,422	210,914		154,395	327,000
33	Low volume Sealed Roads Phase 1 A(various roads)	Gok							5,230	
34	Low volume seals Roads Batch 1(various roads)	Gok							12,371	
35	Low volume seals Phase 1 Batch 2 (various Roads)	Gok							9,797	
36	Low volume seals Roads Phase 1 Batch 2(various roads)	Gok							1,616	
37	Annuity Low Volume Seal Roads (R10000 Programme (Annuity) development)	G.O.K	1/7/2015	30/6/2016	Ongoing	0	50		9,489	
38	Nairobi - Thika Highway Improvement Project lot 1 & 2	G.O.K							800	
39	Nairobi - Thika Highway Improvement Project lot 3	G.O.K						- 100	800	4.002
40	Kangema – Gacharage	G.O.K	1-Aug-12	3-Jan-15	Ongoing	1,799	1,000	2,498	760	4,293
41	Emali – Oloitoktok	G.O.K	1/7/2007	30/6/2010	Ongoing	958	170	1,779	92	5,140
42	Sotik – Ndanai	G.O.K	7-Sep-11	11-May-14	Ongoing	583	33	1,944	12	1,852
43	KCC (Sotik)-Ndanai-Gorgor (C15) - Phase II	G.O.K	18-Sep- 14	30-Jul-16	Ongoing	380	650	0	2,580	1,060
44	Nuno – Modogashe	Gok / ADB/OP EC/Saud i/Kuwait/ BADEA	6-Aug-14	9-Aug-17	Ongoing					
45	Kibwezi - Mutomo - Kitui Road	GoK							500	4 70 4
46	Kehancha-Migori – Muhuru	G.O.K	15/5/13	18-Feb-16	Ongoing	2,229	1,500	2,958	000	4,734
47		G.O.K							800	0.511
48		G.O.K	5/10/201 3	30/6/2016	Ongoing	507	336	2,012	200	2,514
49		GoK				0	1,400			0
50		GoK	e as provideo		new project	0	0		2,000	0

Annex 2: Priority Areas in the 2016/2017 Budget and the Medium Term

The 2016 Budget Policy Statement set out the broad policy objectives to be achieved in the Fiscal year 2016/2017 and the medium term. The BPS outline the fiscal year and medium term priorities under the five thematic areas:

Pillar	D	etails
Pillar 1 : Sustaining Conducive Business	i.	Macroeconomic stability for sustained growth and development.
Environment for Investment		to pursue prudent fiscal and monetary policies that are
Opportunities		supportive of accelerated inclusive growth and development.
	ii.	Enhancing security for sustained growth and development this is
		done through police welfare/performance improvement through a
		comprehensive medical cover and housing, and investment in
		security infrastructure covering housing, offices, security
		installation and additional leasing of police vehicles and training facilities.
Pillar 2 : Continued spending in	i.	Expanding Road Network- the Construction of 3,800 km of Iow
Infrastructure to Unlock Constraints to	1"	volume seal roads across the country.
Growth: transport, logistics, energy and	ii.	Expansion of major roads in the Urban Centers e.g. Outer-ring
water to encourage growth of competitive		road in Nairobi.
industries	iii.	Construction of East Africa Road Network (Voi-Mwatate-
		Wundanyi),Malindi-Mombasa-Lunga Lunga.
	iv.	Construction of Kisumu-Kakamega Road
	۷.	Dredging of Mombasa Port and construction of Road network
		around and out of the port.
	vi.	Commissioning of new terminal 1E in JKIA.
	Vii.	Generation of an additional 5,000 MW comprising of renewable geothermal, wind and coal.
Pillar 3: Sustaining Sectoral Spending for	i.	Establishment of Disease Free zones in Bachuma, Kurawa and
Employment Creation: in particular		Miritin.
agricultural transformation to ensure food	ii.	Procurement of offshore patrol vessel (OPV) .
security and lower prices and employment	iii.	Establishment of Fertilizer plant.
	iv.	Facilitating tourism promotion and marketing to increase
		international arrival and tourism revenue.
	۷.	Development of sport facilities and the construction and
		improvement of the 5 regional stadia.
Pillar 4: Sustained Investment in Social	i.	Scaling up universal health coverage initiatives including free
Services for the Welfare of Kenyans: quality and accessible health care services		maternity services, subsidies for the poor and vulnerable groups;
as well as relevant education and		increased funding of the health sector by Government and
strengthening the social safety net	ii.	partners.
galering the coold bully net		Equipping public hospitals with specialized medical equipment and equipment modernization in 94 hospitals.
	iii.	Reducing morbidity and mortality from malaria, HIV/AIDs,
		interesting and mortality norm malaria, mit/AlDS,

Unpacking the Budget Estimates, 2016/17

Pillar	Details
	tuberculosis non-communicable diseases.
	iv. Recruitment of more health workers and strengthening health
	research for improved quality of health.
	 v. Improving and expanding schools and training institutions infrastructure through construction/rehabilitation of class rooms, provision of electricity and integration of ICT in curriculum delivery at all levels of education, vi. Construction of low cost boarding facilities in ASALs,
	construction of special needs education infrastructures) throughout the country over the medium term;
	 vii. Increasing provision of student loans, bursaries and scholarships to fully finance the universal free primary education, free day secondary education and tertiary education.
	viii. Increase the number of beneficiaries in Cash transfer programmes from 717,000 in FY 2015/16 to 1, 047,000 in FY 2015/17.
	 ix. Decentralization of Single registry for the National Safety Net Programme to 15 additional Counties.
Pillar 5: Enhancing Service Delivery through Devolution.	 i. The enactment of the Public Audit and Public Procurement and Asset Disposal Acts as well as the gazettement of the Public Finance Management Regulations to strengthen County financial management. ii. The strengthening accountability and fiscal discipline by the National Government in the use of devolved resources for better
	 service delivery. iii. The National Treasury through the Intergovernmental Budget and Economic Council (IBEC) will initiate the development of a national framework legislation to support the enhancement of county own-source revenue. In addition, a comprehensive review and harmonization of all existing legislation relating to county taxes, fees, user charges and business licenses will be undertaken.

Annex 3: Critical Areas Funded in the Estimate That Were Not Funded in the 2016 BPS

Allocation to the Critical Areas in the 2016/2017 Budget

Ministy	Programme	Current	Capita	Total	Details of Additional request	Additional Allocations in the budget	Comments
Ministry of	Total	54,270	-	54,270		Suuger	
Defence	P.1 Defence	54,270	-	54,270	54.27 billion for Modernization programme	1.7 billion for Multi- Agency Security Operation	Not funded
Ministry of	Total	12,000	-	12,000			
Foreign Affairs and International Trade	P.2 Foreign Relation and Diplomacy	12,000	-	12,000	12 billion for additional personnel and facilities for foreign missions abroad	5.7 billion for Adjustment for O and M expenses and 2 billion for the purchase of chancery in New York	Partly funded
State Department	Total	-	500	500			
for Education	P.2 Secondary Education	-	500	500	500 million for decongestion and refurbishment of National Schools (This is Phase 1 covering 25 schools)		Not funded
State Department	Total	-	3,000	3,000			
of Science and Technology	P.5 Technical Vocational Education and Training	-	3,000	3,000	3 billion for equipping of 60 Technical Training Institute which are near completion	1.6 billion For construction of TTIs (confirmed donor commitment) and 2.6 billion for National Research fund.	Partly funded
081 Ministry	Total	30		1,030			
of Health	P.1 Preventive & Promotive Health Services	30		30	30 million for operationalization of Tobacco Control Board	150 million for Salary expanses	Not funded
	National Referral and Specialized Services	-	500 5	00	500 million for: expansion of Government Chemist (100 million); Phase 1 construction of National Quality Control Laboratories (100 million); Procurement of Vaccines (300	545 million for F donor funded projects in the health sector	Funded

Unpacking the Budget Estimates, 2016/17

Ministy	Programme	Current	Capital	Total		Additional Allocations in the budget	Comments
					million)		
	P.3 Health Re-	-	500	500	500 million for		Not funded
	search and				expansion of		
	Development				KMTC campuses		
State Department	Total	-	16,400	16,400		44.0 b 100 c	Fundad
for Infrastructure	P.2 Road Transport	-	16,400	16,400	16.4 billion for: pending bills (KeNHA; KeRRA; KURA)	44.8 billion For low seal roads and donor commitment.	Funded
State	Total	200	10,000	10,200			
Department for Transport	P.4 Marine Transport	-	10,000	10,000	10 billion for first three berths at Port of Lamu (LAPPSET)	10 billion for LAPPSET project	Funded
	P.7 Road Safety	200	-	200	NTSA for implementation of road safety action plan (200 million)		Not funded
State Department		4,000	4,970	8,970		700 111 1	No. C. L. L
for Environment and Natural Re- sources	P.2 Environment and Natural Resources Management and Protection	4,000	-	4,000	4 billion for compensation of victims of human- wildlife conflict	730 million for green schools programme, water towers agency and net fund.	Not funded
	P.5 Integrated Regional Development	-	4,970	4,970	4.97 billion for: KVDA to cater for expenditure shortfalls (300 million); TARDA for pending bills in Kieni Irrigation Project (200 million); ENSDA for bamboo sector development (1 billion); ENSDA for leather factory project (170 million); and RDAs pending bills (3.3 billion)		Not Funded
Ministry for Water	Total	-	8,750	8,750			
and Regional Authorities	P.4 Water Resources Management	-	8,150	8,150	8.15 billion for: GoK conterpart funding of projects (5 billion); Compensation and resettlement of people occupying dam sites areas in Mwache and Lower Nzoia (3 billion); water storage and supplies emergency	commitment	Funded

Ministy	Programme	Current	Capita	al Total	request	Additional Allocations in the budget	Comments
					interventions (150		
	P.3 Irrigation and		000	000	million)		
	Land Reclamation	ſ	600	600	600 million for		Not funded
					small-scale		
Ministry of Sports	Total	1,420		1 400	irrigation		
Culture and Arts	P.1 Sports	1,300	-	1,420	10100		
Culture and Arts		1,000		1,300	1.3 billion for: Setting up of Anti-Doping Agency of Kenya (500 million); Logis- tical support for athletes and officials in the 2016 Summer	1.7 billion For cash award.Anti- Doping and international competition.	Funded
					Olympics in Brazil		1
	P.2 Culture	120	-	120	(800 million) 120 million for personnel emoluments in the New State Department for Cul- ture and Arts		Not funded
Ministry of	Total	924		924	Cul- ture and Arts		
Labour Social Security and Services	P.2 Manpower Development, Employment and Productivity Management	734 .		734	734 million for establishment of National Employment Authority	490 million for NEA.labour consular offices in Saudi arabia and Qatar.	Funded.
	Development and Children Services	190 -		190	190 million Productivity, Improvement, Measurements and Promotion		Not funded
tate Department	Total -	7	00 7	'00			
or Livestock	P.6 Livestock Resources Management and Development			'00	500 million for KMC Mordenization; 100 million for KEVEVAPI; 100 million for Disease Free Zone	6.5 billion confirmed donor commitment	Funded
ate	Total 5	-		00			
epartment for sheries	P.5 Fisheries 5 Development and Management	0 51	0 1			77 million for salary expanses and KEMFRI and MV Mtafiti.	Not funded

Unpacking the Budget Estimates, 2016/17

κ,

٠

Ministy	Programme	Current	Capital	Total	request	Additional Allocations in the budget	Comments
Ministry of	Total	786	2,000	2,786			
Mining	P.2 Resources Surveys and Remote Sensing	-	2,000	2,000	2 billion for National Airborne Geophysical Survey	2.7 billion for Geo-physical survey	funded
	P.3 Mineral Resources Management	786	-	786	786 for various expenditure shortfalls		Not funded
The Judiciary		500	500	1,000			
· · ·	P.1 Dispensation of Justice	500	500	1,000	500 million for recurrent expenditure; 500 million for development expenditure		Funded
National	Total	5,400	-	5,400		x	
Intelligence Service	P.1 National Security Intelligence	5,400	-	5,400	5.4 billion for modernization programme	1.5 billion for security operation	Partly funded
Parliamentary	Total	-	1,000	1,000			
Service Commission	P.3 General Administration, Planning and Support Services	-	1,000	1,000	1 billion for purchase of land for CPST		Funded
Teachers Service	and the second se	3,150	-	3,150			
Commission	P.1 Teacher Resource Management	3,150	-	3,150	1.35 billion for recruitment of additional teachers; and 1.8 billion For promotion of teachers in various cadres.	2.8 billion For salary expenses.	Funded
Auditor General	Total	1,270	-	1,270			
	P.1 Audit Services		-	1,270	1.27 billion for: Personnel Emoluments (449.6 million); domestic travel (82 million); purchase of motor vehicle (100 million) ICT (184.02 million) rentals of assets (74.42 million); outsourcing of audits (180 million); car loans (200 million)	;	Partly funded

2 5.